

ARKANSAS

Economic Security Report Higher Education Planning Guide

Published: October 2021

(Based on 2019 wages)

Arkansas Economic Security Report Higher Education Planning Guide

Students and Families,

The Arkansas Economic Security Report Higher Education Planning Guide fulfills the mandate under A.C.A. § 6-60-105 to provide students and families with employment and income information for recent graduates from Arkansas' higher education institutions.

Regardless of where you are in your college and career planning process, the real-world data summarized in this guide will help you make informed decisions when choosing which college to attend and field-of-study to pursue.

For example, you can answer questions like:

- What percentage of graduates in a particular field-of-study are employed?
- What is their average annual income?
- Which institutions offer programs in a particular field-of-study?
- What are the average outcomes for students who graduate from specific college?

We hope that the Higher Education Planning Guide is a useful tool as you decide which path you want to follow.









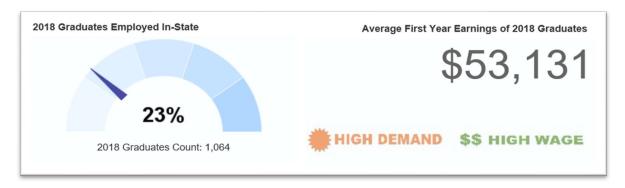
How to Use the Higher Education Planning Guide

The Higher Education Planning Guide summarizes employment and earnings outcomes for graduates from 96 programs across 37 colleges. This guide is based on employment and wage data from 2019. The guide is organized around fields-of-study. Use the table of contents to locate the programs you want to learn more about.

If you do not yet know what you want to study in college, there are some great resources out there. For instance, the website "My Next Move" (https://www.mynextmove.org/) allows you to search for particular jobs, or just answer some survey questions about the kinds of things you like to do—and the site will then tell you all the best jobs that you might be interested in. Appendix C lists the crosswalk between occupations and programs of study with the relevant link to My Next Move.

When you look up a particular program in the guide, you will find one or two pages of information broken up into three sections. To illustrate, consider Computer and Information Sciences on page 21.

The first section summarizes graduates' first year outcomes. It includes a dial chart that shows that 23 percent of the 2018 graduates in Computer and Information Sciences were employed in Arkansas in 2019, and on average, they earned \$53,131 in their first year after graduating. The first section also includes badges indicating that Computer and Information Sciences is a High Demand and High Wage program of study.

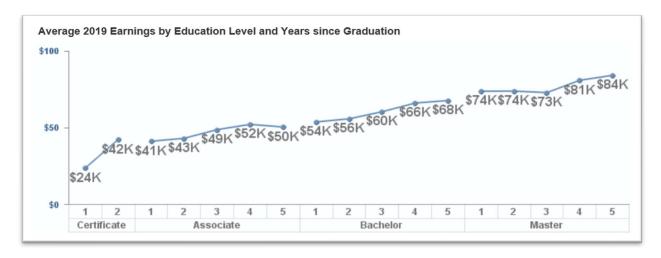


The second section shows how annual earnings change as graduates gain more work experience. It includes a multi-panel chart that provides average earnings for workers between one and five years after graduating with various types of degrees (e.g., certificate, bachelor's, master's, etc.). For Computer

¹ 2020 was an unusual year in many ways, and the employment and wage data from that year are unlikely to reflect the long-term value of college credentials. For that reason, we use 2019 data for the employment and earnings statistics in this report.

² To protect privacy, any program of study and/or institution with fewer than 11 graduates in 2018 does not appear in this guide.

and Information Sciences, we can see that, on average, workers with a bachelor's earned roughly \$54,000 in their first year, but that figure grows to \$68,000 in their fifth year.



The final section provides comparative information about the specific higher education institutions that offer the selected program of study. Going back to our example, we can see that 76 percent of Arkansas Tech's 2018 graduates with bachelor's degree in Computer and Information Sciences were employed in their first year earning \$51,837. Similarly, University of Arkansas – Fort Smith's graduates were 74 percent employed earning \$53,605.

| Education Level | College or University | 2018 Graduates | Employed In-State | Average 2019 Earnings |
|-----------------|---------------------------------------|-------------------|----------------------|-----------------------------|
| Bachelor | Arkansas Tech University | 21 | 76% | \$51,837 |
| Bachelor | University of Arkansas at Little Rock | 28 | 46% | \$43,589 |
| Bachelor | University of Arkansas Fayetteville | 51 | 51% | \$63,133 |
| Bachelor | University of Arkansas - Fort Smith | 34 | 74% | \$53,605 |
| Bachelor | University of Central Arkansas | 73 | 68% | \$49,968 |
| Master | Arkansas Tech University | 31 | 45% | \$89,371 |

While the information summarized in in this guide has clear value, the data have a significant limitation to keep in mind when using this report. The employment and earnings data do not capture federal employees, members of the military, many self-employed people, and anyone employed outside of Arkansas.³

If a student from Dallas, Texas attends the University of Arkansas and then returns to Dallas after graduation, we do not currently have data on whether that person is employed or what their earnings are. They appear in the graduate count, but do not contribute to the employment or earnings figures. Thus, the employment rate is likely somewhat understated and average earnings may be higher or lower depending on the earnings of those people we do not observe in the data.

³ In the future, we hope to work with other states to get employment and earnings data from outside Arkansas.

Table of Contents

| AGRICULTURE | 1 |
|-------------------------------------------------------------------------------------|----|
| Agricultural Business and Management.(01.01) | 1 |
| Animal Sciences.(01.09) | 2 |
| Plant Sciences.(01.11) | 3 |
| BIOLOGICAL & BIOMEDICAL SCIENCES | 4 |
| Biology, General.(26.01) | |
| BUSINESS, MANAGEMENT & MARKETING | |
| Accounting and Related Services.(52.03) | |
| Business Administration, Management and Operations.(52.02) | 6 |
| Business/Commerce, General.(52.01) | |
| Business/Managerial Economics.(52.06) | |
| Business Operations Support and Assistant Services.(52.04) | |
| Finance and Financial Management Services.(52.08) | |
| Human Resources Management and Services.(52.10) | |
| International Business.(52.11) | |
| Management Information Systems and Services.(52.12) | |
| Management Sciences and Quantitative Methods.(52.13) | |
| Marketing.(52.14) | |
| COMMUNICATION & JOURNALISM | |
| Communication and Media Studies.(09.01) | |
| Journalism.(09.04) | |
| Public Relations, Advertising, and Applied Communication.(09.09) | |
| Radio, Television, and Digital Communication.(09.07) | |
| COMPUTER & INFORMATION SCIENCES | |
| Computer and Information Sciences, General.(11.01) | |
| Data Processing.(11.03) | |
| Information Science/Studies.(11.04) | |
| CONSTRUCTION TRADES | |
| Electrical and Power Transmission Installers.(46.03) | |
| EDUCATION | |
| Curriculum and Instruction.(13.03) | |
| Educational Administration and Supervision.(13.04) | |
| Educational/Instructional Media Design.(13.05) | |
| Education, General.(13.01) | |
| Special Education and Teaching.(13.10) | |
| Student Counseling and Personnel Services.(13.11) | |
| Teacher Education and Professional Development, Specific Levels and Methods.(13.12) | |
| Teacher Education and Professional Development, Specific Subject Areas.(13.13) | |
| Teaching English or French as a Second or Foreign Language.(13.14) | |
| ENGINEERING | |
| Chemical Engineering.(14.07) | |
| Civil Engineering.(14.08) | |
| Computer Engineering (14 09) | 37 |

| Electrical, Electronics and Communications Engineering.(14.10) | 38 |
|---------------------------------------------------------------------------------------------|----|
| Engineering, General.(14.01) | 39 |
| Industrial Engineering.(14.35) | 40 |
| Mechanical Engineering.(14.19) | 41 |
| Systems Engineering.(14.27) | 42 |
| ENGINEERING TECHNOLOGY | 43 |
| Construction Engineering Technologies.(15.10) | 43 |
| Electromechanical Instrumentation and Maintenance Technologies/Technicians.(15.04) | 44 |
| Engineering-Related Fields.(15.15) | 45 |
| Engineering Technologies/Technicians, Other.(15.99) | 46 |
| Industrial Production Technologies/Technicians.(15.06) | 47 |
| Mechanical Engineering Related Technologies/Technicians.(15.08) | 48 |
| ENGLISH LANGUAGE & LITERATURE | |
| English Language and Literature, General.(23.01) | 49 |
| FAMILY & CONSUMER SCIENCES | 50 |
| Apparel and Textiles.(19.09) | 50 |
| Family and Consumer Sciences/Human Sciences, General.(19.01) | 51 |
| Foods, Nutrition, and Related Services.(19.05) | 52 |
| Human Development, Family Studies, and Related Services.(19.07) | 53 |
| HEALTH PROFESSIONS | 54 |
| Allied Health and Medical Assisting Services.(51.08) | 54 |
| Allied Health Diagnostic, Intervention, and Treatment Professions.(51.09) | |
| Clinical/Medical Laboratory Science/Research and Allied Professions.(51.10) | |
| Communication Disorders Sciences and Services.(51.02) | 58 |
| Dental Support Services and Allied Professions.(51.06) | |
| Health and Medical Administrative Services.(51.07) | 60 |
| Health Professions and Related Clinical Sciences, Other.(51.99) | 61 |
| Health Services/Allied Health/Health Sciences, General.(51.00) | 62 |
| Medicine.(51.12) | 63 |
| Mental and Social Health Services and Allied Professions.(51.15) | 64 |
| Pharmacy, Pharmaceutical Sciences, and Administration.(51.20) | |
| Practical Nursing, Vocational Nursing and Nursing Assistants.(51.39) | 66 |
| Public Health.(51.22) | 67 |
| Registered Nursing, Nursing Administration, Nursing Research and Clinical Nursing. (51.38). | 68 |
| Rehabilitation and Therapeutic Professions.(51.23) | 70 |
| LAW ENFORCEMENT & PROTECTIVE SERV. | 71 |
| Criminal Justice and Corrections.(43.01) | 71 |
| Fire Protection.(43.02) | 72 |
| Homeland Security.(43.03) | 73 |
| LEGAL PROFESSIONS & STUDIES | 74 |
| Law.(22.01) | 74 |
| LIBERAL ARTS & SCI., GEN. STUDIES | |
| Liberal Arts and Sciences, General Studies and Humanities.(24.01) | |
| LIBRARY SCIENCE | 77 |

| Library Science, Other.(25.99) | 77 |
|----------------------------------------------------------------------|-----|
| MATHEMATICS & STATISTICS | 78 |
| Mathematics.(27.01) | 78 |
| MECHANIC & REPAIR TECHNOLOGIES | 79 |
| Heavy/Industrial Equipment Maintenance Technologies.(47.03) | 79 |
| HVAC(47.02) | 80 |
| Mechanic and Repair Technologies/Technicians, Other.(47.99) | 81 |
| Mechanics and Repairers, General.(47.00) | 82 |
| Vehicle Maintenance and Repair Technologies.(47.06) | 83 |
| MULTI/INTERDISCIPLINARY STUDIES | 84 |
| Multi-/Interdisciplinary Studies, General.(30.00) | 84 |
| Multi/Interdisciplinary Studies, Other.(30.99) | 85 |
| NATURAL RESOURCES & CONSERVATION | |
| Wildlife and Wildlands Science and Management.(03.06) | 86 |
| PARKS, RECREATION, LEISURE & FITNESS | |
| Health and Physical Education/Fitness.(31.05) | 87 |
| Parks, Recreation and Leisure Studies.(31.01) | 88 |
| PHYSICAL SCIENCES | 89 |
| Chemistry.(40.05) | 89 |
| PRECISION PRODUCTION | |
| Precision Metal Working.(48.05) | 90 |
| PSYCHOLOGY | 91 |
| Psychology, General.(42.01) | 91 |
| PUBLIC ADMIN. & SOCIAL SERVICE | 92 |
| Public Administration.(44.04) | 92 |
| Public Administration and Social Service Professions, Other. (44.99) | |
| Social Work.(44.07) | |
| SOCIAL SCIENCES | |
| Anthropology.(45.02) | 95 |
| Criminology.(45.04) | |
| Political Science and Government.(45.10) | |
| Sociology.(45.11) | |
| TRANSPORTATION & MATERIALS MOVING | |
| Ground Transportation.(49.02) | |
| VISUAL & PERFORMING ARTS | |
| Film/Video and Photographic Arts.(50.06) | |
| Fine and Studio Arts.(50.07) | |
| Appendix A - High Level Summary | |
| Appendix B - Methodology and Definitions | |
| Appendix C - Occupation to Program of Study Crosswalk | |
| Appendix D - All Programs of Study | |
| Appendix E - All Higher Education Institutions | E-1 |

AGRICULTURE

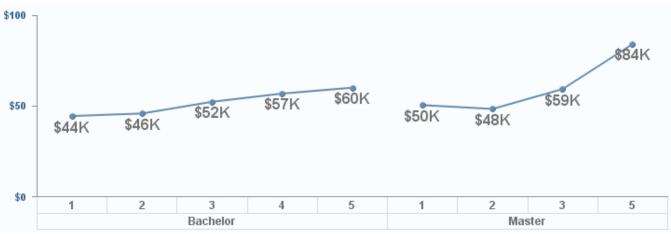
Agricultural Business and Management. (01.01)

2018 Graduates Employed In-State 53%

2018 Graduates Count: 220

Average First Year Earnings of 2018 Graduates

\$44,505

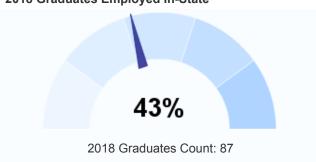


| Arkansas Colleg | es and Universities Offering this Program | 2018 | Employed | Average 2019 |
|-----------------|-------------------------------------------|-----------|----------|-----------------|
| Education Level | College or University | Graduates | In-State | Earnings |
| Bachelor | Arkansas State University Jonesboro | 42 | 60% | \$43,262 |
| Bachelor | Arkansas Tech University | 35 | 69% | \$47,107 |
| Bachelor | University of Arkansas Fayetteville | 69 | 55% | \$44,833 |

AGRICULTURE

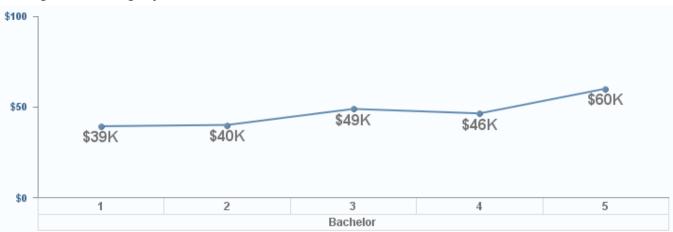
Animal Sciences. (01.09)

2018 Graduates Employed In-State



Average First Year Earnings of 2018 Graduates

\$42,840

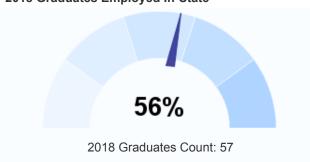


| Arkansas Colleg | es and Universities Offering this Program | 2018 | Employed | Average 2019 |
|-----------------|-------------------------------------------|-----------|----------|-----------------|
| Education Level | College or University | Graduates | In-State | Earnings |
| Bachelor | University of Arkansas Fayetteville | 61 | 38% | \$40,701 |

AGRICULTURE

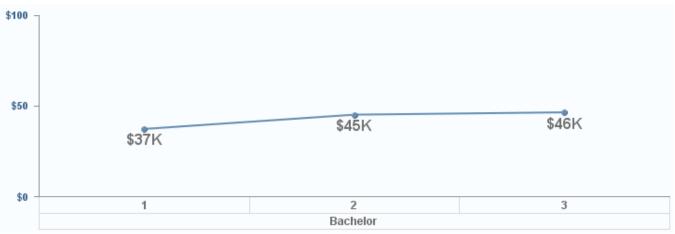
Plant Sciences. (01.11)

2018 Graduates Employed In-State



Average First Year Earnings of 2018 Graduates

\$40,507



| Arkansas Colleg | es and Universities Offering this Program | | | Average |
|-----------------|-------------------------------------------|-----------|----------|----------|
| | | 2018 | Employed | 2019 |
| Education Level | College or University | Graduates | In-State | Earnings |
| Bachelor | Arkansas State University Jonesboro | 28 | 64% | \$37,722 |

BIOLOGICAL & BIOMEDICAL SCIENCES

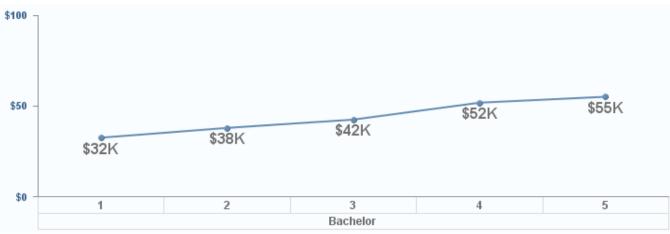
Biology, General. (26.01)

2018 Graduates Employed In-State



Average First Year Earnings of 2018 Graduates

\$32,708



| Arkansas Colleg | es and Universities Offering this Program | | | Average |
|-----------------|-------------------------------------------|-------------------|----------------------|------------------|
| Education Level | College or University | 2018 Graduates | Employed In-State | 2019 Earnings |
| Bachelor | Arkansas State University Jonesboro | 53 | 26% | \$32,491 |
| Bachelor | Arkansas Tech University | 21 | 62% | \$30,774 |
| Bachelor | University of Arkansas at Little Rock | 50 | 42% | \$34,198 |
| Bachelor | University of Arkansas Fayetteville | 136 | 18% | \$37,516 |
| Bachelor | University of Arkansas - Fort Smith | 42 | 43% | \$30,964 |
| Bachelor | University of Central Arkansas | 54 | 41% | \$32,924 |

Accounting and Related Services. (52.03)

52% 2018 Graduates Employed In-State

Average First Year Earnings of 2018 Graduates

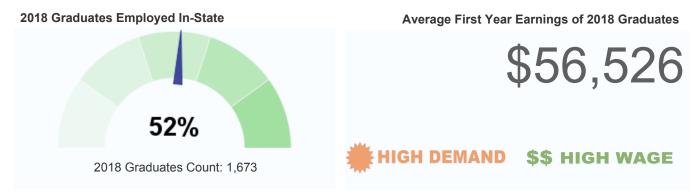
\$47,828

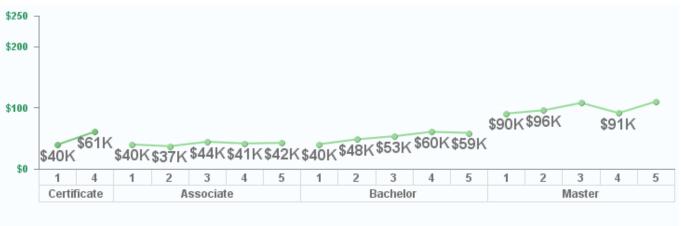




| Arkansas Colleg | es and Universities Offering this Program | | | Average |
|-----------------|-------------------------------------------|-------------------|----------------------|------------------|
| Education Level | College or University | 2018 Graduates | Employed In-State | 2019 Earnings |
| Bachelor | Arkansas State University Jonesboro | 48 | 58% | \$45,742 |
| Bachelor | Arkansas Tech University | 12 | 92% | \$36,928 |
| Bachelor | Harding University | 45 | 31% | \$50,094 |
| Bachelor | University of Arkansas at Little Rock | 52 | 67% | \$49,340 |
| Bachelor | University of Arkansas Fayetteville | 106 | 45% | \$50,540 |
| Bachelor | University of Central Arkansas | 29 | 72% | \$43,900 |
| Master | University of Arkansas Fayetteville | 52 | 44% | \$54,667 |

Business Administration, Management and Operations. (52.02)





| Arkansas Colleg | es and Universities Offering this Program | | | Average |
|-----------------|----------------------------------------------------|-------------------|----------------------|------------------|
| Education Level | College or University | 2018 Graduates | Employed In-State | 2019 Earnings |
| Certificate | University of Arkansas - Fort Smith | 17 | 76% | \$39,585 |
| Associate | Northwest Arkansas Community College | 56 | 55% | \$40,888 |
| Associate | University of Arkansas - Pulaski Technical College | 22 | 55% | \$43,143 |
| Bachelor | Arkansas State University Jonesboro | 103 | 56% | \$39,038 |
| Bachelor | Arkansas Tech University | 74 | 54% | \$35,824 |
| Bachelor | John Brown University | 45 | 82% | \$49,827 |
| Bachelor | Philander Smith College | 34 | 41% | \$30,899 |
| Bachelor | University of Arkansas at Little Rock | 66 | 62% | \$40,390 |
| Bachelor | University of Arkansas at Monticello | 26 | 50% | \$35,949 |
| Bachelor | University of Arkansas at Pine Bluff | 42 | 36% | \$31,714 |
| Bachelor | University of Arkansas Fayetteville | 282 | 35% | \$46,980 |
| Bachelor | University of Arkansas - Fort Smith | 243 | 57% | \$37,597 |
| Bachelor | University of Central Arkansas | 45 | 47% | \$39,439 |
| Master | Arkansas State University Jonesboro | 39 | 28% | \$44,976 |

Business Administration, Management and Operations. (52.02)

| Education Level | College or University | 2018 Graduates | Employed In-State | Average 2019 Earnings |
|-----------------|-----------------------------------------|-------------------|----------------------|-----------------------------|
| Master | Harding University | 45 | 49% | \$87,433 |
| Master | John Brown University | 96 | 70% | \$91,110 |
| Master | Southern Arkansas University - Magnolia | 37 | 54% | \$62,520 |
| Master | University of Arkansas at Little Rock | 58 | 67% | \$89,044 |
| Master | University of Arkansas Fayetteville | 122 | 70% | \$118,723 |
| Master | University of Central Arkansas | 64 | 53% | \$56,228 |

Business/Commerce, General. (52.01)

51%

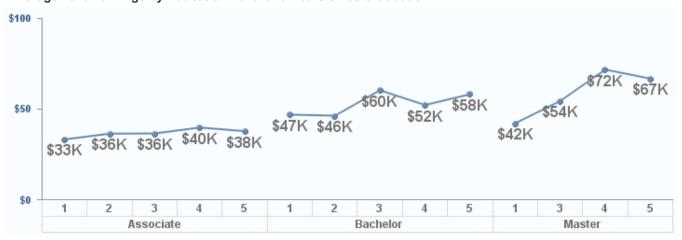
2018 Graduates Count: 472

2018 Graduates Employed In-State

Average First Year Earnings of 2018 Graduates

\$40,048





| Arkansas Colleg | es and Universities Offering this Program | | | Average |
|-----------------|-------------------------------------------|-------------------|----------------------|------------------|
| Education Level | College or University | 2018 Graduates | Employed In-State | 2019 Earnings |
| Associate | Arkansas State University Beebe | 20 | 55% | \$27,887 |
| Associate | Arkansas State University Newport | 17 | 65% | \$29,115 |
| Associate | North Arkansas College | 26 | 62% | \$32,212 |
| Associate | Northwest Arkansas Community College | 19 | 63% | \$34,999 |
| Associate | U A Community College at Morrilton | 29 | 62% | \$34,896 |
| Bachelor | Henderson State University | 60 | 57% | \$34,183 |
| Bachelor | John Brown University | 37 | 57% | \$83,606 |
| Bachelor | Southern Arkansas University - Magnolia | 59 | 46% | \$40,185 |
| Bachelor | University of Central Arkansas | 50 | 48% | \$38,815 |
| Master | Henderson State University | 22 | 64% | \$41,983 |

Business/Managerial Economics. (52.06)

2018 Graduates Employed In-State

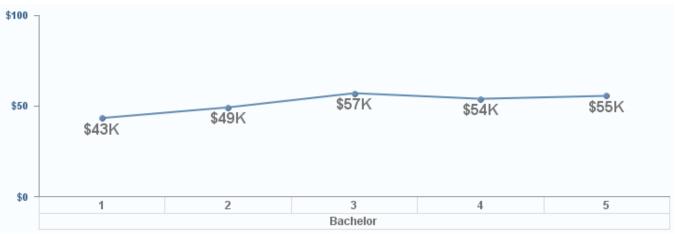


2018 Graduates Count: 50

46%

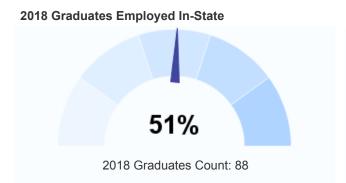
Average First Year Earnings of 2018 Graduates

\$43,240



| Arkansas Colleg | es and Universities Offering this Program | 2018 | Employed | Average 2019 |
|-----------------|-------------------------------------------|-----------|----------|-----------------|
| Education Level | College or University | Graduates | In-State | Earnings |
| Bachelor | Arkansas Tech University | 23 | 65% | \$46,493 |

Business Operations Support and Assistant Services. (52.04)



Average First Year Earnings of 2018 Graduates

\$28,491



| Arkansas Coll | eges and Universities Offering this Program | | | Average |
|-----------------|---------------------------------------------|-----------|----------|----------|
| | | 2018 | Employed | 2019 |
| Education Level | College or University | Graduates | In-State | Earnings |
| Associate | Arkansas Tech University | 21 | 71% | \$31,692 |

Finance and Financial Management Services. (52.08)

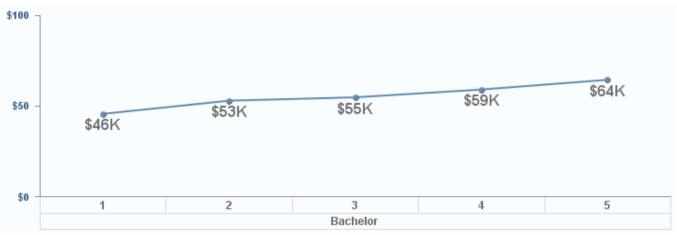
2018 Graduates Employed In-State

Average First Year Earnings of 2018 Graduates



\$45,534





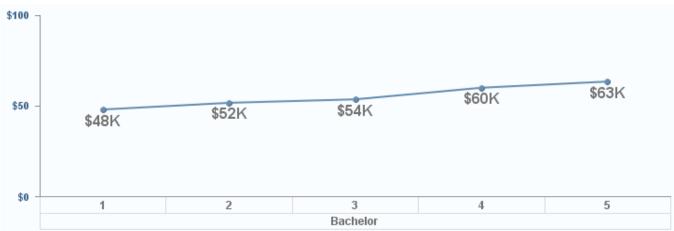
| Arkansas Colleg | es and Universities Offering this Program College or University | 2018 Graduates | Employed In-State | Average 2019 Earnings |
|-----------------|------------------------------------------------------------------|-------------------|----------------------|-----------------------------|
| Bachelor | Arkansas State University Jonesboro | 50 | 52% | \$41,268 |
| Bachelor | University of Arkansas at Little Rock | 31 | 48% | \$46,052 |
| Bachelor | University of Arkansas Fayetteville | 240 | 28% | \$49,455 |
| Bachelor | University of Central Arkansas | 34 | 47% | \$37,005 |

Human Resources Management and Services. (52.10)

2018 Graduates Employed In-State

Average First Year Earnings of 2018 Graduates





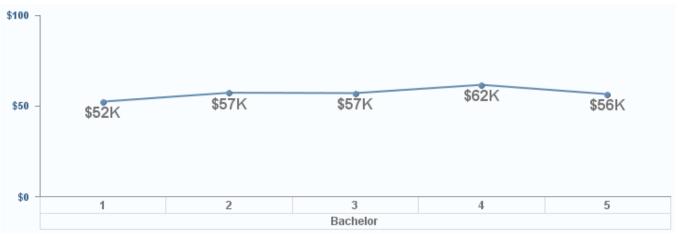
| Arkansas College | es and Universities Offering this Program | | | Average |
|------------------|-------------------------------------------|-----------|----------|----------|
| | | 2018 | Employed | 2019 |
| Education Level | College or University | Graduates | In-State | Earnings |
| Bachelor | University of Arkansas Fayetteville | 20 | 60% | \$48,384 |

International Business. (52.11)

2018 Graduates Employed In-State

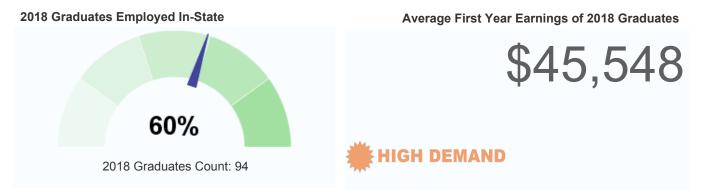
Average First Year Earnings of 2018 Graduates





| Arkansas College | es and Universities Offering this Program | 2040 | Employed | Average |
|------------------|-------------------------------------------|-------------------|----------------------|------------------|
| Education Level | College or University | 2018 Graduates | Employed In-State | 2019 Earnings |
| Bachelor | University of Arkansas Fayetteville | 45 | 24% | \$53,849 |

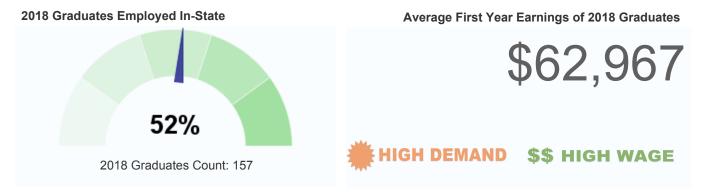
Management Information Systems and Services. (52.12)





| Arkansas College | es and Universities Offering this Program | 2018 | Employed | Average 2019 |
|------------------|-------------------------------------------|-----------|----------|-----------------|
| Education Level | College or University | Graduates | In-State | Earnings |
| Bachelor | University of Arkansas at Monticello | 24 | 63% | \$37,348 |
| Bachelor | University of Central Arkansas | 45 | 60% | \$46,820 |

Management Sciences and Quantitative Methods. (52.13)





| Education Level | es and Universities Offering this Program College or University | 2018 Graduates | Employed In-State | Average 2019 Earnings |
|-----------------|------------------------------------------------------------------|-------------------|----------------------|-----------------------------|
| Bachelor | University of Arkansas Fayetteville | 75 | 47% | \$65,405 |
| Master | University of Arkansas at Little Rock | 20 | 60% | \$62,512 |
| Master | University of Arkansas Fayetteville | 30 | 57% | \$75,820 |

Marketing. (52.14)

2018 Graduates Employed In-State

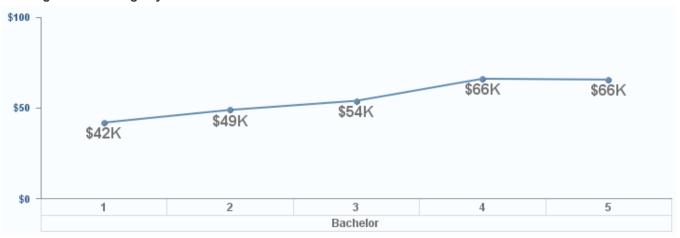
38%

2018 Graduates Count: 415



\$41,854





| Arkansas Colleg | es and Universities Offering this Program | 2018 | Employed | Average 2019 |
|------------------------|-------------------------------------------|-----------|----------|-----------------|
| Education Level | College or University | Graduates | In-State | Earnings |
| Bachelor | Arkansas State University Jonesboro | 41 | 56% | \$40,713 |
| Bachelor | University of Arkansas Fayetteville | 248 | 34% | \$44,112 |
| Bachelor | University of Central Arkansas | 53 | 51% | \$41,315 |

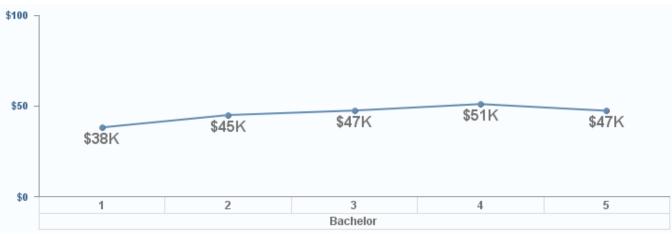
Communication and Media Studies. (09.01)

2018 Graduates Employed In-State



Average First Year Earnings of 2018 Graduates

\$38,439



| Arkansas College | es and Universities Offering this Program | 2018 | Employed | Average 2019 |
|------------------|-------------------------------------------|-----------|----------|-----------------|
| Education Level | College or University | Graduates | In-State | Earnings |
| Bachelor | Arkansas State University Jonesboro | 28 | 39% | \$34,128 |
| Bachelor | University of Arkansas Fayetteville | 138 | 23% | \$40,473 |

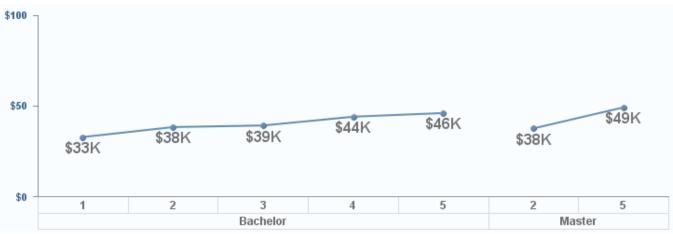
Journalism. (09.04)

2018 Graduates Employed In-State

29% 2018 Graduates Count: 269

Average First Year Earnings of 2018 Graduates

\$33,209



| Arkansas Colleg | es and Universities Offering this Program | 2018 | Employed | Average 2019 |
|-----------------|-------------------------------------------|-----------|----------|-----------------|
| Education Level | College or University | Graduates | In-State | Earnings |
| Bachelor | Arkansas Tech University | 27 | 52% | \$34,921 |
| Bachelor | University of Arkansas at Little Rock | 35 | 37% | \$25,707 |
| Bachelor | University of Arkansas Fayetteville | 133 | 26% | \$34,835 |

Public Relations, Advertising, and Applied Communication. (09.09)

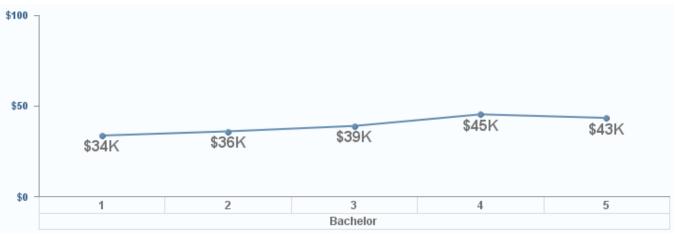
2018 Graduates Employed In-State

Average First Year Earnings of 2018 Graduates



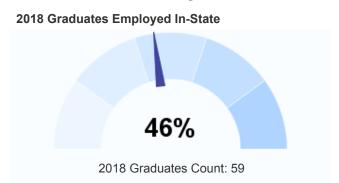
\$33,577





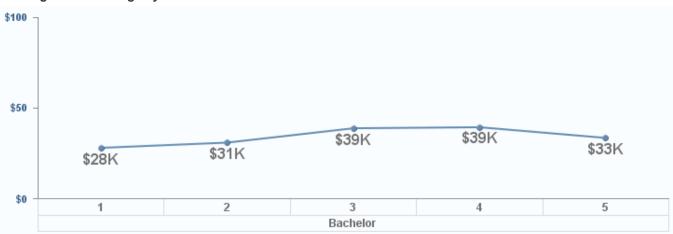
| Arkansas College | es and Universities Offering this Program | 2018 | Employed | Average 2019 |
|------------------|-------------------------------------------|-----------|----------|-----------------|
| Education Level | College or University | Graduates | In-State | Earnings |
| Bachelor | Arkansas State University Jonesboro | 30 | 50% | \$33,242 |
| Bachelor | University of Central Arkansas | 25 | 52% | \$34,794 |

Radio, Television, and Digital Communication. (09.07)



Average First Year Earnings of 2018 Graduates

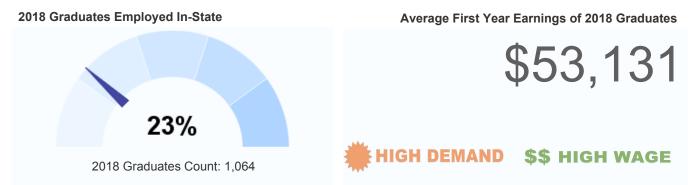
\$30,316

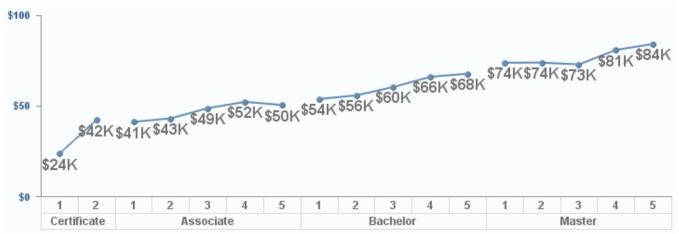


| Arkansas Colleg | es and Universities Offering this Program | | | Average |
|-----------------|-------------------------------------------|-----------|----------|----------|
| | | 2018 | Employed | 2019 |
| Education Level | College or University | Graduates | In-State | Earnings |
| Bachelor | Arkansas State University Jonesboro | 22 | 59% | \$26,052 |

COMPUTER & INFORMATION SCIENCES

Computer and Information Sciences, General. (11.01)





| Arkansas Colleg | es and Universities Offering this Program | | | Average |
|-----------------|-------------------------------------------|-------------------|-------------------|------------------|
| Education Level | College or University | 2018 Graduates | Employed In-State | 2019 Earnings |
| Bachelor | Arkansas Tech University | 21 | 76% | \$51,837 |
| Bachelor | University of Arkansas at Little Rock | 28 | 46% | \$43,589 |
| Bachelor | University of Arkansas Fayetteville | 51 | 51% | \$63,133 |
| Bachelor | University of Arkansas - Fort Smith | 34 | 74% | \$53,605 |
| Bachelor | University of Central Arkansas | 73 | 68% | \$49,968 |
| Master | Arkansas Tech University | 31 | 45% | \$89,371 |

COMPUTER & INFORMATION SCIENCES

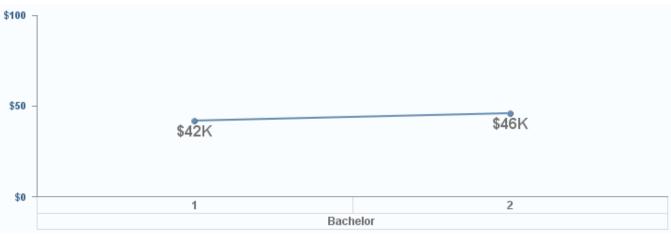
Data Processing. (11.03)

2018 Graduates Employed In-State

Average First Year Earnings of 2018 Graduates



\$41,844



| Arkansas College | es and Universities Offering this Program | | | Average |
|------------------|-------------------------------------------|-----------|----------|----------|
| | | 2018 | Employed | 2019 |
| Education Level | College or University | Graduates | In-State | Earnings |
| Bachelor | Arkansas State University Jonesboro | 18 | 83% | \$41,844 |

COMPUTER & INFORMATION SCIENCES

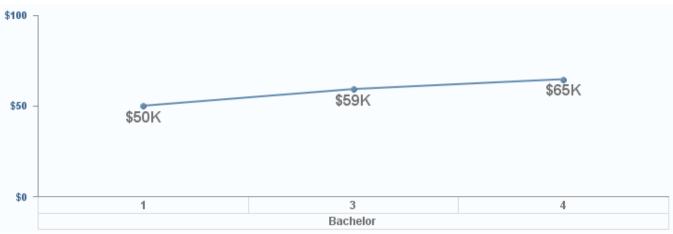
Information Science/Studies. (11.04)

2018 Graduates Employed In-State

67% 2018 Graduates Count: 45

Average First Year Earnings of 2018 Graduates

\$47,262



| Arkansas Colleg | es and Universities Offering this Program | 2040 | Emanlas sa d | Average |
|-----------------|-------------------------------------------|-------------------|----------------------|------------------|
| Education Level | College or University | 2018 Graduates | Employed In-State | 2019 Earnings |
| Bachelor | University of Arkansas at Little Rock | 28 | 75% | \$50,025 |

CONSTRUCTION TRADES

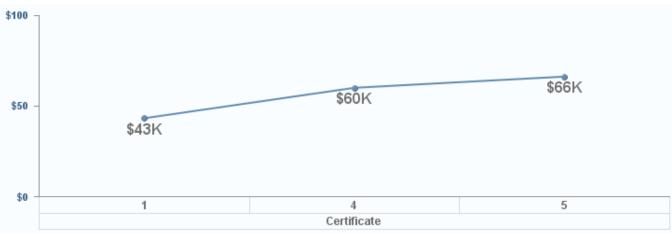
Electrical and Power Transmission Installers. (46.03)

2018 Graduates Employed In-State

Average First Year Earnings of 2018 Graduates



\$43,107



| Arkansas Colleg | es and Universities Offering this Program | | | A |
|-----------------|-------------------------------------------|-------------------|----------------------|-----------------------------|
| Education Level | College or University | 2018 Graduates | Employed In-State | Average 2019 Earnings |
| Certificate | Arkansas State University Newport | 27 | 67% | \$51,324 |
| Certificate | College of the Ouachitas | 24 | 71% | \$34,406 |

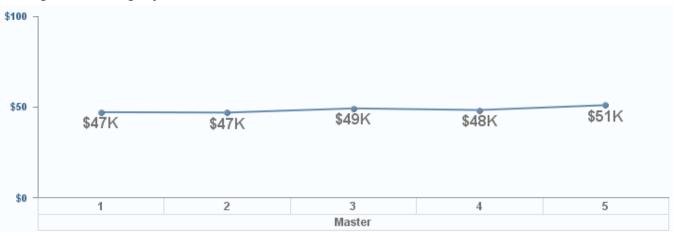
Curriculum and Instruction. (13.03)

2018 Graduates Employed In-State



Average First Year Earnings of 2018 Graduates

\$47,377



| Arkansas Colleg | es and Universities Offering this Program | | | Average |
|-----------------|-------------------------------------------|-------------------|----------------------|------------------|
| Education Level | College or University | 2018 Graduates | Employed In-State | 2019 Earnings |
| Master | Arkansas State University Jonesboro | 233 | 38% | \$46,366 |
| Master | Henderson State University | 12 | 100% | \$49,223 |

Educational Administration and Supervision. (13.04)

42% 2018 Graduates Employed In-State Average First Y 42% 2018 Graduates Count: 1,133

Average First Year Earnings of 2018 Graduates

\$61,274





| Arkansas Colleg | es and Universities Offering this Program | | | Average |
|-----------------|-------------------------------------------|-------------------|----------------------|------------------|
| Education Level | College or University | 2018 Graduates | Employed In-State | 2019 Earnings |
| Bachelor | Arkansas State University Jonesboro | 16 | 81% | \$64,357 |
| Master | Arkansas State University Jonesboro | 869 | 32% | \$58,385 |
| Master | Harding University | 24 | 63% | \$44,733 |
| Master | Henderson State University | 26 | 92% | \$64,157 |
| Master | University of Arkansas Fayetteville | 43 | 63% | \$57,502 |
| Master | University of Central Arkansas | 46 | 96% | \$61,614 |

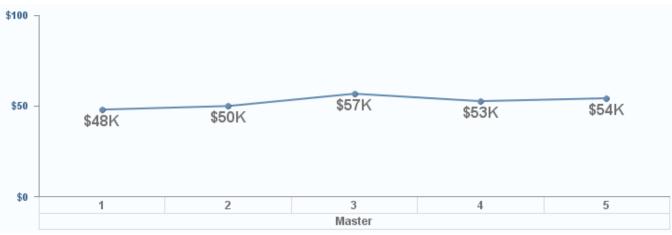
Educational/Instructional Media Design. (13.05)

2018 Graduates Employed In-State

Average First Year Earnings of 2018 Graduates



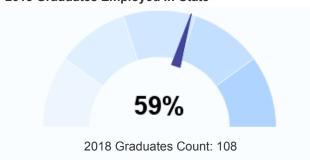
\$47,902



| Arkansas Colleg | es and Universities Offering this Program | | | Average |
|-----------------|-------------------------------------------|-------------------|----------------------|------------------|
| Education Level | College or University | 2018 Graduates | Employed In-State | 2019 Earnings |
| Master | Arkansas Tech University | 12 | 100% | \$46,822 |
| Master | Southern Arkansas University - Magnolia | 16 | 94% | \$46,996 |

Education, General. (13.01)

2018 Graduates Employed In-State



Average First Year Earnings of 2018 Graduates

\$39,299



| Arkansas Colleg | es and Universities Offering this Program | 2018 | Employed | Average 2019 |
|-----------------|-------------------------------------------|-----------|----------|-----------------|
| Education Level | College or University | Graduates | In-State | Earnings |
| Bachelor | University of Arkansas Fayetteville | 34 | 41% | \$34,425 |
| Master | Arkansas Tech University | 18 | 78% | \$39,243 |
| Master | Harding University | 31 | 71% | \$44,510 |

Special Education and Teaching. (13.10)

63%

2018 Graduates Count: 316

2018 Graduates Employed In-State



\$44,804





| Arkansas Colleg Education Level | es and Universities Offering this Program College or University | 2018 Graduates | Employed In-State | Average 2019 Earnings |
|----------------------------------|------------------------------------------------------------------|-------------------|----------------------|-----------------------------|
| Bachelor | Arkansas State University Jonesboro | 15 | 93% | \$47,885 |
| Bachelor | University of Central Arkansas | 17 | 88% | \$38,999 |
| Master | Arkansas State University Jonesboro | 225 | 54% | \$45,572 |
| Master | University of Central Arkansas | 11 | 100% | \$40,966 |

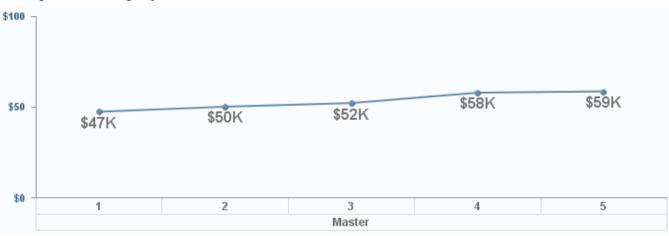
Student Counseling and Personnel Services. (13.11)

2018 Graduates Employed In-State

Average First Year Earnings of 2018 Graduates

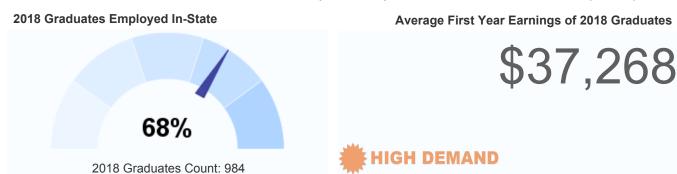


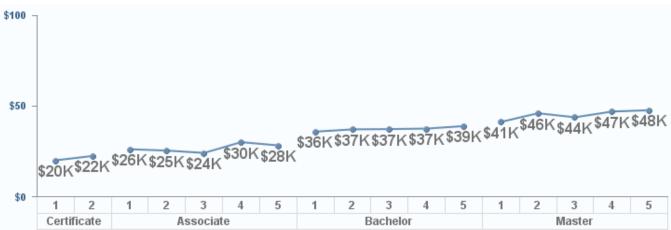
\$47,244



| Arkansas Colleg | es and Universities Offering this Program | 2018 | Employed | Average 2019 |
|-----------------|-------------------------------------------|-----------|----------|-----------------|
| Education Level | College or University | Graduates | In-State | Earnings |
| Master | Arkansas State University Jonesboro | 40 | 63% | \$46,511 |
| Master | Arkansas Tech University | 45 | 67% | \$41,147 |
| Master | Harding University | 72 | 40% | \$66,695 |
| Master | Southern Arkansas University - Magnolia | 23 | 74% | \$41,522 |
| Master | University of Arkansas at Little Rock | 34 | 91% | \$45,618 |
| Master | University of Arkansas Fayetteville | 15 | 73% | \$41,211 |
| Master | University of Central Arkansas | 70 | 73% | \$44,928 |

Teacher Education and Professional Development, Specific Levels and Methods. (13.12)



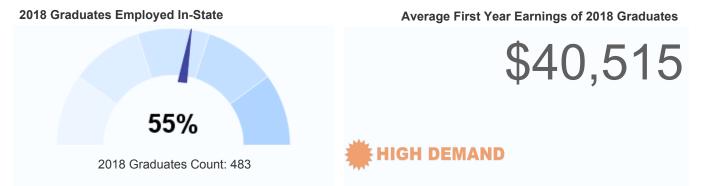


| Arkansas Colleg | es and Universities Offering this Program | | | Average |
|-----------------|-------------------------------------------|-------------------|----------------------|-----------------------------|
| Education Level | College or University | 2018 Graduates | Employed In-State | Average 2019 Earnings |
| Bachelor | Arkansas State University Jonesboro | 88 | 74% | \$35,384 |
| Bachelor | Arkansas Tech University | 33 | 91% | \$34,295 |
| Bachelor | Harding University | 65 | 51% | \$38,853 |
| Bachelor | Henderson State University | 37 | 70% | \$33,630 |
| Bachelor | Southern Arkansas University - Magnolia | 27 | 67% | \$33,377 |
| Bachelor | University of Arkansas at Little Rock | 20 | 90% | \$32,694 |
| Bachelor | University of Arkansas Fayetteville | 30 | 40% | \$41,272 |
| Bachelor | University of Arkansas - Fort Smith | 28 | 61% | \$35,640 |
| Bachelor | University of Central Arkansas | 100 | 71% | \$36,048 |
| Master | Harding University | 57 | 61% | \$42,620 |
| Master | Henderson State University | 16 | 88% | \$40,907 |
| Master | Southern Arkansas University - Magnolia | 30 | 80% | \$43,605 |
| Master | University of Arkansas at Monticello | 85 | 92% | \$39,331 |
| Master | University of Arkansas Fayetteville | 77 | 65% | \$44,827 |

Teacher Education and Professional Development, Specific Levels and Methods. (13.12)

| | | | | Average |
|------------------------|--------------------------------|-----------|----------|----------|
| | | 2018 | Employed | 2019 |
| Education Level | College or University | Graduates | In-State | Earnings |
| Master | University of Central Arkansas | 79 | 82% | \$39,026 |

Teacher Education and Professional Development, Specific Subject Areas. (13.13)



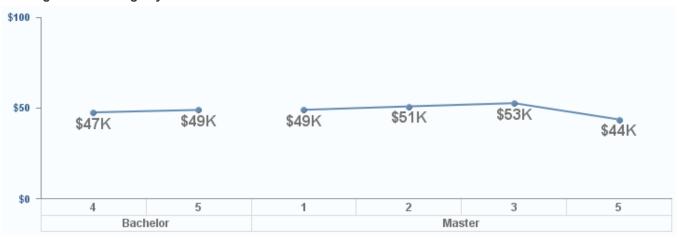


| · | es and Universities Offering this Program | 2018 | Employed | Average 2019 |
|-----------------|-------------------------------------------|-----------|----------|-----------------|
| Education Level | College or University | Graduates | In-State | Earnings |
| Bachelor | Arkansas State University Jonesboro | 50 | 64% | \$37,374 |
| Bachelor | Arkansas Tech University | 82 | 61% | \$37,004 |
| Bachelor | Harding University | 31 | 35% | \$37,451 |
| Bachelor | Henderson State University | 18 | 61% | \$42,644 |
| Bachelor | University of Arkansas - Fort Smith | 26 | 77% | \$33,475 |
| Bachelor | University of Central Arkansas | 22 | 64% | \$41,166 |
| Master | Arkansas State University Jonesboro | 122 | 50% | \$45,474 |
| Master | University of Arkansas Fayetteville | 26 | 42% | \$46,562 |
| Master | University of Central Arkansas | 22 | 73% | \$47,139 |

Teaching English or French as a Second or Foreign Language. (13.14)

2018 Graduates Employed In-State 55% 2018 Graduates Count: 47

Average First Year Earnings of 2018 Graduates



| Arkansas College | es and Universities Offering this Program | | | Average |
|------------------------|-------------------------------------------|-----------|----------|----------|
| | | 2018 | Employed | 2019 |
| Education Level | College or University | Graduates | In-State | Earnings |
| Master | Arkansas Tech University | 41 | 59% | \$48,873 |

Chemical Engineering. (14.07)

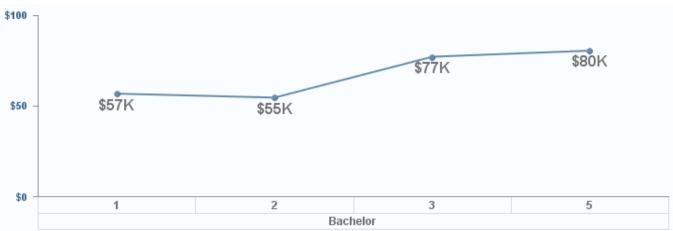
2018 Graduates Employed In-State



Average First Year Earnings of 2018 Graduates

\$56,690

\$\$ HIGH WAGE



| Arkansas Colleg | es and Universities Offering this Program | | | Average |
|-----------------|-------------------------------------------|-----------|----------|----------|
| | | 2018 | Employed | 2019 |
| Education Level | College or University | Graduates | In-State | Earnings |
| Bachelor | University of Arkansas Fayetteville | 89 | 26% | \$56,690 |

Civil Engineering. (14.08)

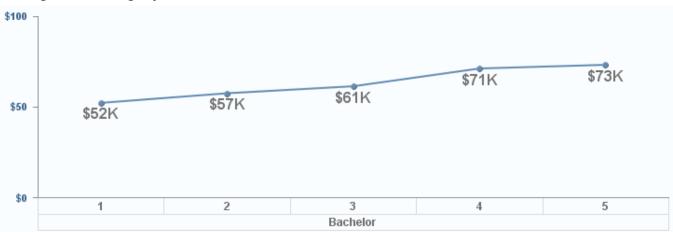
2018 Graduates Employed In-State



Average First Year Earnings of 2018 Graduates

\$57,639

\$\$ HIGH WAGE



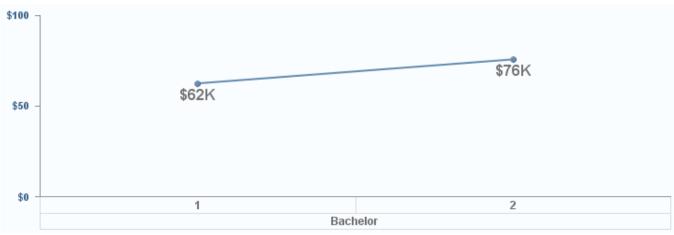
| Arkansas Colleg | es and Universities Offering this Program | | | Average |
|------------------------|-------------------------------------------|-----------|----------|----------|
| | | 2018 | Employed | 2019 |
| Education Level | College or University | Graduates | In-State | Earnings |
| Bachelor | University of Arkansas Fayetteville | 57 | 28% | \$55,993 |

Computer Engineering. (14.09)

2018 Graduates Employed In-State

33% 2018 Graduates Count: 33

Average First Year Earnings of 2018 Graduates



| Arkansas Colleg | es and Universities Offering this Program | 2018 | Employed | Average 2019 |
|------------------------|-------------------------------------------|-----------|----------|-----------------|
| Education Level | College or University | Graduates | In-State | Earnings |
| Bachelor | University of Arkansas Fayetteville | 27 | 41% | \$62,357 |

Electrical, Electronics and Communications Engineering. (14.10)

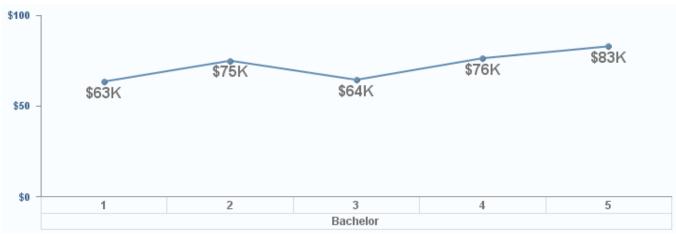
2018 Graduates Employed In-State

Average First Year Earnings of 2018 Graduates



\$63,493

\$\$ HIGH WAGE



| Arkansas Colleg | es and Universities Offering this Program | | | Average |
|------------------------|-------------------------------------------|-----------|----------|----------|
| | | 2018 | Employed | 2019 |
| Education Level | College or University | Graduates | In-State | Earnings |
| Bachelor | University of Arkansas Fayetteville | 46 | 33% | \$58,894 |

Engineering, General. (14.01)

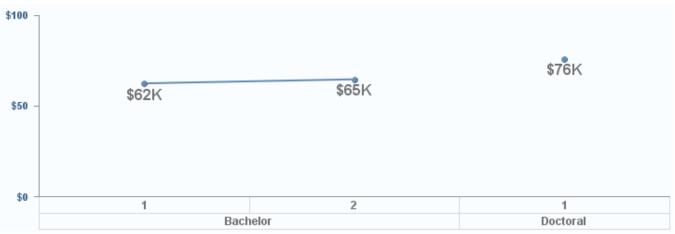
2018 Graduates Employed In-State



Average First Year Earnings of 2018 Graduates

\$64,560

\$\$ HIGH WAGE



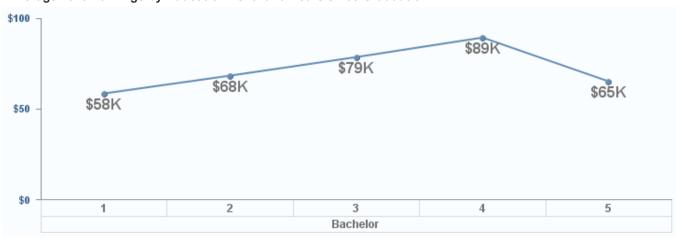
| Arkansas Colleg | es and Universities Offering this Program | | | |
|-----------------|-------------------------------------------|-------------------|----------------------|-----------------------------|
| Education Level | College or University | 2018 Graduates | Employed In-State | Average 2019 Earnings |
| Bachelor | Southern Arkansas University - Magnolia | 13 | 85% | \$61,749 |
| Doctoral | University of Arkansas Fayetteville | 45 | 27% | \$75,908 |

Industrial Engineering. (14.35)

2018 Graduates Employed In-State

36% 2018 Graduates Count: 78

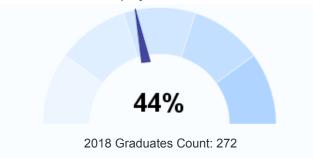
Average First Year Earnings of 2018 Graduates



| Arkansas College | es and Universities Offering this Program | | | Average |
|------------------------|-------------------------------------------|-----------|----------|----------|
| | | 2018 | Employed | 2019 |
| Education Level | College or University | Graduates | In-State | Earnings |
| Bachelor | University of Arkansas Fayetteville | 63 | 40% | \$58,456 |

Mechanical Engineering. (14.19)

2018 Graduates Employed In-State

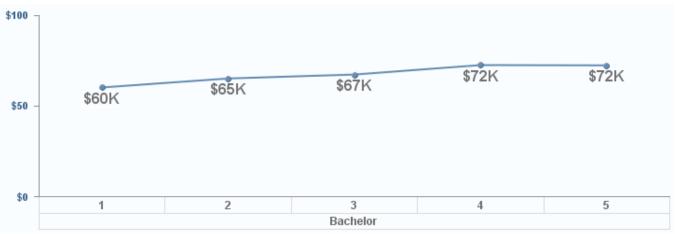


Average First Year Earnings of 2018 Graduates

\$59,872

\$\$ HIGH WAGE

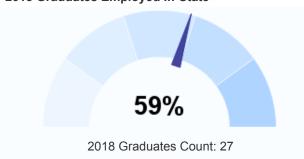
Average 2019 Earnings by Education Level and Years since Graduation



Arkansas Colleges and Universities Offering this Program Average 2018 Employed 2019 **Education Level** College or University Graduates In-State Earnings Bachelor Arkansas State University Jonesboro 26 69% \$58,874 71 Bachelor Arkansas Tech University 58% \$64,819 Bachelor University of Arkansas Fayetteville 152 34% \$57,141

Systems Engineering. (14.27)

2018 Graduates Employed In-State

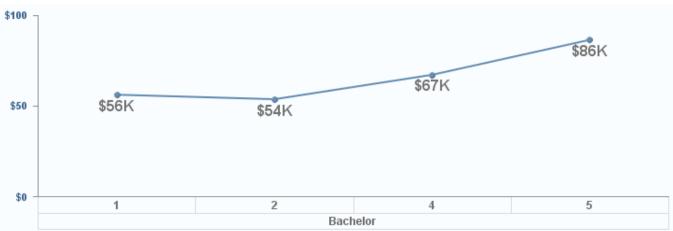


Average First Year Earnings of 2018 Graduates

\$59,275

\$\$ HIGH WAGE

Average 2019 Earnings by Education Level and Years since Graduation



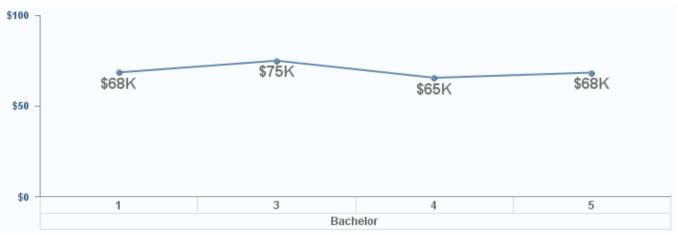
Arkansas Colleges and Universities Offering this Program Average 2018 Employed 2019 Education Level College or University Graduates In-State Earnings Bachelor University of Arkansas at Little Rock 22 68% \$56,105

Construction Engineering Technologies. (15.10)

2018 Graduates Employed In-State

Average First Year Earnings of 2018 Graduates





| Arkansas College | es and Universities Offering this Program | 2040 | Encolor of | Average |
|------------------|-------------------------------------------|-------------------|----------------------|------------------|
| Education Level | College or University | 2018 Graduates | Employed In-State | 2019 Earnings |
| Bachelor | University of Arkansas at Little Rock | 16 | 81% | \$68,403 |

Electromechanical Instrumentation and Maintenance Technologies/Technicians. (15.04)

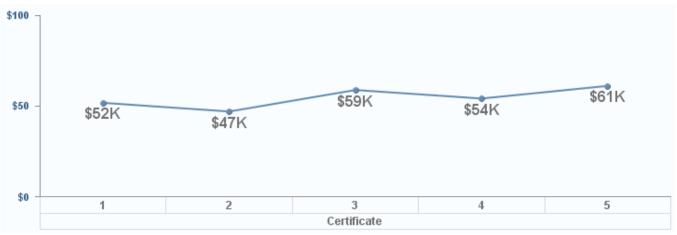


Average First Year Earnings of 2018 Graduates



\$51,805

\$\$ HIGH WAGE



| Arkansas College | es and Universities Offering this Program | 2018 | Employed | Average 2019 |
|------------------|-------------------------------------------|-----------|----------|-----------------|
| Education Level | College or University | Graduates | In-State | Earnings |
| Certificate | University of Arkansas at Monticello | 32 | 69% | \$52,817 |

Engineering-Related Fields. (15.15)

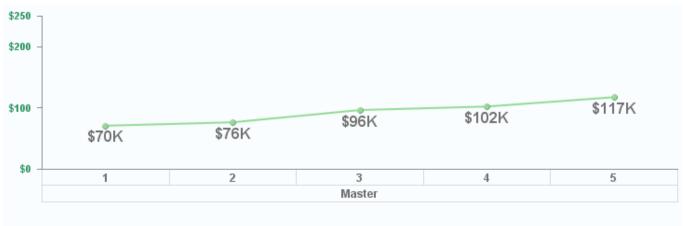
2018 Graduates Employed In-State





\$71,324

\$\$ HIGH WAGE



| Arkansas College | es and Universities Offering this Program | 2018 | Employed | Average 2019 |
|------------------------|-------------------------------------------|-----------|----------|-----------------|
| Education Level | College or University | Graduates | In-State | Earnings |
| Master | University of Arkansas Fayetteville | 184 | 18% | \$70,839 |

Engineering Technologies/Technicians, Other. (15.99)

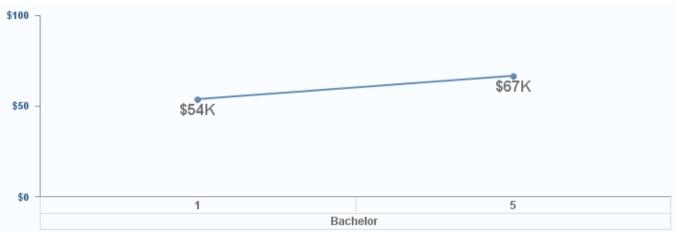
2018 Graduates Employed In-State

Average First Year Earnings of 2018 Graduates



\$53,683

\$\$ HIGH WAGE

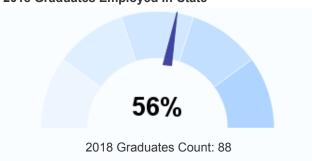


| Arkansas Colleges and Universities Offering this Program | | | | |
|----------------------------------------------------------|-------------------------------------|-----------|----------|----------|
| | | 0040 | | Average |
| | | 2018 | Employed | 2019 |
| Education Level | College or University | Graduates | In-State | Earnings |
| Bachelor | Arkansas State University Jonesboro | 20 | 70% | \$53,683 |

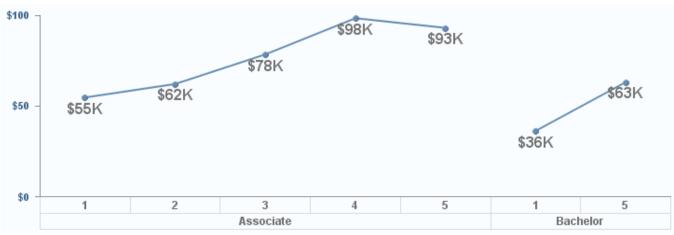
Industrial Production Technologies/Technicians. (15.06)

2018 Graduates Employed In-State

Average First Year Earnings of 2018 Graduates



\$50,419

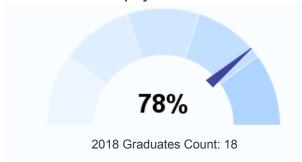


| Arkansas Colleg | es and Universities Offering this Program | 2018 | Employed | Average 2019 |
|-----------------|-------------------------------------------|-----------|----------|-----------------|
| Education Level | College or University | Graduates | In-State | Earnings |
| Associate | Southern Arkansas University - Tech | 19 | 68% | \$48,922 |
| Bachelor | University of Arkansas at Pine Bluff | 22 | 50% | \$36,128 |

Mechanical Engineering Related Technologies/Technicians. (15.08)

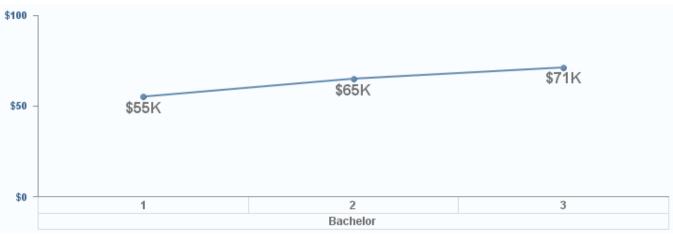
2018 Graduates Employed In-State

Average First Year Earnings of 2018 Graduates



\$54,949

\$\$ HIGH WAGE



| Arkansas College | es and Universities Offering this Program | 2040 | Frankrad | Average |
|------------------|-------------------------------------------|-------------------|----------------------|------------------|
| Education Level | College or University | 2018 Graduates | Employed In-State | 2019 Earnings |
| Bachelor | University of Arkansas at Little Rock | 15 | 80% | \$55,063 |

ENGLISH LANGUAGE & LITERATURE

English Language and Literature, General. (23.01)

2018 Graduates Employed In-State

Average First Year Earnings of 2018 Graduates



\$32,012



| Arkansas Colleg | es and Universities Offering this Program | 2018 | Employed | Average 2019 |
|------------------------|-------------------------------------------|-----------|----------|-----------------|
| Education Level | College or University | Graduates | In-State | Earnings |
| Bachelor | University of Arkansas at Little Rock | 28 | 46% | \$32,644 |
| Bachelor | University of Arkansas Fayetteville | 52 | 33% | \$33,785 |

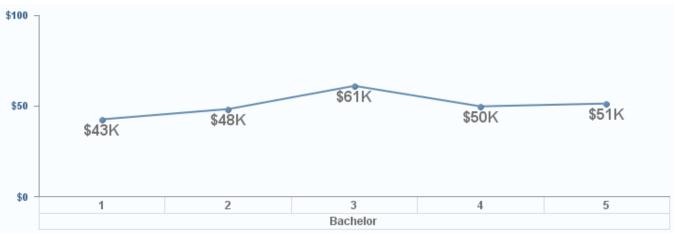
Apparel and Textiles. (19.09)

2018 Graduates Employed In-State



Average First Year Earnings of 2018 Graduates

\$42,514



| Arkansas College | es and Universities Offering this Program | | | Average |
|------------------------|-------------------------------------------|-----------|----------|----------|
| | | 2018 | Employed | 2019 |
| Education Level | College or University | Graduates | In-State | Earnings |
| Bachelor | University of Arkansas Fayetteville | 77 | 35% | \$42,514 |

Family and Consumer Sciences/Human Sciences, General. (19.01)

50% 2018 Graduates Employed In-State

Average First Year Earnings of 2018 Graduates

\$35,453



| Arkansas Colleg | es and Universities Offering this Program | 2018 | Employed | Average 2019 |
|------------------------|-------------------------------------------|-----------|----------|-----------------|
| Education Level | College or University | Graduates | In-State | Earnings |
| Bachelor | University of Arkansas at Pine Bluff | 29 | 45% | \$31,338 |
| Bachelor | University of Central Arkansas | 35 | 51% | \$30,717 |
| Master | University of Central Arkansas | 26 | 58% | \$42,352 |

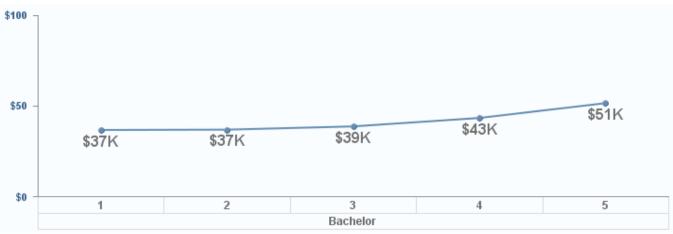
Foods, Nutrition, and Related Services. (19.05)

2018 Graduates Employed In-State

Average First Year Earnings of 2018 Graduates



\$36,635



| Arkansas Colleg | es and Universities Offering this Program | | | Average |
|-----------------|-------------------------------------------|-------------------|----------------------|------------------|
| Education Level | College or University | 2018 Graduates | Employed In-State | 2019 Earnings |
| Bachelor | University of Arkansas Fayetteville | 73 | 27% | \$38,642 |
| Bachelor | University of Central Arkansas | 25 | 48% | \$33,288 |

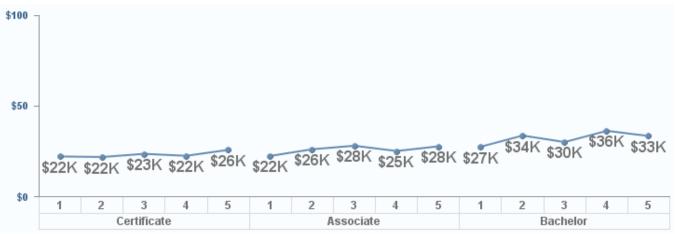
Human Development, Family Studies, and Related Services. (19.07)

2018 Graduates Employed In-State 46%

2018 Graduates Count: 175

Average First Year Earnings of 2018 Graduates

\$25,897



| Arkansas Colleg | es and Universities Offering this Program | | | Average |
|-----------------|-------------------------------------------|-----------|----------|----------|
| | | 2018 | Employed | 2019 |
| Education Level | College or University | Graduates | In-State | Earnings |
| Bachelor | University of Arkansas Fayetteville | 45 | 40% | \$27,482 |

Allied Health and Medical Assisting Services. (51.08)

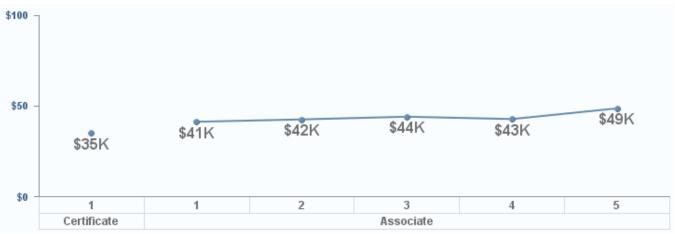
2018 Graduates Employed In-State

Average First Year Earnings of 2018 Graduates



\$40,475





| Arkansas Colleg Education Level | es and Universities Offering this Program College or University | 2018 Graduates | Employed In-State | Average 2019 Earnings |
|----------------------------------|------------------------------------------------------------------|-------------------|----------------------|-----------------------------|
| Associate | Arkansas State University Beebe | 19 | 68% | \$29,055 |
| Associate | Arkansas State University Jonesboro | 32 | 81% | \$45,751 |
| Associate | Arkansas Tech University | 30 | 67% | \$40,296 |
| Associate | South Arkansas Community College | 28 | 64% | \$44,317 |

Allied Health Diagnostic, Intervention, and Treatment Professions. (51.09)

2018 Graduates Employed In-State

Average First Year Earnings of 2018 Graduates



\$46,912





| Arkansas Colleg | es and Universities Offering this Program | | | A |
|-----------------|---------------------------------------------|-------------------|----------------------|-----------------------------|
| Education Level | College or University | 2018 Graduates | Employed In-State | Average 2019 Earnings |
| Certificate | Arkansas State University Newport | 21 | 81% | \$30,276 |
| Certificate | Black River Technical College | 18 | 61% | \$33,613 |
| Certificate | National Park College | 24 | 71% | \$40,167 |
| Certificate | Northwest Arkansas Community College | 13 | 85% | \$62,919 |
| Certificate | South Arkansas Community College | 28 | 89% | \$42,858 |
| Associate | Arkansas Tech University | 16 | 81% | \$51,148 |
| Associate | National Park College | 16 | 88% | \$41,165 |
| Associate | Northwest Arkansas Community College | 20 | 95% | \$52,408 |
| Associate | South Arkansas Community College | 20 | 70% | \$40,207 |
| Associate | Southeast Arkansas College | 19 | 79% | \$47,798 |
| Associate | University of Arkansas for Medical Sciences | 18 | 72% | \$51,210 |
| Associate | University of Arkansas - Fort Smith | 20 | 65% | \$31,542 |
| Bachelor | Arkansas State University Jonesboro | 23 | 57% | \$46,657 |
| Bachelor | University of Arkansas for Medical Sciences | 62 | 77% | \$56,096 |

Allied Health Diagnostic, Intervention, and Treatment Professions. (51.09)

| Education Level | College or University | 2018 Graduates | Employed In-State | Average 2019 Earnings |
|-----------------|---------------------------------------------|-------------------|----------------------|-----------------------------|
| Bachelor | University of Arkansas - Fort Smith | 15 | 80% | \$52,916 |
| Bachelor | University of Central Arkansas | 29 | 72% | \$51,632 |
| Master | University of Arkansas for Medical Sciences | 35 | 46% | \$86,310 |

Average First Year Earnings of 2018 Graduates

HEALTH PROFESSIONS

Clinical/Medical Laboratory Science/Research and Allied Professions. (51.10)





| Arkansas College | es and Universities Offering this Program | | | Average |
|------------------|---------------------------------------------|-----------|----------|----------|
| | | 2018 | Employed | 2019 |
| Education Level | College or University | Graduates | In-State | Earnings |
| Bachelor | University of Arkansas for Medical Sciences | 27 | 74% | \$51,675 |

Communication Disorders Sciences and Services. (51.02)

2018 Graduates Employed In-State 38%

2018 Graduates Count: 229

Average First Year Earnings of 2018 Graduates

\$47,992







| Arkansas College | es and Universities Offering this Program | 2018 | Employed | Average 2019 |
|------------------|-------------------------------------------|-----------|----------|-----------------|
| Education Level | College or University | Graduates | In-State | Earnings |
| Master | Arkansas State University Jonesboro | 27 | 63% | \$62,737 |
| Master | University of Arkansas Fayetteville | 21 | 86% | \$52,059 |
| Master | University of Central Arkansas | 41 | 54% | \$44,937 |

Dental Support Services and Allied Professions. (51.06)

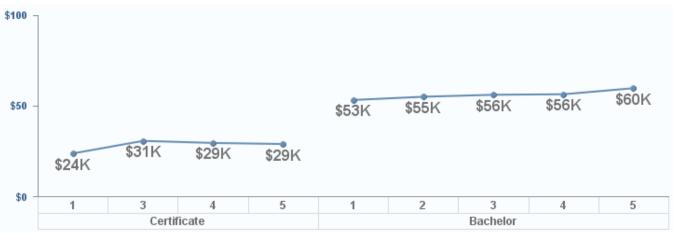
2018 Graduates Employed In-State

Average First Year Earnings of 2018 Graduates



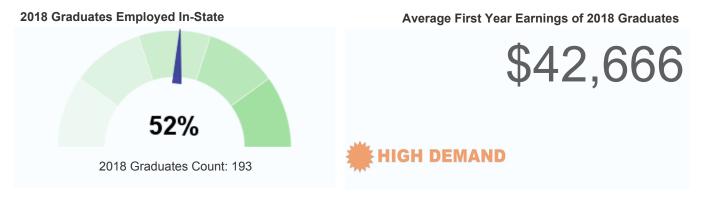
\$42,635

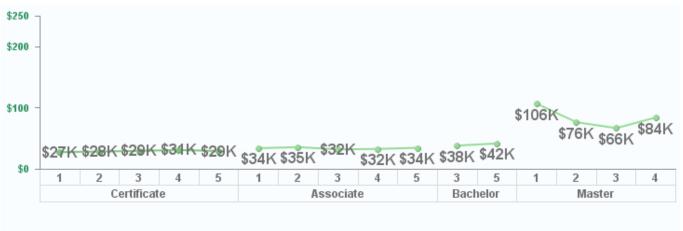




| Arkansas Colleg | es and Universities Offering this Program | | | Average |
|-----------------|----------------------------------------------------|-----------|----------|----------|
| | | 2018 | Employed | 2019 |
| Education Level | College or University | Graduates | In-State | Earnings |
| Certificate | University of Arkansas - Pulaski Technical College | 12 | 92% | \$24,312 |
| Bachelor | University of Arkansas for Medical Sciences | 32 | 78% | \$53,886 |

Health and Medical Administrative Services. (51.07)





| Arkansas Colleg | es and Universities Offering this Program | 2018 | Employed | Average 2019 |
|-----------------|---------------------------------------------|-----------|----------|-----------------|
| Education Level | College or University | Graduates | In-State | Earnings |
| Certificate | Arkansas Tech University | 31 | 39% | \$26,415 |
| Associate | Northwest Arkansas Community College | 14 | 79% | \$37,957 |
| Associate | University of Arkansas for Medical Sciences | 15 | 73% | \$50,668 |

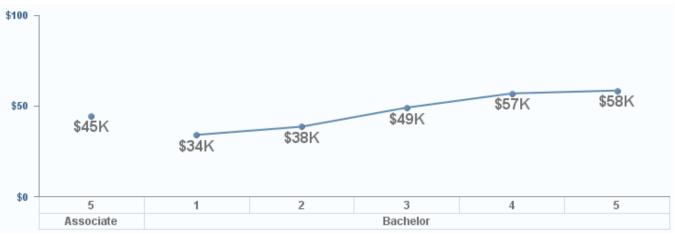
Health Professions and Related Clinical Sciences, Other. (51.99)

2018 Graduates Employed In-State

Average First Year Earnings of 2018 Graduates

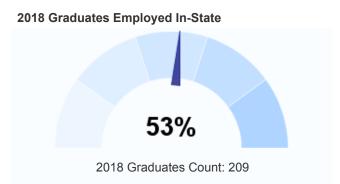


\$34,476



| Arkansas Colleg | es and Universities Offering this Program | 2018 | Employed | Average 2019 |
|-----------------|-------------------------------------------|-----------|----------|-----------------|
| Education Level | College or University | Graduates | In-State | Earnings |
| Bachelor | University of Central Arkansas | 40 | 33% | \$34,321 |

Health Services/Allied Health/Health Sciences, General. (51.00)



Average First Year Earnings of 2018 Graduates

\$35,862

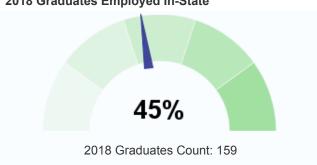


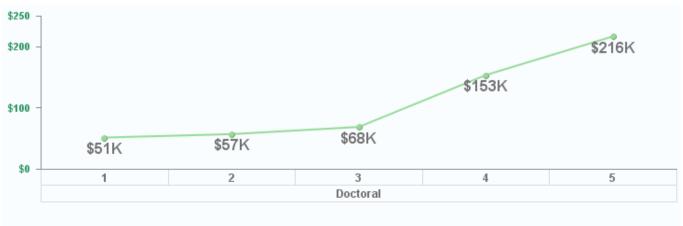
| Arkansas College | es and Universities Offering this Program | | | Average |
|------------------|-------------------------------------------|-----------|----------|----------|
| | | 2018 | Employed | 2019 |
| Education Level | College or University | Graduates | In-State | Earnings |
| Certificate | Northwest Arkansas Community College | 46 | 67% | \$41,817 |

Medicine. (51.12)

2018 Graduates Employed In-State

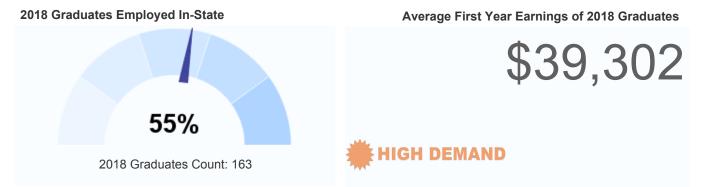
Average First Year Earnings of 2018 Graduates





| Arkansas College | es and Universities Offering this Program | | | Average |
|------------------------|---------------------------------------------|-----------|----------|----------|
| | | 2018 | Employed | 2019 |
| Education Level | College or University | Graduates | In-State | Earnings |
| Doctoral | University of Arkansas for Medical Sciences | 159 | 45% | \$51,055 |

Mental and Social Health Services and Allied Professions. (51.15)





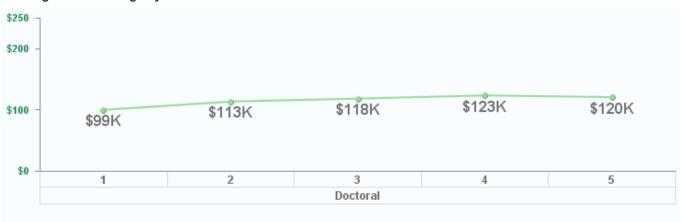
| Arkansas College | es and Universities Offering this Program College or University | 2018 Graduates | Employed In-State | Average 2019 Earnings |
|------------------|------------------------------------------------------------------|-------------------|----------------------|-----------------------------|
| Bachelor | University of Central Arkansas | 53 | 49% | \$33,762 |
| Master | John Brown University | 74 | 54% | \$42,104 |
| Master | University of Central Arkansas | 20 | 65% | \$40,576 |

Pharmacy, Pharmaceutical Sciences, and Administration. (51.20)

2018 Graduates Employed In-State **Average First Year Earnings of 2018 Graduates** 66% 2018 Graduates Count: 164

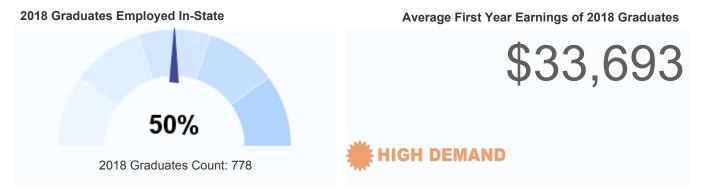
\$99,414





| Arkansas Colleg | es and Universities Offering this Program | 2018 | Employed | Average 2019 |
|-----------------|---------------------------------------------|-----------|----------|-----------------|
| Education Level | College or University | Graduates | In-State | Earnings |
| Doctoral | Harding University | 49 | 49% | \$93,430 |
| Doctoral | University of Arkansas for Medical Sciences | 114 | 74% | \$101,124 |

Practical Nursing, Vocational Nursing and Nursing Assistants. (51.39)





| Arkansas Colleg | es and Universities Offering this Program | | | A |
|-----------------|----------------------------------------------------|-------------------|----------------------|-----------------------------|
| Education Level | College or University | 2018 Graduates | Employed In-State | Average 2019 Earnings |
| Certificate | Arkansas Northeastern College | 55 | 33% | \$30,520 |
| Certificate | Arkansas State University Beebe | 28 | 71% | \$39,214 |
| Certificate | Arkansas State University Mountain Home | 52 | 35% | \$27,386 |
| Certificate | Arkansas State University Newport | 63 | 60% | \$30,958 |
| Certificate | College of the Ouachitas | 44 | 82% | \$39,111 |
| Certificate | National Park College | 14 | 93% | \$39,412 |
| Certificate | Ozarka College | 77 | 60% | \$31,765 |
| Certificate | South Arkansas Community College | 20 | 85% | \$32,844 |
| Certificate | U A Community College at Batesville | 32 | 47% | \$34,030 |
| Certificate | U A Community College at Hope | 54 | 24% | \$29,078 |
| Certificate | University of Arkansas at Monticello | 55 | 35% | \$26,930 |
| Certificate | University of Arkansas - Pulaski Technical College | 15 | 80% | \$44,256 |
| Certificate | University of Arkansas - Rich Mountain | 36 | 39% | \$26,713 |

Public Health. (51.22)

2018 Graduates Employed In-State

40%

2018 Graduates Count: 149

Average First Year Earnings of 2018 Graduates

\$40,026





| Arkansas Colleg | es and Universities Offering this Program | 2018 | Employed | Average 2019 |
|------------------------|-------------------------------------------|-----------|----------|-----------------|
| Education Level | College or University | Graduates | In-State | Earnings |
| Bachelor | University of Arkansas at Little Rock | 44 | 64% | \$38,623 |
| Bachelor | University of Arkansas Fayetteville | 58 | 28% | \$31,629 |

Registered Nursing, Nursing Administration, Nursing Research and Clinical Nursing. (51.38)

2018 Graduates Employed In-State

Average First Year Earnings of 2018 Graduates



\$62,827



\$\$ HIGH WAGE



| Arkansas Colleg | es and Universities Offering this Program | | | A |
|-----------------|-------------------------------------------|-------------------|----------------------|-----------------------------|
| Education Level | College or University | 2018 Graduates | Employed In-State | Average 2019 Earnings |
| Associate | Arkansas Northeastern College | 29 | 86% | \$57,250 |
| Associate | Arkansas State University Jonesboro | 68 | 54% | \$54,244 |
| Associate | Arkansas State University Mountain Home | 16 | 69% | \$50,279 |
| Associate | Arkansas State University Newport | 36 | 83% | \$54,436 |
| Associate | Arkansas Tech University | 18 | 94% | \$52,605 |
| Associate | Baptist Health College Little Rock | 114 | 89% | \$57,640 |
| Associate | Black River Technical College | 36 | 92% | \$65,546 |
| Associate | College of the Ouachitas | 65 | 78% | \$58,677 |
| Associate | Cossatot Community College of the U A | 22 | 91% | \$53,769 |
| Associate | Jefferson School of Nursing | 32 | 84% | \$52,153 |
| Associate | National Park College | 41 | 93% | \$49,761 |
| Associate | North Arkansas College | 32 | 72% | \$51,848 |
| Associate | Northwest Arkansas Community College | 39 | 74% | \$56,640 |
| Associate | Ozarka College | 43 | 81% | \$53,252 |

Registered Nursing, Nursing Administration, Nursing Research and Clinical Nursing. (51.38)

| Education Level | College or University | 2018 Graduates | Employed In-State | Average 2019 Earnings |
|-----------------|---------------------------------------------|-------------------|----------------------|-----------------------------|
| Associate | South Arkansas Community College | 35 | 60% | \$54,547 |
| Associate | U A Community College at Batesville | 54 | 93% | \$51,086 |
| Associate | U A Community College at Hope | 38 | 47% | \$50,527 |
| Associate | U A Community College at Morrilton | 36 | 86% | \$56,441 |
| Associate | University of Arkansas at Little Rock | 58 | 72% | \$53,329 |
| Associate | University of Arkansas - Rich Mountain | 16 | 88% | \$54,099 |
| Bachelor | Arkansas State University Jonesboro | 153 | 72% | \$60,358 |
| Bachelor | Arkansas Tech University | 117 | 86% | \$59,066 |
| Bachelor | Harding University | 48 | 38% | \$58,379 |
| Bachelor | Henderson State University | 26 | 73% | \$54,812 |
| Bachelor | John Brown University | 27 | 70% | \$49,610 |
| Bachelor | Southern Arkansas University - Magnolia | 38 | 55% | \$54,537 |
| Bachelor | University of Arkansas at Little Rock | 152 | 78% | \$68,923 |
| Bachelor | University of Arkansas at Monticello | 19 | 89% | \$60,496 |
| Bachelor | University of Arkansas at Pine Bluff | 13 | 85% | \$70,014 |
| Bachelor | University of Arkansas Fayetteville | 292 | 42% | \$57,350 |
| Bachelor | University of Arkansas for Medical Sciences | 111 | 77% | \$60,145 |
| Bachelor | University of Arkansas - Fort Smith | 77 | 79% | \$59,703 |
| Bachelor | University of Central Arkansas | 64 | 78% | \$56,573 |
| Master | Arkansas State University Jonesboro | 63 | 70% | \$114,229 |
| Master | University of Arkansas for Medical Sciences | 134 | 87% | \$86,267 |
| Master | University of Central Arkansas | 49 | 86% | \$87,078 |
| Doctoral | University of Arkansas Fayetteville | 19 | 58% | \$105,214 |
| Doctoral | University of Arkansas for Medical Sciences | 16 | 81% | \$101,097 |

Rehabilitation and Therapeutic Professions. (51.23)

2018 Graduates Employed In-State 58%

2018 Graduates Count: 262

Average First Year Earnings of 2018 Graduates

\$59,298







| Arkansas Colleg | es and Universities Offering this Program | 2018 | Employed | Average 2019 |
|-----------------|---------------------------------------------|-----------|----------|-----------------|
| Education Level | College or University | Graduates | In-State | Earnings |
| Bachelor | Arkansas Tech University | 27 | 52% | \$28,981 |
| Master | University of Arkansas at Little Rock | 34 | 47% | \$47,951 |
| Master | University of Central Arkansas | 48 | 75% | \$61,979 |
| Doctoral | Harding University | 29 | 52% | \$71,793 |
| Doctoral | University of Arkansas for Medical Sciences | 22 | 64% | \$61,845 |
| Doctoral | University of Central Arkansas | 53 | 72% | \$71,727 |

LAW ENFORCEMENT & PROTECTIVE SERV.

Criminal Justice and Corrections. (43.01)

68%

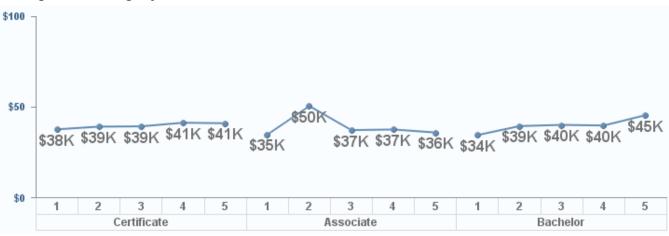
2018 Graduates Count: 734

2018 Graduates Employed In-State



Average First Year Earnings of 2018 Graduates

\$36,447



| Arkansas Colleg | es and Universities Offering this Program | | | Average |
|-----------------|-------------------------------------------|-------------------|----------------------|------------------|
| Education Level | College or University | 2018 Graduates | Employed In-State | 2019 Earnings |
| Certificate | Black River Technical College | 72 | 88% | \$35,410 |
| Certificate | Southern Arkansas University - Tech | 223 | 92% | \$38,876 |
| Bachelor | University of Arkansas at Little Rock | 84 | 61% | \$34,938 |
| Bachelor | University of Arkansas at Monticello | 16 | 69% | \$36,355 |
| Bachelor | University of Arkansas at Pine Bluff | 32 | 56% | \$34,321 |
| Bachelor | University of Arkansas Fayetteville | 66 | 32% | \$33,428 |
| Bachelor | University of Arkansas - Fort Smith | 44 | 52% | \$34,126 |

LAW ENFORCEMENT & PROTECTIVE SERV.

Fire Protection. (43.02)

2018 Graduates Employed In-State

Average First Year Earnings of 2018 Graduates



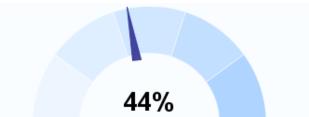


| Arkansas College | es and Universities Offering this Program | 2018 | Employed | Average 2019 |
|------------------------|-------------------------------------------|-----------|----------|-----------------|
| Education Level | College or University | Graduates | In-State | Earnings |
| Certificate | Southern Arkansas University - Tech | 51 | 84% | \$45,430 |

LAW ENFORCEMENT & PROTECTIVE SERV.

Homeland Security. (43.03)

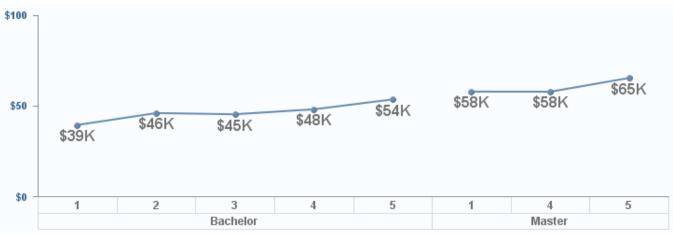
2018 Graduates Employed In-State



2018 Graduates Count: 84

Average First Year Earnings of 2018 Graduates

\$44,895



| Arkansas Colleg | es and Universities Offering this Program | 2018 | Employed | Average 2019 |
|-----------------|-------------------------------------------|-----------|----------|-----------------|
| Education Level | College or University | Graduates | In-State | Earnings |
| Bachelor | Arkansas Tech University | 39 | 46% | \$35,748 |

LEGAL PROFESSIONS & STUDIES

Law. (22.01)



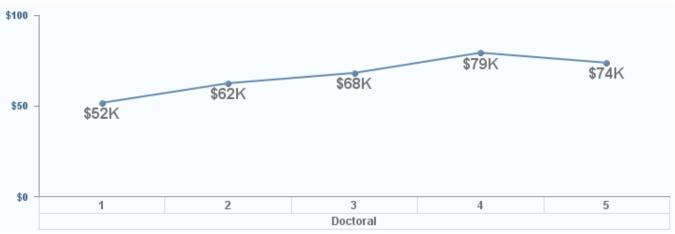
58%

2018 Graduates Count: 209









| Arkansas Colleg | es and Universities Offering this Program | 2018 | Employed | Average 2019 |
|-----------------|-------------------------------------------|-----------|----------|-----------------|
| Education Level | College or University | Graduates | In-State | Earnings |
| Doctoral | University of Arkansas at Little Rock | 96 | 61% | \$50,043 |
| Doctoral | University of Arkansas Fayetteville | 113 | 55% | \$53,216 |

LIBERAL ARTS & SCI., GEN. STUDIES

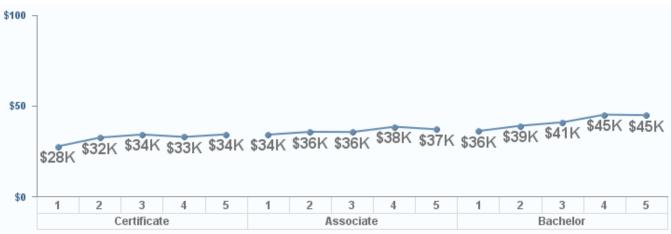
Liberal Arts and Sciences, General Studies and Humanities. (24.01)

2018 Graduates Employed In-State 44%

2018 Graduates Count: 2,211

Average First Year Earnings of 2018 Graduates

\$34,161



| Arkansas Colleg | es and Universities Offering this Program | | | A |
|-----------------|-------------------------------------------|-------------------|----------------------|-----------------------------|
| Education Level | College or University | 2018 Graduates | Employed In-State | Average 2019 Earnings |
| Certificate | U A Community College at Morrilton | 52 | 38% | \$25,419 |
| Associate | Arkansas State University Beebe | 78 | 45% | \$36,069 |
| Associate | Arkansas State University Jonesboro | 112 | 46% | \$35,094 |
| Associate | Arkansas State University Mountain Home | 34 | 38% | \$34,981 |
| Associate | Arkansas State University Newport | 41 | 44% | \$26,681 |
| Associate | Arkansas Tech University | 140 | 48% | \$36,680 |
| Associate | Black River Technical College | 40 | 48% | \$26,993 |
| Associate | Cossatot Community College of the U A | 29 | 45% | \$31,769 |
| Associate | East Arkansas Community College | 28 | 43% | \$25,658 |
| Associate | National Park College | 45 | 42% | \$28,165 |
| Associate | North Arkansas College | 60 | 40% | \$32,055 |
| Associate | Northwest Arkansas Community College | 205 | 49% | \$38,722 |
| Associate | Southeast Arkansas College | 49 | 53% | \$32,591 |
| Associate | Southern Arkansas University - Magnolia | 57 | 25% | \$32,848 |

LIBERAL ARTS & SCI., GEN. STUDIES

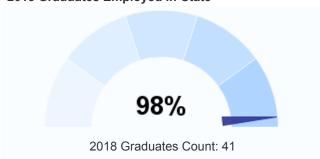
Liberal Arts and Sciences, General Studies and Humanities. (24.01)

| Education Level | College or University | 2018 Graduates | Employed In-State | Average 2019 Earnings |
|-----------------|----------------------------------------------------|-------------------|----------------------|-----------------------------|
| Associate | U A Community College at Batesville | 29 | 41% | \$32,641 |
| Associate | U A Community College at Hope | 51 | 27% | \$29,384 |
| Associate | U A Community College at Morrilton | 97 | 63% | \$33,991 |
| Associate | University of Arkansas at Little Rock | 32 | 53% | \$31,409 |
| Associate | University of Arkansas at Monticello | 74 | 31% | \$41,665 |
| Associate | University of Arkansas - Fort Smith | 48 | 52% | \$32,756 |
| Associate | University of Arkansas - Pulaski Technical College | 193 | 57% | \$33,274 |
| Associate | University of Central Arkansas | 21 | 57% | \$34,120 |
| Bachelor | Arkansas State University Jonesboro | 146 | 50% | \$36,479 |
| Bachelor | Henderson State University | 41 | 34% | \$37,666 |
| Bachelor | Southern Arkansas University - Magnolia | 31 | 39% | \$31,310 |
| Bachelor | University of Arkansas at Little Rock | 52 | 48% | \$36,081 |
| Bachelor | University of Arkansas at Monticello | 30 | 50% | \$54,073 |
| Bachelor | University of Arkansas - Fort Smith | 42 | 48% | \$30,604 |

LIBRARY SCIENCE

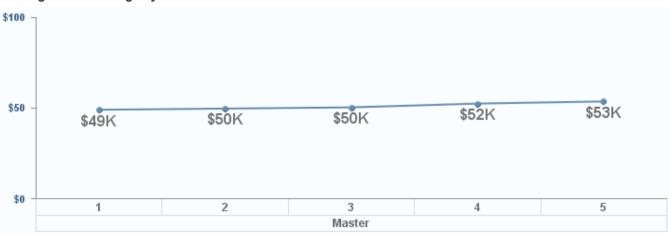
Library Science, Other. (25.99)

2018 Graduates Employed In-State



Average First Year Earnings of 2018 Graduates

\$48,920



| Arkansas College | es and Universities Offering this Program | | | Average |
|------------------------|-------------------------------------------|-----------|----------|----------|
| | | 2018 | Employed | 2019 |
| Education Level | College or University | Graduates | In-State | Earnings |
| Master | University of Central Arkansas | 41 | 98% | \$48,920 |

MATHEMATICS & STATISTICS

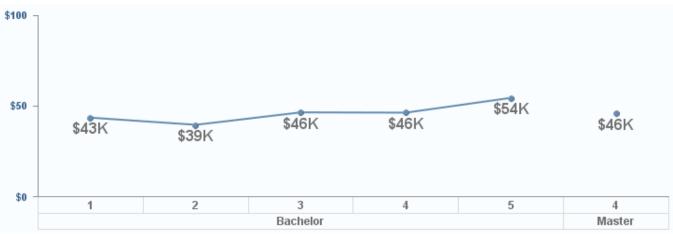
Mathematics. (27.01)

2018 Graduates Employed In-State



Average First Year Earnings of 2018 Graduates

\$43,216



| Arkansas Colleg | es and Universities Offering this Program | 2018 | Employed | Average 2019 |
|------------------------|-------------------------------------------|-----------|----------|-----------------|
| Education Level | College or University | Graduates | In-State | Earnings |
| Bachelor | University of Central Arkansas | 19 | 74% | \$48,224 |

Heavy/Industrial Equipment Maintenance Technologies. (47.03)

2018 Graduates Employed In-State

Average First Year Earnings of 2018 Graduates



\$42,817



| Arkansas College | es and Universities Offering this Program | 2018 | Employed | Average 2019 |
|------------------------|-------------------------------------------|-----------|----------|-----------------|
| Education Level | College or University | Graduates | In-State | Earnings |
| Certificate | National Park College | 15 | 87% | \$47,834 |

HVAC (47.02)

2018 Graduates Employed In-State

Average First Year Earnings of 2018 Graduates





| Arkansas Colleg | es and Universities Offering this Program | 2018 | Employed | Average 2019 |
|------------------------|-------------------------------------------|-----------|----------|-----------------|
| Education Level | College or University | Graduates | In-State | Earnings |
| Associate | U A Community College at Morrilton | 13 | 100% | \$44,916 |

Mechanic and Repair Technologies/Technicians, Other. (47.99)

2018 Graduates Employed In-State

Average First Year Earnings of 2018 Graduates



\$38,751



| Arkansas College | es and Universities Offering this Program | | | Average |
|------------------------|-------------------------------------------|-----------|----------|----------|
| | | 2018 | Employed | 2019 |
| Education Level | College or University | Graduates | In-State | Earnings |
| Associate | Arkansas State University Mountain Home | 29 | 90% | \$38,751 |


Mechanics and Repairers, General. (47.00)

2018 Graduates Employed In-State



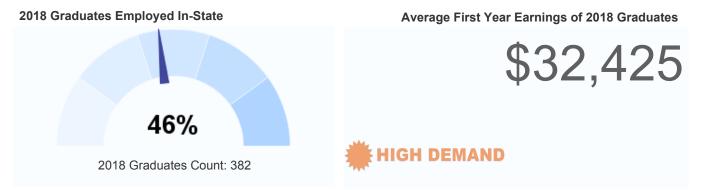
Average First Year Earnings of 2018 Graduates

\$36,800



| Arkansas Colleg | es and Universities Offering this Program | 2018 | Employed | Average 2019 |
|-----------------|-------------------------------------------|-----------|----------|-----------------|
| Education Level | College or University | Graduates | In-State | Earnings |
| Associate | University of Arkansas - Fort Smith | 23 | 65% | \$36,800 |

Vehicle Maintenance and Repair Technologies. (47.06)





| Arkansas Colleg Education Level | es and Universities Offering this Program College or University | 2018 Graduates | Employed In-State | Average 2019 Earnings |
|----------------------------------|------------------------------------------------------------------|-------------------|----------------------|-----------------------------|
| Certificate | Arkansas State University Beebe | 46 | 52% | \$30,021 |
| Certificate | Arkansas State University Newport | 34 | 41% | \$30,933 |
| Certificate | Arkansas Tech University | 20 | 70% | \$32,333 |
| Certificate | National Park College | 24 | 50% | \$31,801 |
| Certificate | University of Arkansas - Pulaski Technical College | 45 | 58% | \$35,333 |

MULTI/INTERDISCIPLINARY STUDIES

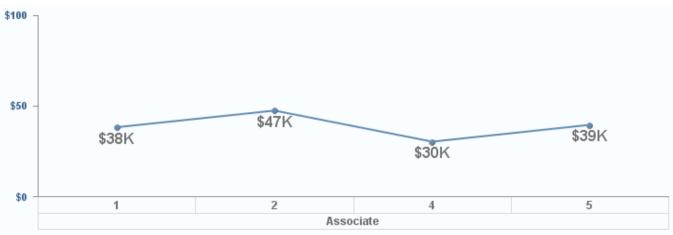
Multi-/Interdisciplinary Studies, General. (30.00)

2018 Graduates Employed In-State

Average First Year Earnings of 2018 Graduates



\$37,949

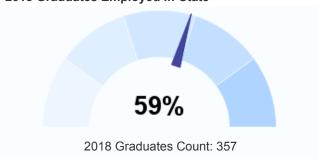


| Arkansas College | es and Universities Offering this Program | | | Average |
|------------------|-------------------------------------------|-------------------|----------------------|------------------|
| Education Level | College or University | 2018 Graduates | Employed In-State | 2019 Earnings |
| Luucation Levei | College of Offiversity | Graduates | III-Glate | Lamings |
| Associate | Southern Arkansas University - Tech | 19 | 63% | \$38,172 |

MULTI/INTERDISCIPLINARY STUDIES

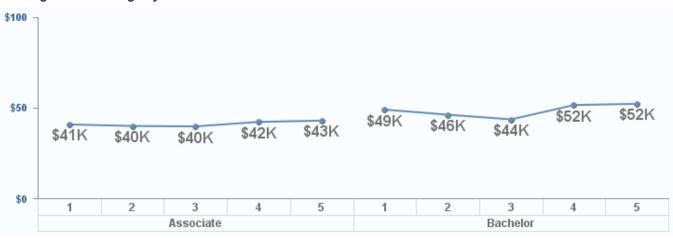
Multi/Interdisciplinary Studies, Other. (30.99)

2018 Graduates Employed In-State



Average First Year Earnings of 2018 Graduates

\$45,110



| Arkansas Colleg Education Level | es and Universities Offering this Program College or University | 2018 Graduates | Employed In-State | Average 2019 Earnings |
|----------------------------------|------------------------------------------------------------------|-------------------|----------------------|-----------------------------|
| Associate | Arkansas State University Newport | 21 | 90% | \$44,484 |
| Associate | Black River Technical College | 28 | 75% | \$43,460 |
| Associate | Cossatot Community College of the U A | 16 | 75% | \$39,175 |
| Associate | University of Arkansas at Monticello | 30 | 40% | \$26,527 |
| Bachelor | Arkansas Tech University | 165 | 56% | \$51,185 |

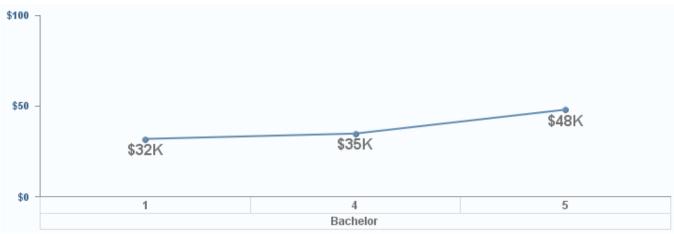
NATURAL RESOURCES & CONSERVATION

Wildlife and Wildlands Science and Management. (03.06)



Average First Year Earnings of 2018 Graduates

\$36,742



| Arkansas Colleg | es and Universities Offering this Program | 2018 | Employed | Average 2019 |
|-----------------|-------------------------------------------|-----------|----------|-----------------|
| Education Level | College or University | Graduates | In-State | Earnings |
| Bachelor | Arkansas Tech University | 20 | 55% | \$32,149 |

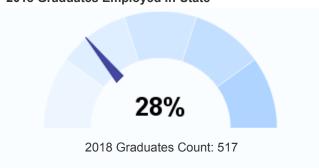
PARKS, RECREATION, LEISURE & FITNESS

Health and Physical Education/Fitness. (31.05)

2018 Graduates Employed In-State

Average First Year Earnings of 2018 Graduates

\$37,198





| Arkansas Colleg | es and Universities Offering this Program | | | Average |
|-----------------|-------------------------------------------|-------------------|----------------------|-----------------------------|
| Education Level | College or University | 2018 Graduates | Employed In-State | Average 2019 Earnings |
| Bachelor | Arkansas State University Jonesboro | 58 | 40% | \$37,365 |
| Bachelor | University of Arkansas Fayetteville | 140 | 22% | \$36,219 |
| Bachelor | University of Central Arkansas | 38 | 47% | \$29,281 |
| Master | Arkansas State University Jonesboro | 70 | 17% | \$40,806 |
| Master | Henderson State University | 23 | 52% | \$37,865 |

PARKS, RECREATION, LEISURE & FITNESS

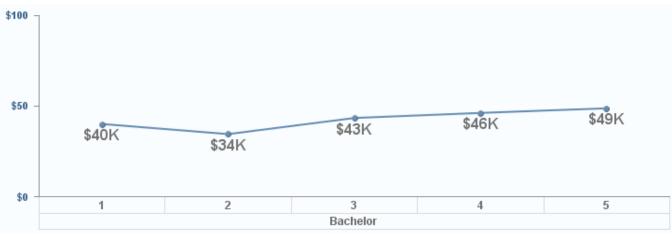
Parks, Recreation and Leisure Studies. (31.01)

2018 Graduates Employed In-State

Average First Year Earnings of 2018 Graduates



\$39,937

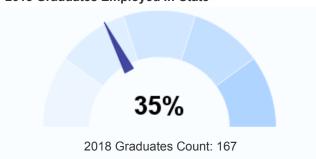


| Arkansas College | es and Universities Offering this Program | | | Average |
|------------------------|-------------------------------------------|-----------|----------|----------|
| | | 2018 | Employed | 2019 |
| Education Level | College or University | Graduates | In-State | Earnings |
| Bachelor | University of Arkansas Fayetteville | 54 | 20% | \$37,857 |

PHYSICAL SCIENCES

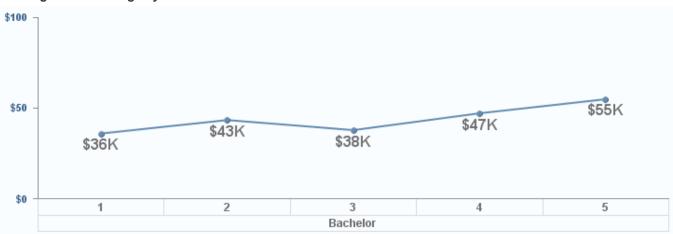
Chemistry. (40.05)

2018 Graduates Employed In-State



Average First Year Earnings of 2018 Graduates

\$36,614



| Arkansas College | es and Universities Offering this Program | | | Average |
|------------------|-------------------------------------------|-----------|----------|----------|
| | | 2018 | Employed | 2019 |
| Education Level | College or University | Graduates | In-State | Earnings |
| Bachelor | University of Arkansas Fayetteville | 45 | 27% | \$28,615 |

PRECISION PRODUCTION

Precision Metal Working. (48.05)

2018 Graduates Employed In-State



Average First Year Earnings of 2018 Graduates

\$34,866

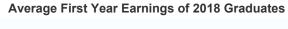


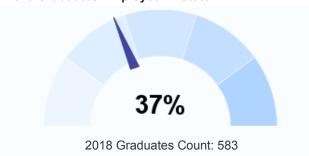
| Arkansas Colleg | es and Universities Offering this Program | | | Average |
|-----------------|----------------------------------------------------|-------------------|----------------------|------------------|
| Education Level | College or University | 2018 Graduates | Employed In-State | 2019 Earnings |
| Certificate | Arkansas State University Beebe | 80 | 39% | \$28,327 |
| Certificate | Arkansas Tech University | 23 | 61% | \$31,284 |
| Certificate | Cossatot Community College of the U A | 42 | 33% | \$27,209 |
| Certificate | North Arkansas College | 27 | 56% | \$38,408 |
| Certificate | Phillips Community College of the U A | 21 | 52% | \$37,962 |
| Certificate | South Arkansas Community College | 32 | 47% | \$33,039 |
| Certificate | Southern Arkansas University - Tech | 36 | 61% | \$39,507 |
| Certificate | U A Community College at Batesville | 17 | 65% | \$32,728 |
| Certificate | U A Community College at Morrilton | 19 | 68% | \$36,414 |
| Certificate | University of Arkansas - Fort Smith | 28 | 50% | \$31,423 |
| Certificate | University of Arkansas - Pulaski Technical College | 37 | 51% | \$43,609 |

PSYCHOLOGY

Psychology, General. (42.01)

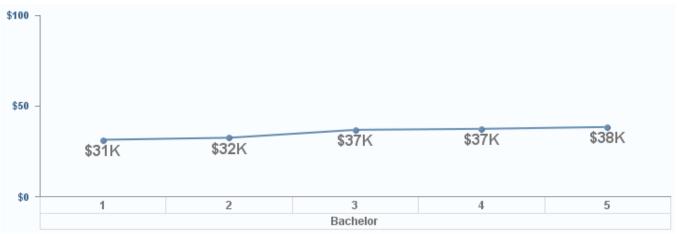
2018 Graduates Employed In-State











| Arkansas Colleg | es and Universities Offering this Program | | | Average |
|-----------------|-------------------------------------------|-------------------|----------------------|------------------|
| Education Level | College or University | 2018 Graduates | Employed In-State | 2019 Earnings |
| Bachelor | Arkansas State University Jonesboro | 33 | 42% | \$27,308 |
| Bachelor | Arkansas Tech University | 37 | 46% | \$30,136 |
| Bachelor | University of Arkansas at Little Rock | 68 | 57% | \$32,700 |
| Bachelor | University of Arkansas Fayetteville | 116 | 34% | \$32,193 |
| Bachelor | University of Arkansas - Fort Smith | 31 | 52% | \$31,635 |
| Bachelor | University of Central Arkansas | 88 | 42% | \$32,099 |

PUBLIC ADMIN. & SOCIAL SERVICE

Public Administration. (44.04)

2018 Graduates Employed In-State

Average First Year Earnings of 2018 Graduates

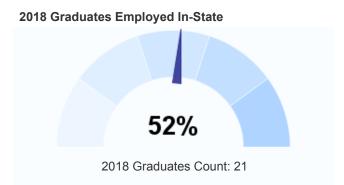




| Arkansas College | es and Universities Offering this Program | | | Average |
|------------------|-------------------------------------------|-----------|----------|----------|
| | | 2018 | Employed | 2019 |
| Education Level | College or University | Graduates | In-State | Earnings |
| Master | Arkansas State University Jonesboro | 96 | 20% | \$48,170 |

PUBLIC ADMIN. & SOCIAL SERVICE

Public Administration and Social Service Professions, Other. (44.99)



Average First Year Earnings of 2018 Graduates

\$47,145



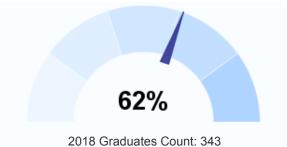
| Arkansas Colleç | ges and Universities Offering this Program | | | Average |
|------------------------|--------------------------------------------|-----------|----------|----------|
| | | 2018 | Employed | 2019 |
| Education Level | College or University | Graduates | In-State | Earnings |
| Master | University of Arkansas at Little Rock | 21 | 52% | \$47,145 |

PUBLIC ADMIN. & SOCIAL SERVICE

Social Work. (44.07)

2018 Graduates Employed In-State

Average First Year Earnings of 2018 Graduates



\$40,891





| Arkansas Colleg | es and Universities Offering this Program | | | Average |
|-----------------|-------------------------------------------|-------------------|----------------------|------------------|
| Education Level | College or University | 2018 Graduates | Employed In-State | 2019 Earnings |
| Bachelor | University of Arkansas at Little Rock | 26 | 62% | \$32,252 |
| Bachelor | University of Arkansas Fayetteville | 40 | 43% | \$35,023 |
| Master | Arkansas State University Jonesboro | 42 | 69% | \$44,889 |
| Master | University of Arkansas at Little Rock | 67 | 91% | \$45,112 |
| Master | University of Arkansas Fayetteville | 50 | 74% | \$45,583 |

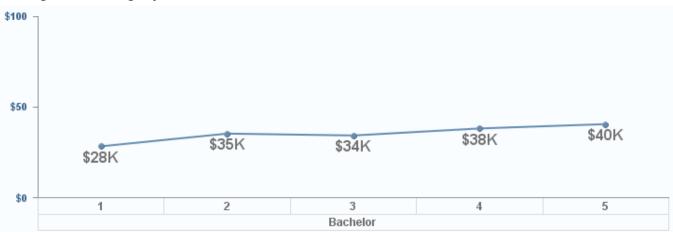
Anthropology. (45.02)

2018 Graduates Employed In-State



Average First Year Earnings of 2018 Graduates

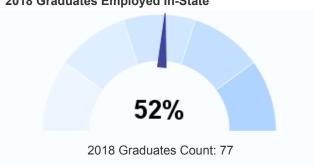
\$30,532



| Arkansas Colleg | es and Universities Offering this Program | | | Average |
|-----------------|-------------------------------------------|-----------|----------|----------|
| | | 2018 | Employed | 2019 |
| Education Level | College or University | Graduates | In-State | Earnings |
| Bachelor | University of Arkansas Fayetteville | 28 | 39% | \$27,361 |

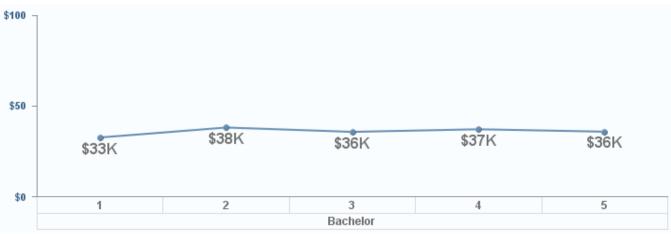
Criminology. (45.04)

2018 Graduates Employed In-State



Average First Year Earnings of 2018 Graduates

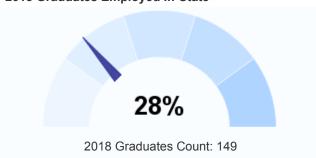
\$32,137



| Arkansas Colleg | es and Universities Offering this Program | 2018 | Employed | Average 2019 |
|------------------------|-------------------------------------------|-----------|----------|-----------------|
| Education Level | College or University | Graduates | In-State | Earnings |
| Bachelor | Arkansas State University Jonesboro | 50 | 54% | \$33,764 |
| Bachelor | University of Central Arkansas | 20 | 55% | \$29,404 |

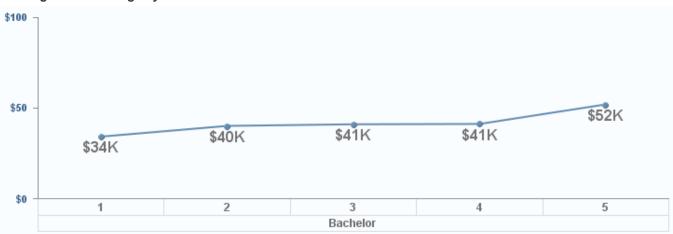
Political Science and Government. (45.10)

2018 Graduates Employed In-State



Average First Year Earnings of 2018 Graduates

\$34,087



| Arkansas Colleg | es and Universities Offering this Program | | | Average |
|-----------------|-------------------------------------------|-----------|----------|----------|
| | | 2018 | Employed | 2019 |
| Education Level | College or University | Graduates | In-State | Earnings |
| Bachelor | University of Arkansas Fayetteville | 63 | 25% | \$41,813 |

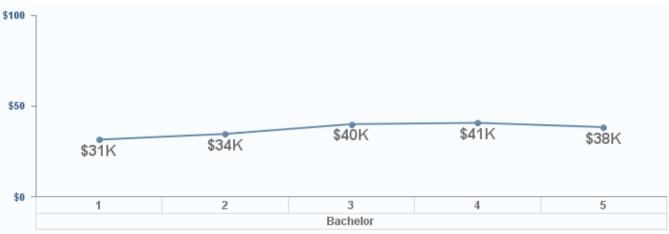
Sociology. (45.11)

2018 Graduates Employed In-State



Average First Year Earnings of 2018 Graduates

\$31,245



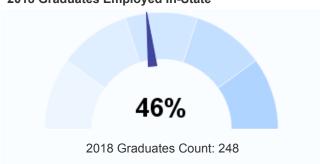
| Arkansas Colleg | es and Universities Offering this Program | 2018 | Employed | Average 2019 |
|-----------------|-------------------------------------------|-----------|----------|-----------------|
| Education Level | College or University | Graduates | In-State | Earnings |
| Bachelor | Arkansas State University Jonesboro | 23 | 74% | \$34,041 |
| Bachelor | Arkansas Tech University | 24 | 58% | \$31,683 |
| Bachelor | University of Central Arkansas | 27 | 44% | \$30,187 |

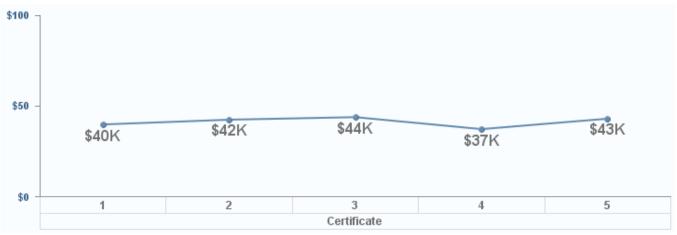
TRANSPORTATION & MATERIALS MOVING

Ground Transportation. (49.02)

2018 Graduates Employed In-State

Average First Year Earnings of 2018 Graduates



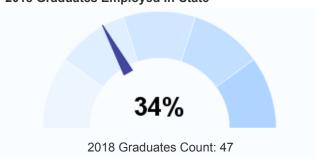


| Arkansas Colleg | es and Universities Offering this Program | | | Average |
|-----------------|-------------------------------------------|-----------|----------|----------|
| | | 2018 | Employed | 2019 |
| Education Level | College or University | Graduates | In-State | Earnings |
| Certificate | Arkansas State University Newport | 217 | 47% | \$40,105 |

VISUAL & PERFORMING ARTS

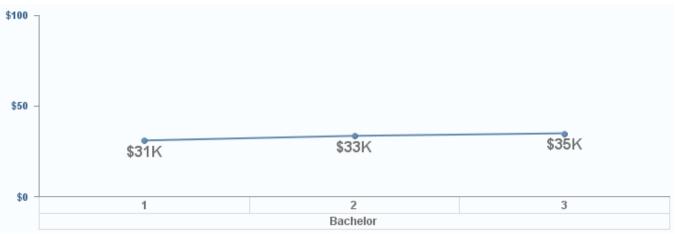
Film/Video and Photographic Arts. (50.06)

2018 Graduates Employed In-State



Average First Year Earnings of 2018 Graduates

\$30,844

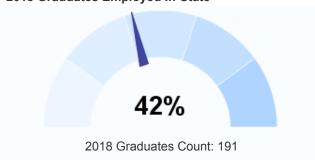


| Arkansas Colleg | es and Universities Offering this Program | 2018 | Employed | Average 2019 |
|-----------------|-------------------------------------------|-----------|----------|-----------------|
| Education Level | College or University | Graduates | In-State | Earnings |
| Bachelor | University of Central Arkansas | 27 | 48% | \$29,471 |

VISUAL & PERFORMING ARTS

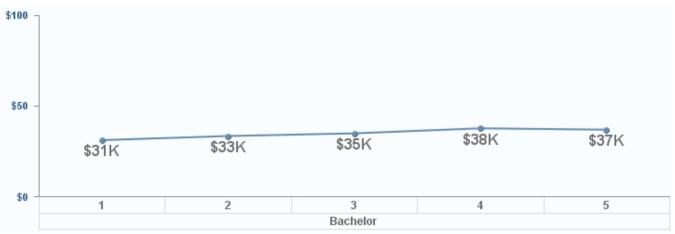
Fine and Studio Arts. (50.07)

2018 Graduates Employed In-State



Average First Year Earnings of 2018 Graduates

\$31,149

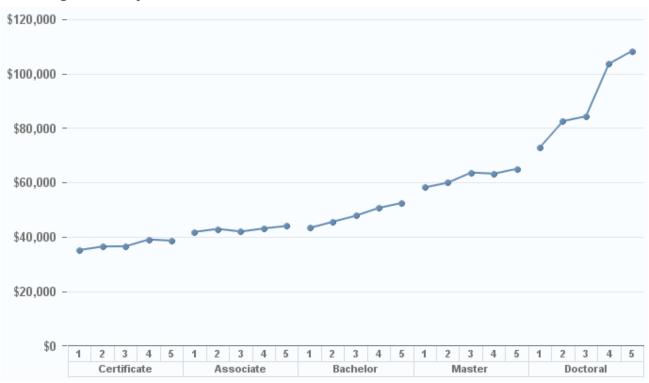


| · | es and Universities Offering this Program | 2018 | Employed | Average 2019 |
|-----------------|-------------------------------------------|-----------|----------|-----------------|
| Education Level | College or University | Graduates | In-State | Earnings |
| Bachelor | Arkansas State University Jonesboro | 17 | 65% | \$31,363 |
| Bachelor | University of Arkansas at Little Rock | 33 | 42% | \$30,484 |
| Bachelor | University of Arkansas Fayetteville | 46 | 35% | \$32,217 |
| Bachelor | University of Central Arkansas | 26 | 58% | \$30,990 |

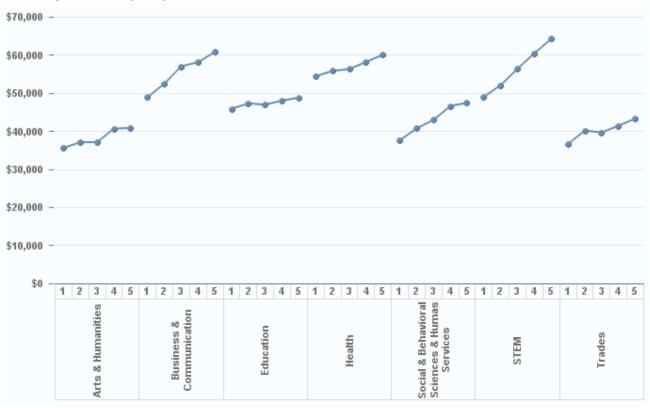
| Top 25 Programs by Placement | CIP Category Code | Targeted Credential | Percentage Full Time Employment |
|-----------------------------------------------------------------------------------|-------------------------|------------------------|---------------------------------------|
| Library Science, Other. | 25.99 | N | 98% |
| Mechanic and Repair Technologies/Technicians, Other. | 47.99 | N | 90% |
| Fire Protection. | 43.02 | Υ | 87% |
| Educational/Instructional Media Design. | 13.05 | N | 86% |
| Data Processing. | 11.03 | N | 83% |
| Mechanical Engineering Related Technologies/Technicians. | 15.08 | N | 78% |
| Dental Support Services and Allied Professions. | 51.06 | Υ | 75% |
| Registered Nursing, Nursing Administration, Nursing Research and Clinical Nursing | 51.38 | Υ | 73% |
| Electrical and Power Transmission Installers. | 46.03 | N | 69% |
| Construction Engineering Technologies. | 15.10 | Υ | 68% |
| Teacher Education and Professional Development, Specific Levels and Methods. | 13.12 | Υ | 68% |
| Criminal Justice and Corrections. | 43.01 | N | 68% |
| Engineering Technologies/Technicians, Other. | 15.99 | N | 67% |
| Human Resources Management and Services. | 52.10 | Υ | 67% |
| Information Science/Studies. | 11.04 | N | 67% |
| Allied Health Diagnostic, Intervention, and Treatment Professions. | 51.09 | Υ | 67% |
| Computer Engineering Technologies/Technicians. | 15.12 | N | 66% |
| Pharmacy, Pharmaceutical Sciences, and Administration. | 51.20 | Υ | 66% |
| Mechanics and Repairers, General. | 47.00 | N | 65% |
| Student Counseling and Personnel Services. | 13.11 | N | 65% |
| Clinical, Counseling and Applied Psychology. | 42.28 | N | 63% |
| Electrical Engineering Technologies/Technicians. | 15.03 | N | 63% |
| HVAC | 47.02 | Υ | 63% |
| Special Education and Teaching. | 13.10 | Υ | 63% |
| Allied Health and Medical Assisting Services. | 51.08 | Υ | 62% |

| Top 25 Programs by Earnings | CIP Category Code | Targeted Credential | Full Time Average Earning |
|-----------------------------------------------------------------------------------|-------------------------|------------------------|---------------------------------|
| Pharmacy, Pharmaceutical Sciences, and Administration. | 51.20 | Υ | \$99,414 |
| Engineering-Related Fields. | 15.15 | N | \$71,324 |
| Engineering, General. | 14.01 | N | \$64,560 |
| Electrical, Electronics and Communications Engineering. | 14.10 | N | \$63,493 |
| Management Sciences and Quantitative Methods. | 52.13 | Υ | \$62,967 |
| Registered Nursing, Nursing Administration, Nursing Research and Clinical Nursing | 51.38 | Υ | \$62,827 |
| Computer Engineering. | 14.09 | Υ | \$62,357 |
| Construction Engineering Technologies. | 15.10 | Υ | \$61,865 |
| Educational Administration and Supervision. | 13.04 | Υ | \$61,274 |
| Industrial Engineering. | 14.35 | Υ | \$60,386 |
| Mechanical Engineering. | 14.19 | N | \$59,872 |
| Computer Science. | 11.07 | Υ | \$59,626 |
| Rehabilitation and Therapeutic Professions. | 51.23 | Υ | \$59,298 |
| Systems Engineering. | 14.27 | N | \$59,275 |
| Civil Engineering. | 14.08 | N | \$57,639 |
| Chemical Engineering. | 14.07 | N | \$56,690 |
| Business Administration, Management and Operations. | 52.02 | Υ | \$56,526 |
| Mechanical Engineering Related Technologies/Technicians. | 15.08 | N | \$54,949 |
| Physics. | 40.08 | N | \$54,792 |
| Engineering Technologies/Technicians, Other. | 15.99 | N | \$53,683 |
| Computer and Information Sciences, General. | 11.01 | Υ | \$53,131 |
| International Business. | 52.11 | Υ | \$52,311 |
| Electromechanical Instrumentation and Maintenance Technologies/Technicians. | 15.04 | N | \$51,805 |
| Law. | 22.01 | Υ | \$51,669 |
| Medicine. | 51.12 | Υ | \$51,055 |

Earnings Trend by Education Level and Years Since Graduation



Earnings Trend by Major Group and Years Since Graduation



Average Earnings by Program of Study

| CIP Series Name | Average Earnings |
|----------------------------------------------------------------------------------------|---------------------|
| AGRICULTURE, AGRICULTURE OPERATIONS, AND RELATED SCIENCES. (01) | \$43,481 |
| BIOLOGICAL AND BIOMEDICAL SCIENCES. (26) | \$32,708 |
| BUSINESS, MANAGEMENT, MARKETING, AND RELATED SUPPORT SERVICES. (52) | \$50,145 |
| COMMUNICATION, JOURNALISM, AND RELATED PROGRAMS. (09) | \$34,822 |
| COMPUTER AND INFORMATION SCIENCES AND SUPPORT SERVICES. (11) | \$50,991 |
| CONSTRUCTION TRADES. (46) | \$43,107 |
| EDUCATION. (13) | \$45,898 |
| ENGINEERING. (14) | \$60,448 |
| ENGINEERING TECHNOLOGIES AND ENGINEERING-RELATED FIELDS. (15) | \$52,671 |
| ENGLISH LANGUAGE AND LITERATURE/LETTERS. (23) | \$32,376 |
| FAMILY AND CONSUMER SCIENCES/HUMAN SCIENCES. (19) | \$32,676 |
| FOREIGN LANGUAGES, LITERATURES, AND LINGUISTICS. (16) | \$35,924 |
| HEALTH PROFESSIONS AND RELATED PROGRAMS. (51) | \$53,926 |
| HISTORY. (54) | \$33,202 |
| HOMELAND SECURITY, LAW ENFORCEMENT, FIREFIGHTING AND RELATED PROTECTIVE SERVICES. (43) | \$37,704 |
| LEGAL PROFESSIONS AND STUDIES. (22) | \$51,669 |
| LIBERAL ARTS AND SCIENCES, GENERAL STUDIES AND HUMANITIES. (24) | \$34,161 |
| LIBRARY SCIENCE. (25) | \$48,920 |
| MATHEMATICS AND STATISTICS. (27) | \$43,216 |
| MECHANIC AND REPAIR TECHNOLOGIES/TECHNICIANS. (47) | \$36,059 |
| MULTI/INTERDISCIPLINARY STUDIES. (30) | \$44,518 |
| NATURAL RESOURCES AND CONSERVATION. (03) | \$38,029 |
| PARKS, RECREATION, LEISURE, AND FITNESS STUDIES. (31) | \$37,385 |
| PERSONAL AND CULINARY SERVICES. (12) | \$29,562 |
| PHYSICAL SCIENCES. (40) | \$40,368 |
| PRECISION PRODUCTION. (48) | \$34,866 |
| PSYCHOLOGY. (42) | \$31,991 |
| PUBLIC ADMINISTRATION AND SOCIAL SERVICE PROFESSIONS. (44) | \$42,131 |
| SOCIAL SCIENCES. (45) | \$32,678 |
| THEOLOGY AND RELIGIOUS VOCATIONS. (39) | \$48,245 |
| TRANSPORTATION AND MATERIALS MOVING. (49) | \$39,685 |
| VISUAL AND PERFORMING ARTS. (50) | \$33,860 |

Details by Institution and Education Level

| Higher Education Institution Name | Education Level | 2018 Graduates | Employed in State | Average Earnings |
|-----------------------------------------|--------------------|-------------------|-------------------|---------------------|
| Arkansas Northeastern College | Certificate | 55 | 33% | \$30,520 |
| | Associate | 29 | 86% | \$57,250 |
| Arkansas State University Beebe | Certificate | 154 | 49% | \$31,772 |
| | Associate | 117 | 50% | \$32,998 |
| Arkansas State University Jonesboro | Associate | 212 | 54% | \$43,740 |
| | Bachelor | 1,181 | 58% | \$42,624 |
| | Master | 1,826 | 39% | \$55,395 |
| Arkansas State University Mountain Home | Certificate | 52 | 35% | \$27,386 |
| | Associate | 79 | 63% | \$40,307 |
| Arkansas State University Newport | Certificate | 362 | 52% | \$37,783 |
| | Associate | 115 | 68% | \$42,036 |
| Arkansas Tech University | Certificate | 74 | 54% | \$30,190 |
| | Associate | 225 | 59% | \$40,137 |
| | Bachelor | 828 | 63% | \$45,990 |
| | Master | 147 | 64% | \$50,743 |
| Baptist Health College Little Rock | Associate | 114 | 89% | \$57,640 |
| Black River Technical College | Certificate | 90 | 82% | \$35,143 |
| | Associate | 104 | 70% | \$49,158 |
| College of the Ouachitas | Certificate | 68 | 78% | \$37,602 |
| | Associate | 65 | 78% | \$58,677 |
| Cossatot Community College of the U A | Certificate | 42 | 33% | \$27,209 |
| | Associate | 67 | 67% | \$43,522 |
| East Arkansas Community College | Associate | 28 | 43% | \$25,658 |
| Harding University | Bachelor | 189 | 40% | \$45,345 |
| | Master | 229 | 54% | \$56,907 |
| | Doctoral | 78 | 50% | \$85,108 |
| Henderson State University | Bachelor | 182 | 57% | \$39,177 |
| | Master | 99 | 77% | \$49,280 |
| Jefferson School of Nursing | Associate | 32 | 84% | \$52,153 |
| John Brown University | Bachelor | 109 | 71% | \$58,986 |
| | Master | 170 | 63% | \$72,790 |
| National Park College | Certificate | 77 | 71% | \$39,975 |
| | Associate | 102 | 70% | \$42,287 |
| North Arkansas College | Certificate | 27 | 56% | \$38,408 |

| Higher Education Institution Name | Education Level | 2018 Graduates | Employed in State | Average Earnings |
|---------------------------------------------|--------------------|-------------------|----------------------|---------------------|
| | Associate | 118 | 53% | \$39,321 |
| Northwest Arkansas Community College | Certificate | 59 | 71% | \$47,344 |
| | Associate | 353 | 57% | \$42,651 |
| Ozarka College | Certificate | 77 | 60% | \$31,765 |
| | Associate | 43 | 81% | \$53,252 |
| Philander Smith College | Bachelor | 34 | 41% | \$30,899 |
| Phillips Community College of the U A | Certificate | 21 | 52% | \$37,962 |
| South Arkansas Community College | Certificate | 80 | 71% | \$37,287 |
| | Associate | 83 | 64% | \$47,285 |
| Southeast Arkansas College | Associate | 68 | 60% | \$38,155 |
| Southern Arkansas University - Magnolia | Associate | 57 | 25% | \$32,848 |
| | Bachelor | 168 | 53% | \$43,663 |
| | Master | 106 | 72% | \$48,786 |
| Southern Arkansas University - Tech | Certificate | 310 | 87% | \$39,971 |
| | Associate | 38 | 66% | \$43,762 |
| U A Community College at Batesville | Certificate | 49 | 53% | \$33,479 |
| | Associate | 83 | 75% | \$47,516 |
| U A Community College at Hope | Certificate | 54 | 24% | \$29,078 |
| | Associate | 89 | 36% | \$41,277 |
| U A Community College at Morrilton | Certificate | 71 | 46% | \$29,750 |
| | Associate | 175 | 70% | \$40,936 |
| University of Arkansas at Little Rock | Associate | 90 | 66% | \$47,013 |
| | Bachelor | 850 | 61% | \$46,615 |
| | Master | 234 | 73% | \$56,910 |
| | Doctoral | 96 | 61% | \$50,043 |
| University of Arkansas at Monticello | Certificate | 87 | 47% | \$40,821 |
| | Associate | 104 | 34% | \$36,475 |
| | Bachelor | 115 | 62% | \$46,014 |
| | Master | 85 | 92% | \$39,331 |
| University of Arkansas at Pine Bluff | Bachelor | 138 | 49% | \$39,242 |
| University of Arkansas Fayetteville | Bachelor | 3,297 | 33% | \$46,392 |
| | Master | 620 | 50% | \$71,662 |
| | Doctoral | 177 | 48% | \$63,149 |
| University of Arkansas for Medical Sciences | Associate | 33 | 73% | \$50,961 |
| | Bachelor | 232 | 77% | \$57,239 |

| Higher Education Institution Name | Education Level | 2018 Graduates | Employed in State | Average Earnings |
|----------------------------------------------------|--------------------|-------------------|-------------------|---------------------|
| | Master | 169 | 78% | \$86,272 |
| | Doctoral | 311 | 59% | \$78,418 |
| University of Arkansas - Fort Smith | Certificate | 45 | 60% | \$35,353 |
| | Associate | 91 | 58% | \$33,603 |
| | Bachelor | 582 | 60% | \$41,546 |
| University of Arkansas - Pulaski Technical College | Certificate | 109 | 62% | \$37,437 |
| | Associate | 215 | 57% | \$34,245 |
| University of Arkansas - Rich Mountain | Certificate | 36 | 39% | \$26,713 |
| | Associate | 16 | 88% | \$54,099 |
| University of Central Arkansas | Associate | 21 | 57% | \$34,120 |
| | Bachelor | 1,038 | 56% | \$39,866 |
| | Master | 517 | 75% | \$53,091 |
| | Doctoral | 53 | 72% | \$71,727 |

Methodology and Definitions

Data Sources

The wage data in this report come from the unemployment insurance wage records maintained by the Arkansas Division of Workforce Services. Unemployment insurance is a joint state-federal program in which employers in Arkansas send in data every quarter on who works for them and how much money they earn, and pay a small insurance fee that helps pay for unemployment insurance. Note that this data system does not include employment outside of Arkansas, federal or military jobs, or any employed Arkansans who are not reported to the Arkansas Division of Workforce Services.

The data on who graduates from where, and what they studied, comes from the Arkansas Division of Higher Education.

Colleges/Universities Included

Arkansas' A.C.A. § 6-60-105 requires that this report include graduates from "state-supported institutions of higher education." For this report, we were able to include data on most private institutions as well.

The institutions covered in this report thus include:

| Arkansas Northeastern College | Philander Smith College |
|-----------------------------------------|----------------------------------------------------|
| Arkansas State University Beebe | Phillips Community College of the U A |
| Arkansas State University Jonesboro | South Arkansas Community College |
| Arkansas State University Mountain Home | Southeast Arkansas College |
| Arkansas State University Newport | Southern Arkansas University - Magnolia |
| Arkansas Tech University | Southern Arkansas University - Tech |
| Baptist Health College Little Rock | U A Community College at Batesville |
| Black River Technical College | U A Community College at Hope |
| College of the Ouachitas | U A Community College at Morrilton |
| Cossatot Community College of the U A | University of Arkansas at Little Rock |
| East Arkansas Community College | University of Arkansas at Monticello |
| Harding University | University of Arkansas at Pine Bluff |
| Henderson State University | University of Arkansas Fayetteville |
| Jefferson School of Nursing | University of Arkansas for Medical Sciences |
| John Brown University | University of Arkansas - Fort Smith |
| National Park College | University of Arkansas - Pulaski Technical College |
| North Arkansas College | University of Arkansas - Rich Mountain |
| Northwest Arkansas Community College | University of Central Arkansas |
| Ozarka College | |
| | |

Education Levels

The report often compares earnings and employment at different degree "levels." Here's a chart showing what is meant by each level:

| Certificate of Proficiency Technical Certificate Advanced certificate | Technical certificates achieved after high school (such as electrical and power transmission installation, nursing assistants, or fire protection) |
|---------------------------------------------------------------------------------------------------------------------------------------------------------------------------------------------|----------------------------------------------------------------------------------------------------------------------------------------------------------------------------------------------------------------------------------------------------------------------------------------------------------|
| Associate Degree | 2-year degrees |
| Baccalaureate Degree Post-baccalaureate certificate | 4-year college degrees, plus certain additional specialized certificates beyond a bachelor's degree (such as information technology, gifted and talented education, dyslexia therapy, and more) |
| Master's Degree Specialist degree | Master's degrees that typically take 1 or 2 years beyond a bachelor's degree. For purposes of this report, this category includes the MBA degree. |
| Doctoral degree First professional degree Post-first professional certificate Post-first professional degree Doctor's Degree – Research/Scholarship Doctor's Degree – Professional Practice | This includes medical degrees, Ph.Ds., and law degrees. |
| | Technical Certificate Advanced certificate Associate Degree Baccalaureate Degree Post-baccalaureate certificate Master's Degree Specialist degree Doctoral degree First professional degree Post-first professional certificate Post-first professional degree Doctor's Degree – Research/Scholarship |

First-year wages

This means the first full calendar year after someone graduates from college or a certificate program. For example, if someone graduates in 2018 (which typically happens around May/June), their first-year earnings will be what they earned from Jan. 1, 2019 to Dec. 31, 2019.

As noted above, the Arkansas wages data used for this report do not include employment outside of Arkansas, federal or military jobs, or any employed Arkansans who are not reported to Arkansas unemployment insurance. Instead, we can only include wages that are reported to the Arkansas Department of Workforce Services.

Which Degree Counts?

If someone possesses multiple degrees or certificates, we report on the highest credential earned and/or the most recent one earned. For example, if someone has a bachelor's degree and a master's degree, we would report on the master's degree earnings. And if a certificate in air conditioning repair and then the next year gets a certificate in electrical installation, then if that person's wages are in this report at all, it will be included on the page for electrical installation certificates. The timeframe we are using to find this highest credential earned for an individual is 2008-2018.

Earnings Growth Trends

To the extent we have enough data, we include charts that show how wages are different for people who graduated in earlier years (i.e., 1-year, 2-year, 3-year, 4-year, and 5-year earnings). *Note: This is*NOT following the same people over time. Instead, it means that in 2019, the 1-year earnings are from people who graduated in 2018, the 2-year earnings are from people who graduated in 2017, and so on.

These are completely different groups of people who graduated into different labor markets, and sometimes there are slight discrepancies in that, for example, the 5-year earnings are lower than you'd expect. This is not because anyone got a pay cut in their fifth year of work. It's because the people who happened to graduate in 2014 might be working in different places than the people who graduated in 2016 or 2018. Moreover, if someone got a bachelor's degree in 2014 and then a master's in 2015, their earnings in 2019 will be attributed to the master's degree in 2015—note that this could in turn affect the employment and earnings figures for the people who had a "bachelor's degrees in 2014," because someone in that group moved to a different group ("master's degrees in 2015").

Full-time Employment

The concept of "employment" is on a sliding scale. For example, imagine that someone was employed for one day in 2019 and made \$100 total. Should that person be counted as "employed" in 2019, with a really low wage? Or should that person be counted as basically unemployed in 2019? What if they work for 2 days? 3 days? And so forth.

But we have to draw a line somewhere. Here's what we do for this Guide: When we say that someone is "full-time employed" in a given year, we mean that their total wages for the year were at least \$14,430. This is based on what someone making 2019 minimum wage of \$9.25 an hour would earn working for 30 hours a week for the full year.

We think this is a good place to draw the line, because anything less than 30 hours a week at minimum wage is not enough to be counted as working "full-time" for the year.

Current Enrollment

If we know that someone is still enrolled in school (for example, graduate school) even after graduating, then we don't count that person's wages or employment, even if it might otherwise fit the definition of "full-time" employment. That is because it could be misleading. For example, if someone attends graduate school in engineering while working 30 hours a week at a restaurant to pay for school, the restaurant earnings don't really tell you anything about the job market for *engineers*.

Number of People Included

For this Guide to include the graduates of a particular degree program, there had to be a minimum of 11 people who: Attended a particular institution, and

- Studied a particular field/major (that is, in a particular CIP category), and
- Graduated in 2018 (or any other specific year), and
- Had a degree at a particular level (e.g., bachelor's, master's, etc.), and
- Had wages reported in 2019.
- Had met the full-time employment criteria for the wages reported in 2019.

If there are 10 or fewer people in one or more of those categories, then we didn't include the wages and employment for that particular program in that year. Also, based on this criteria, certain program of

study, education level, or colleges/universities may not be included in this report. That is to protect individual privacy.

CIP codes

This term refers to the Classification of Instructional Programs as defined by the U.S. Department of Education. These codes are basically a complete list of all the possible programs at universities in the United States. For example, 04.0501 is Interior Architecture, while 14.0601 is Ceramic Sciences and Engineering. CIP codes can be general or specific. At the most general level, there are a few dozen broad series, like 01 for Agriculture. Then, there are more specific categories with 4 digits, like 01.01 for "Agricultural Business and Management." Then there are even more specific classifications with 6 digits, such as 01.0106, for "Agricultural Business Technology." In this report, we focus on the 4-digit categories, because the 6-digit listings get so specific that they aren't very useful if you're trying to figure out a college major.

Major Groups

| Major Group | 2-Digit CIP Code | 2-Digit CIP Family Title |
|----------------|------------------|--------------------------------------------------------------------------------|
| | 05 | Area, Ethnic, Cultural, Gender, & Group Studies |
| | 16 | Foreign Languages, Literatures, & Linguistics |
| | 23 | English Language & Literature/Letters |
| Arts & | 24 | Liberal Arts & Sciences, General Studies & Humanities |
| Humanities | 30 | Multi/Interdisciplinary Studies |
| Tiumamiles | 38 | Philosophy & Religious Studies |
| | 39 | Theology & Religious Vocations |
| | 50 | Visual & Performing Arts |
| | 54 | History |
| Business & | 09 | Communication, Journalism, & Related Programs |
| Communication | 10 | Communications Technologies/Technicians & Support Services |
| Communication | 52 | Business, Management, Marketing, & Related Support Services |
| Education | 13 | Education |
| Health | 34* | Health-Related Knowledge and Skills |
| пеаш | 51 | Health Professions & Related Programs |
| | 19 | Family & Consumer Sciences/Human Sciences |
| | 22 | Legal Professions & Studies |
| Social & | 25 | Library Science |
| Behavioral | 31 | Parks, Recreation, Leisure, & Fitness Studies |
| Sciences & | 35* | Interpersonal and Social Skills |
| Human Services | 42 | Psychology |
| | 44 | Public Administration & Social Service Professions |
| | 45 | Social Sciences |
| | 01 | Agriculture, Agriculture Operations, & Related Sciences |
| | 03 | Natural Resources & Conservation |
| | 04 | Architecture & Related Services |
| | 11 | Computer & Information Sciences & Support Services |
| | 14 | Engineering |
| STEM | 15 | Engineering Technologies & Engineering-related Fields |
| SIEM | 26 | Biological & Biomedical Sciences |
| | 27 | Mathematics & Statistics |
| | 28 | Military Science, Leadership & Operational Art |
| | 29* | Military Technologies |
| | 40 | Physical Sciences |
| | 41 | Science Technologies/Technicians |
| | 12 | Personal & Culinary Services Citizenship Activities |
| | 33 | |
| | 43 | Homeland Security, Law Enforcement, Firefighting & Related Protective Services |
| Trades | 46 | Construction Trades |
| | 47 | Mechanic & Repair Technologies/Technicians |
| | 48 | Precision Production |
| | 49 | Transportation & Materials Moving |

The mappings for the Major Group classifications are based on the information used on this report: Zaback, K., Carlson, A., & Crellin, M. (2012). Postsecondary degrees: A state and national level analysis (ED540267). ERIC. https://files.eric.ed.gov/fulltext/ED540267.pdf

SOC codes

This term refers to the Standard Occupational Classification system used by federal agencies like the Bureau of Labor Statistics and the Census Bureau. These codes are meant to classify basically every job within the American economy, everything from pharmacy aides (31-9095) to meter readers (43-5041) to armored assault vehicle crew members (55.3013).

Mapping CIP codes to SOC codes

In Appendix C, we provide a table that maps CIP codes to SOC codes. This sounds very technical, but it just means mapping college majors to possible careers/jobs, so that you can see whether a particular major is likely to lead to a particular job. SOC codes and CIP codes don't always match up perfectly because people can do many things with an economics degree (for example), while there are many occupations (such as "gambling service worker") that don't have any college degree or major associated with them.

Even so, there are many thousands of such combinations. We focused on around 340 matches where 1) there is a strong match according to the National Research Center for Career and Technical Education, 2) there is at least one job in Arkansas, and 3) there was at least one graduate who completed their post-high school education in Arkansas.

Note: We do *not* have actual data on what jobs people actually hold. The point here is just to tell you which majors/degrees/certificates are *likely* to be related to which jobs.

High Demand (Targeted Credentials)

On some of the charts, you'll see that a particular program of study is flagged as "High Demand." Here's what that means. The Arkansas Division of Higher Education has a strategic plan called Align Arkansas 2026 (https://www.adhe.edu/about-adhe/master-plan9/). One of the main goals of this plan is to increase the number of people in Arkansas who have so-called "targeted credentials" by 2026. Targeted credentials are simply degrees where there is higher-than-average demand in the job market, as well as a gap between the market demand and the number of graduates. Thus, for example, expert predictions suggest that there are currently not enough graduates in several dozen fields, including everything from funeral science to forestry to teacher education to registered nurses. The goal is to increase the number of graduates with those high-demand credentials.

High Wage

In our charts, we flag as "high wage" the programs of study that have an average wage greater than the average across all credentials.

Charts with different wage scale

On the trend charts that show the wages by education level, some of the charts have a higher y-axis scale to show the wages. The trend lines, axis labels and the dial chart above are all displayed in green for these sections, to highlight the scale change.

Occupation to Program of Study Crosswalk

| Occupation Title | Occupation Code (SOC) | Education Program Title | Education Program Code (CIP) | Education Level Required |
|---------------------------------------------------------------------------------|-----------------------------|------------------------------------------------------------------------------|---------------------------------------|--------------------------------|
| Accountants and Auditors | 13-2011 | Accounting and Related Services. | 52.03 | Bachelor |
| Administrative Law Judges, Adjudicators, and Hearing Officers | 23-1021 | Law. | 22.01 | Doctoral |
| Administrative Services Managers | 11-3011 | Business Administration, Management and Operations. | 52.02 | Bachelor |
| Administrative Services Managers | 11-3011 | Business/Commerce, General. | 52.01 | Bachelor |
| Adult Basic and Secondary Education and Literacy Teachers and Instructors | 25-3011 | Teacher Education and Professional Development, Specific Levels and Methods. | 13.12 | Bachelor |
| Adult Basic and Secondary Education and Literacy Teachers and Instructors | 25-3011 | Teaching English or French as a Second or Foreign Language. | 13.14 | Bachelor |
| Advertising and Promotions Managers | 11-2011 | Marketing. | 52.14 | Bachelor |
| Advertising and Promotions Managers | 11-2011 | Public Relations, Advertising, and Applied Communication. | 09.09 | Bachelor |
| Aerospace Engineers | 17-2011 | Electrical, Electronics and Communications Engineering. | 14.10 | Bachelor |
| Aerospace Engineers | 17-2011 | Mechanical Engineering. | 14.19 | Bachelor |
| Aircraft Mechanics and Service Technicians | 49-3011 | Vehicle Maintenance and Repair Technologies. | 47.06 | Certificate |
| Animal Scientists | 19-1011 | Animal Sciences. | 01.09 | Bachelor |
| Anthropologists and Archeologists | 19-3091 | Anthropology. | 45.02 | Master |
| Arbitrators, Mediators, and Conciliators | 23-1022 | Law. | 22.01 | Bachelor |
| Architects, Except Landscape and Naval | 17-1011 | Architecture. | 04.02 | Bachelor |
| Architectural and Engineering Managers | 11-9041 | Biological/Biosystems Engineering. | 14.45 | Bachelor |
| Architectural and Engineering Managers | 11-9041 | Biomedical/Medical Engineering. | 14.05 | Bachelor |
| Architectural and Engineering Managers | 11-9041 | Chemical Engineering. | 14.07 | Bachelor |
| Architectural and Engineering Managers | 11-9041 | Civil Engineering. | 14.08 | Bachelor |

| Occupation Title | Occupation Code (SOC) | Education Program Title | Education Program Code (CIP) | Education Level Required |
|---------------------------------------------------------------|-----------------------------|--------------------------------------------------------------------------|---------------------------------------|--------------------------------|
| Architectural and Engineering Managers | 11-9041 | Construction Engineering. | 14.33 | Bachelor |
| Architectural and Engineering Managers | 11-9041 | Electrical, Electronics and Communications Engineering. | 14.10 | Bachelor |
| Architectural and Engineering Managers | 11-9041 | Engineering, General. | 14.01 | Bachelor |
| Architectural and Engineering Managers | 11-9041 | Engineering Physics. | 14.12 | Bachelor |
| Architectural and Engineering Managers | 11-9041 | Engineering-Related Fields. | 15.15 | Bachelor |
| Architectural and Engineering Managers | 11-9041 | Environmental/Environmental Health Engineering. | 14.14 | Bachelor |
| Architectural and Engineering Managers | 11-9041 | Industrial Engineering. | 14.35 | Bachelor |
| Architectural and Engineering Managers | 11-9041 | Mechanical Engineering. | 14.19 | Bachelor |
| Architectural and Engineering Managers | 11-9041 | Mechatronics, Robotics, and Automation Engineering. | 14.42 | Bachelor |
| Architectural and Engineering Managers | 11-9041 | Systems Engineering. | 14.27 | Bachelor |
| Area, Ethnic, and Cultural Studies Teachers, Postsecondary | 25-1062 | Area Studies. | 05.01 | Doctoral |
| Art Directors | 27-1011 | Design and Applied Arts. | 50.04 | Bachelor |
| Art, Drama, and Music Teachers, Postsecondary | 25-1121 | Teacher Education and Professional Development, Specific Subject Areas. | 13.13 | Master |
| Astronomers | 19-2011 | Astronomy and Astrophysics. | 40.02 | Doctoral |
| Athletic Trainers | 29-9091 | Allied Health Diagnostic, Intervention, and Treatment Professions. | 51.09 | Bachelor |
| Audiologists | 29-1181 | Communication Disorders Sciences and Services. | 51.02 | Doctoral |
| Audio-Visual and Multimedia Collections Specialists | 25-9011 | Educational/Instructional Media Design. | 13.05 | Bachelor |
| Automotive Service Technicians and Mechanics | 49-3023 | Vehicle Maintenance and Repair Technologies. | 47.06 | Certificate |
| Barbers | 39-5011 | Cosmetology and Related Personal Grooming Services. | 12.04 | Certificate |

| Occupation Title | Occupation Code (SOC) | Education Program Title | Education Program Code (CIP) | Education Level Required |
|----------------------------------------------------------|-----------------------------|--------------------------------------------------------------------------|---------------------------------------|--------------------------------|
| Biochemists and Biophysicists | 19-1021 | Biochemistry, Biophysics and Molecular Biology. | 26.02 | Doctoral |
| Biological Scientists, All Other | 19-1029 | Biochemistry, Biophysics and Molecular Biology. | 26.02 | Bachelor |
| Biological Scientists, All Other | 19-1029 | Biological and Biomedical Sciences, Other. | 26.99 | Bachelor |
| Biological Scientists, All Other | 19-1029 | Biology, General. | 26.01 | Bachelor |
| Biological Scientists, All Other | 19-1029 | Cell/Cellular Biology and Anatomical Sciences. | 26.04 | Bachelor |
| Biological Scientists, All Other | 19-1029 | Human Biology. | 30.27 | Bachelor |
| Biological Scientists, All Other | 19-1029 | Neurobiology and Neurosciences. | 26.15 | Bachelor |
| Broadcast News Analysts | 27-3021 | Journalism. | 09.04 | Bachelor |
| Budget Analysts | 13-2031 | Accounting and Related Services. | 52.03 | Bachelor |
| Budget Analysts | 13-2031 | Finance and Financial Management Services. | 52.08 | Bachelor |
| Camera Operators, Television, Video, and Motion Picture | 27-4031 | Film/Video and Photographic Arts. | 50.06 | Bachelor |
| Cardiovascular Technologists and Technicians | 29-2031 | Allied Health Diagnostic, Intervention, and Treatment Professions. | 51.09 | Associate |
| Career/Technical Education Teachers, Middle School | 25-2023 | Teacher Education and Professional Development, Specific Subject Areas. | 13.13 | Bachelor |
| Career/Technical Education Teachers, Secondary School | 25-2032 | Teacher Education and Professional Development, Specific Subject Areas. | 13.13 | Bachelor |
| Cartographers and Photogrammetrists | 17-1021 | Engineering-Related Technologies. | 15.11 | Bachelor |
| Cartographers and Photogrammetrists | 17-1021 | Geography and Cartography. | 45.07 | Bachelor |
| Chemical Engineers | 17-2041 | Chemical Engineering. | 14.07 | Bachelor |
| Chemical Technicians | 19-4031 | Physical Science Technologies/ Technicians. | 41.03 | Associate |
| Chemists | 19-2031 | Chemistry. | 40.05 | Bachelor |
| Chief Executives | 11-1011 | Business Administration, Management and Operations. | 52.02 | Bachelor |
| Chief Executives | 11-1011 | Business/Commerce, General. | 52.01 | Bachelor |

| Occupation Title | Occupation Code (SOC) | Education Program Title | Education Program Code (CIP) | Education Level Required |
|---------------------------------------------------------|-----------------------------|-------------------------------------------------------------------------|---------------------------------------|--------------------------------|
| Chief Executives | 11-1011 | Entrepreneurial and Small Business Operations. | 52.07 | Bachelor |
| Chief Executives | 11-1011 | International Business. | 52.11 | Bachelor |
| Chief Executives | 11-1011 | Management Sciences and Quantitative Methods. | 52.13 | Bachelor |
| Child, Family, and School Social Workers | 21-1021 | Social Work. | 44.07 | Bachelor |
| Civil Engineering Technicians | 17-3022 | Construction Engineering Technologies. | 15.10 | Associate |
| Clergy | 21-2011 | Pastoral Counseling and Specialized Ministries. | 39.07 | Bachelor |
| Clergy | 21-2011 | Theological and Ministerial Studies. | 39.06 | Bachelor |
| Clinical, Counseling, and School Psychologists | 19-3031 | Psychology, General. | 42.01 | Doctoral |
| Coaches and Scouts | 27-2022 | Health and Physical Education/ Fitness. | 31.05 | Bachelor |
| Coaches and Scouts | 27-2022 | Teacher Education and Professional Development, Specific Subject Areas. | 13.13 | Bachelor |
| Commercial and Industrial Designers | 27-1021 | Design and Applied Arts. | 50.04 | Bachelor |
| Community and Social Service Specialists, All Other | 21-1099 | Community Organization and Advocacy. | 44.02 | Bachelor |
| Community and Social Service Specialists, All Other | 21-1099 | Human Services, General. | 44.00 | Bachelor |
| Compensation and Benefits Managers | 11-3111 | Human Resources Management and Services. | 52.10 | Bachelor |
| Compensation, Benefits, and Job Analysis Specialists | 13-1141 | Human Resources Management and Services. | 52.10 | Bachelor |
| Computer and Information Systems Managers | 11-3021 | Business Administration, Management and Operations. | 52.02 | Bachelor |
| Computer and Information Systems Managers | 11-3021 | Management Information Systems and Services. | 52.12 | Bachelor |
| Computer Network Architects | 15-1143 | Computer and Information Sciences, General. | 11.01 | Bachelor |
| Computer Network Architects | 15-1143 | Computer Engineering. | 14.09 | Bachelor |
| Computer Network Architects | 15-1143 | Computer/Information Technology Administration and Management. | 11.10 | Bachelor |
| Computer Network Architects | 15-1143 | Computer Systems Analysis. | 11.05 | Bachelor |

| Occupation Title | Occupation Code (SOC) | Education Program Title | Education Program Code (CIP) | Education Level Required |
|-----------------------------------------------------------------------------|-----------------------------|----------------------------------------------------------------|---------------------------------------|--------------------------------|
| Computer Network Support Specialists | 15-1152 | Computer/Information Technology Administration and Management. | 11.10 | Associate |
| Computer Network Support Specialists | 15-1152 | Computer Programming. | 11.02 | Associate |
| Computer Network Support Specialists | 15-1152 | Computer Systems Networking and Telecommunications. | 11.09 | Associate |
| Computer Numerically Controlled Machine Tool Programmers, Metal and Plastic | 51-4012 | Precision Metal Working. | 48.05 | Certificate |
| Computer Occupations, All Other | 15-1199 | Computer and Information Sciences, General. | 11.01 | Bachelor |
| Computer Occupations, All Other | 15-1199 | Computer Science. | 11.07 | Bachelor |
| Computer Occupations, All Other | 15-1199 | Data Processing. | 11.03 | Bachelor |
| Computer Occupations, All Other | 15-1199 | Information Science/Studies. | 11.04 | Bachelor |
| Computer Programmers | 15-1131 | Computer Science. | 11.07 | Bachelor |
| Computer Programmers | 15-1131 | Computer Software and Media Applications. | 11.08 | Bachelor |
| Computer Systems Analysts | 15-1121 | Computer and Information Sciences, General. | 11.01 | Bachelor |
| Computer Systems Analysts | 15-1121 | Computer Systems Analysis. | 11.05 | Bachelor |
| Construction Managers | 11-9021 | Construction Engineering Technologies. | 15.10 | Bachelor |
| Construction Managers | 11-9021 | Construction Management. | 52.20 | Bachelor |
| Cooks, Private Household | 35-2013 | Culinary Arts and Related Services. | 12.05 | Certificate |
| Cost Estimators | 13-1051 | Construction Engineering Technologies. | 15.10 | Bachelor |
| Counselors, All Other | 21-1019 | Social Work. | 44.07 | Master |
| Credit Analysts | 13-2041 | Accounting and Related Services. | 52.03 | Bachelor |
| Credit Analysts | 13-2041 | Finance and Financial Management Services. | 52.08 | Bachelor |
| Database Administrators | 15-1141 | Computer and Information Sciences, General. | 11.01 | Bachelor |
| Database Administrators | 15-1141 | Computer/Information Technology Administration and Management. | 11.10 | Bachelor |
| Dental Assistants | 31-9091 | Dental Support Services and Allied Professions. | 51.06 | Certificate |

| Occupation Title | Occupation Code (SOC) | Education Program Title | Education Program Code (CIP) | Education Level Required |
|------------------------------------------------------------------|-----------------------------|-------------------------------------------------------|---------------------------------------|--------------------------------|
| Dental Hygienists | 29-2021 | Dental Support Services and Allied Professions. | 51.06 | Associate |
| Designers, All Other | 27-1029 | Design and Applied Arts. | 50.04 | Bachelor |
| Desktop Publishers | 43-9031 | Graphic Communications. | 10.03 | Associate |
| Dietetic Technicians | 29-2051 | Dietetics and Clinical Nutrition Services. | 51.31 | Associate |
| Dietitians and Nutritionists | 29-1031 | Dietetics and Clinical Nutrition Services. | 51.31 | Bachelor |
| Dietitians and Nutritionists | 29-1031 | Foods, Nutrition, and Related Services. | 19.05 | Bachelor |
| Directors, Religious Activities and Education | 21-2021 | Bible/Biblical Studies. | 39.02 | Bachelor |
| Directors, Religious Activities and Education | 21-2021 | Missions/Missionary Studies and Missiology. | 39.03 | Bachelor |
| Directors, Religious Activities and Education | 21-2021 | Pastoral Counseling and Specialized Ministries. | 39.07 | Bachelor |
| Directors, Religious Activities and Education | 21-2021 | Religious Education. | 39.04 | Bachelor |
| Drafters, All Other | 17-3019 | Drafting/Design Engineering Technologies/Technicians. | 15.13 | Associate |
| Economists | 19-3011 | Agricultural Business and Management. | 01.01 | Master |
| Economists | 19-3011 | Economics. | 45.06 | Master |
| Editors | 27-3041 | Communication and Media Studies. | 09.01 | Bachelor |
| Editors | 27-3041 | Journalism. | 09.04 | Bachelor |
| Editors | 27-3041 | Rhetoric and Composition/Writing Studies. | 23.13 | Bachelor |
| Education Administrators, All Other | 11-9039 | Educational Administration and Supervision. | 13.04 | Bachelor |
| Education Administrators, Elementary and Secondary School | 11-9032 | Educational Administration and Supervision. | 13.04 | Master |
| Education Administrators, Postsecondary | 11-9033 | Educational Administration and Supervision. | 13.04 | Master |
| Education Administrators, Preschool and Childcare Center/Program | 11-9031 | Educational Administration and Supervision. | 13.04 | Bachelor |
| Educational, Guidance, School, and Vocational Counselors | 21-1012 | Student Counseling and Personnel Services. | 13.11 | Master |

| Occupation Title | Occupation Code (SOC) | Education Program Title | Education Program Code (CIP) | Education Level Required |
|-------------------------------------------------------------------------------------|-----------------------------|------------------------------------------------------------------------------|---------------------------------------|--------------------------------|
| Education Teachers, Postsecondary | 25-1081 | Teacher Education and Professional Development, Specific Subject Areas. | 13.13 | Doctoral |
| Electrical and Electronics Drafters | 17-3012 | Drafting/Design Engineering Technologies/Technicians. | 15.13 | Associate |
| Electrical and Electronics Engineering Technicians | 17-3023 | Computer Engineering Technologies/Technicians. | 15.12 | Associate |
| Electrical and Electronics Engineering Technicians | 17-3023 | Electrical Engineering Technologies/ Technicians. | 15.03 | Associate |
| Electrical and Electronics Installers and Repairers, Transportation Equipment | 49-2093 | Vehicle Maintenance and Repair Technologies. | 47.06 | Certificate |
| Electrical and Electronics Repairers, Commercial and Industrial Equipment | 49-2094 | Electrical/Electronics Maintenance and Repair Technology. | 47.01 | Certificate |
| Electrical Engineers | 17-2071 | Electrical, Electronics and Communications Engineering. | 14.10 | Bachelor |
| Electro-Mechanical Technicians | 17-3024 | Electromechanical Instrumentation and Maintenance Technologies/ Technicians. | 15.04 | Associate |
| Electronics Engineers, Except Computer | 17-2072 | Electrical, Electronics and Communications Engineering. | 14.10 | Bachelor |
| Elementary School Teachers, Except Special Education | 25-2021 | Teacher Education and Professional Development, Specific Levels and Methods. | 13.12 | Bachelor |
| Elementary School Teachers, Except Special Education | 25-2021 | Teaching English or French as a Second or Foreign Language. | 13.14 | Bachelor |
| Embalmers | 39-4011 | Funeral Service and Mortuary Science. | 12.03 | Associate |
| Engineering Technicians, Except Drafters, All Other | 17-3029 | Industrial Production Technologies/ Technicians. | 15.06 | Associate |
| Engineers, All Other | 17-2199 | Biological/Biosystems Engineering. | 14.45 | Bachelor |
| Engineers, All Other | 17-2199 | Construction Engineering. | 14.33 | Bachelor |
| Engineers, All Other | 17-2199 | Engineering, General. | 14.01 | Bachelor |
| Engineers, All Other | 17-2199 | Engineering Physics. | 14.12 | Bachelor |
| Engineers, All Other | 17-2199 | Mechatronics, Robotics, and Automation Engineering. | 14.42 | Bachelor |
| Engineers, All Other | 17-2199 | Systems Engineering. | 14.27 | Bachelor |
| English Language and Literature Teachers, Postsecondary | 25-1123 | English Language and Literature, General. | 23.01 | Doctoral |

| Occupation Title | Occupation Code (SOC) | Education Program Title | Education Program Code (CIP) | Education Level Required |
|------------------------------------------------------------------|-----------------------------|---------------------------------------------------------------------------|---------------------------------------|--------------------------------|
| English Language and Literature Teachers, Postsecondary | 25-1123 | Linguistic, Comparative, and Related Language Studies and Services. | 16.01 | Doctoral |
| Environmental Engineering Technicians | 17-3025 | Environmental Control Technologies/Technicians. | 15.05 | Associate |
| Family and General Practitioners | 29-1062 | Medicine. | 51.12 | Doctoral |
| Farm and Home Management Advisors | 25-9021 | Family and Consumer Sciences/ Human Sciences, General. | 19.01 | Master |
| Film and Video Editors | 27-4032 | Film/Video and Photographic Arts. | 50.06 | Bachelor |
| Financial Analysts | 13-2051 | Accounting and Related Services. | 52.03 | Bachelor |
| Financial Analysts | 13-2051 | Finance and Financial Management Services. | 52.08 | Bachelor |
| Financial Managers | 11-3031 | Accounting and Related Services. | 52.03 | Bachelor |
| Financial Managers | 11-3031 | Finance and Financial Management Services. | 52.08 | Bachelor |
| Financial Specialists, All Other | 13-2099 | Finance and Financial Management Services. | 52.08 | Bachelor |
| Fine Artists, Including Painters, Sculptors, and Illustrators | 27-1013 | Fine and Studio Arts. | 50.07 | Bachelor |
| Firefighters | 33-2011 | Fire Protection. | 43.02 | Certificate |
| Fire Inspectors and Investigators | 33-2021 | Fire Protection. | 43.02 | Certificate |
| First-Line Supervisors of Fire Fighting and Prevention Workers | 33-1021 | Fire Protection. | 43.02 | Certificate |
| Food Scientists and Technologists | 19-1012 | Food Science and Technology. | 01.10 | Bachelor |
| Forest and Conservation Technicians | 19-4093 | Forestry. | 03.05 | Associate |
| Foresters | 19-1032 | Forestry. | 03.05 | Bachelor |
| Funeral Service Managers | 11-9061 | Funeral Service and Mortuary Science. | 12.03 | Associate |
| General and Operations Managers | 11-1021 | Business Administration, Management and Operations. | 52.02 | Bachelor |
| General and Operations Managers | 11-1021 | Business/Commerce, General. | 52.01 | Bachelor |
| General and Operations Managers | 11-1021 | Entrepreneurial and Small Business Operations. | 52.07 | Bachelor |
| General and Operations Managers | 11-1021 | International Business. | 52.11 | Bachelor |
| General and Operations Managers | 11-1021 | Management Sciences and Quantitative Methods. | 52.13 | Bachelor |

| Occupation Title | Occupation Code (SOC) | Education Program Title | Education Program Code (CIP) | Education Level Required |
|----------------------------------------------------------------------------------|-----------------------------|-----------------------------------------------------------|---------------------------------------|--------------------------------|
| Geographers | 19-3092 | Geography and Cartography. | 45.07 | Bachelor |
| Geoscientists, Except Hydrologists and Geographers | 19-2042 | Geological and Earth Sciences/ Geosciences. | 40.06 | Bachelor |
| Graphic Designers | 27-1024 | Design and Applied Arts. | 50.04 | Bachelor |
| Hairdressers, Hairstylists, and Cosmetologists | 39-5012 | Cosmetology and Related Personal Grooming Services. | 12.04 | Certificate |
| Health and Safety Engineers, Except Mining Safety Engineers and Inspectors | 17-2111 | Environmental/Environmental Health Engineering. | 14.14 | Bachelor |
| Healthcare Social Workers | 21-1022 | Social Work. | 44.07 | Master |
| Health Educators | 21-1091 | Mental and Social Health Services and Allied Professions. | 51.15 | Bachelor |
| Health Specialties Teachers, Postsecondary | 25-1071 | Public Health. | 51.22 | Doctoral |
| Heating, Air Conditioning, and Refrigeration Mechanics and Installers | 49-9021 | HVAC | 47.02 | Certificate |
| Heavy and Tractor-Trailer Truck Drivers | 53-3032 | Ground Transportation. | 49.02 | Certificate |
| Historians | 19-3093 | History. | 54.01 | Master |
| Home Economics Teachers, Postsecondary | 25-1192 | Family and Consumer Sciences/ Human Sciences, General. | 19.01 | Master |
| Human Resources Managers | 11-3121 | Human Resources Management and Services. | 52.10 | Bachelor |
| Human Resources Specialists | 13-1071 | Human Resources Management and Services. | 52.10 | Bachelor |
| Hydrologists | 19-2043 | Geological and Earth Sciences/ Geosciences. | 40.06 | Bachelor |
| Industrial Engineering Technicians | 17-3026 | Industrial Production Technologies/ Technicians. | 15.06 | Associate |
| Industrial Engineers | 17-2112 | Industrial Engineering. | 14.35 | Bachelor |
| Industrial-Organizational Psychologists | 19-3032 | Psychology, General. | 42.01 | Master |
| Industrial Production Managers | 11-3051 | Business Administration, Management and Operations. | 52.02 | Bachelor |
| Industrial Production Managers | 11-3051 | Business/Commerce, General. | 52.01 | Bachelor |
| Information Security Analysts | 15-1122 | Computer and Information Sciences, General. | 11.01 | Bachelor |

| Occupation Title | Occupation Code (SOC) | Education Program Title | Education Program Code (CIP) | Education Level Required |
|----------------------------------------------------|-----------------------------|--------------------------------------------------------------------------------|---------------------------------------|--------------------------------|
| Information Security Analysts | 15-1122 | Computer/Information Technology Administration and Management. | 11.10 | Bachelor |
| Information Security Analysts | 15-1122 | Computer Science. | 11.07 | Bachelor |
| Instructional Coordinators | 25-9031 | Curriculum and Instruction. | 13.03 | Master |
| Instructional Coordinators | 25-9031 | Educational/Instructional Media Design. | 13.05 | Master |
| Insurance Underwriters | 13-2053 | Insurance. | 52.17 | Bachelor |
| Interior Designers | 27-1025 | Design and Applied Arts. | 50.04 | Bachelor |
| Interpreters and Translators | 27-3091 | American Sign Language. | 16.16 | Bachelor |
| Interpreters and Translators | 27-3091 | Classics and Classical Languages, Literatures, and Linguistics. | 16.12 | Bachelor |
| Interpreters and Translators | 27-3091 | Germanic Languages, Literatures, and Linguistics. | 16.05 | Bachelor |
| Interpreters and Translators | 27-3091 | Linguistic, Comparative, and Related Language Studies and Services. | 16.01 | Bachelor |
| Interpreters and Translators | 27-3091 | Middle/Near Eastern and Semitic Languages, Literatures, and Linguistics. | 16.11 | Bachelor |
| Interpreters and Translators | 27-3091 | Romance Languages, Literatures, and Linguistics. | 16.09 | Bachelor |
| Judges, Magistrate Judges, and Magistrates | 23-1023 | Law. | 22.01 | Doctoral |
| Judicial Law Clerks | 23-1012 | Law. | 22.01 | Doctoral |
| Kindergarten Teachers, Except Special Education | 25-2012 | Teacher Education and Professional Development, Specific Levels and Methods. | 13.12 | Bachelor |
| Kindergarten Teachers, Except Special Education | 25-2012 | Teaching English or French as a Second or Foreign Language. | 13.14 | Bachelor |
| Labor Relations Specialists | 13-1075 | Human Resources Management and Services. | 52.10 | Bachelor |
| Landscape Architects | 17-1012 | Landscape Architecture. | 04.06 | Bachelor |
| Lawyers | 23-1011 | Law. | 22.01 | Doctoral |
| Legal Support Workers, All Other | 23-2099 | Legal Support Services. | 22.03 | Associate |
| Legislators | 11-1031 | Public Administration. | 44.04 | Bachelor |
| Licensed Practical and Licensed Vocational Nurses | 29-2061 | Practical Nursing, Vocational Nursing and Nursing Assistants. | 51.39 | Certificate |

| Occupation Title | Occupation Code (SOC) | Education Program Title | Education Program Code (CIP) | Education Level Required |
|----------------------------------------------------|-----------------------------|--------------------------------------------------------------------------|---------------------------------------|--------------------------------|
| Life Scientists, All Other | 19-1099 | Biological and Biomedical Sciences, Other. | 26.99 | Bachelor |
| Life Scientists, All Other | 19-1099 | Biology, General. | 26.01 | Bachelor |
| Loan Officers | 13-2072 | Finance and Financial Management Services. | 52.08 | Bachelor |
| Makeup Artists, Theatrical and Performance | 39-5091 | Cosmetology and Related Personal Grooming Services. | 12.04 | Certificate |
| Management Analysts | 13-1111 | Business Administration, Management and Operations. | 52.02 | Bachelor |
| Management Analysts | 13-1111 | Business/Commerce, General. | 52.01 | Bachelor |
| Managers, All Other | 11-9199 | Business Administration, Management and Operations. | 52.02 | Bachelor |
| Managers, All Other | 11-9199 | Business/Commerce, General. | 52.01 | Bachelor |
| Managers, All Other | 11-9199 | Entrepreneurial and Small Business Operations. | 52.07 | Bachelor |
| Manicurists and Pedicurists | 39-5092 | Cosmetology and Related Personal Grooming Services. | 12.04 | Certificate |
| Marketing Managers | 11-2021 | Marketing. | 52.14 | Bachelor |
| Market Research Analysts and Marketing Specialists | 13-1161 | Marketing. | 52.14 | Bachelor |
| Marriage and Family Therapists | 21-1013 | Mental and Social Health Services and Allied Professions. | 51.15 | Master |
| Marriage and Family Therapists | 21-1013 | Social Work. | 44.07 | Master |
| Mathematical Science Occupations, All Other | 15-2099 | Mathematics. | 27.01 | Bachelor |
| Mathematicians | 15-2021 | Applied Mathematics. | 27.03 | Master |
| Mathematicians | 15-2021 | Mathematics. | 27.01 | Master |
| Mechanical Drafters | 17-3013 | Drafting/Design Engineering Technologies/Technicians. | 15.13 | Associate |
| Mechanical Engineering Technicians | 17-3027 | Mechanical Engineering Related Technologies/Technicians. | 15.08 | Associate |
| Mechanical Engineers | 17-2141 | Mechanical Engineering. | 14.19 | Bachelor |
| Medical and Clinical Laboratory Technicians | 29-2012 | Clinical/Medical Laboratory Science/ Research and Allied Professions. | 51.10 | Associate |
| Medical and Clinical Laboratory Technologists | 29-2011 | Clinical/Medical Laboratory Science/ Research and Allied Professions. | 51.10 | Bachelor |

| Occupation Title | Occupation Code (SOC) | Education Program Title | Education Program Code (CIP) | Education Level Required |
|-----------------------------------------------------------------------------|-----------------------------|------------------------------------------------------------------------------------------|---------------------------------------|--------------------------------|
| Medical and Health Services Managers | 11-9111 | Health and Medical Administrative Services. | 51.07 | Bachelor |
| Medical and Health Services Managers | 11-9111 | Public Health. | 51.22 | Bachelor |
| Medical and Health Services Managers | 11-9111 | Registered Nursing, Nursing Administration, Nursing Research and Clinical Nursing. | 51.38 | Bachelor |
| Medical Assistants | 31-9092 | Allied Health and Medical Assisting Services. | 51.08 | Certificate |
| Medical Assistants | 31-9092 | Health and Medical Administrative Services. | 51.07 | Certificate |
| Medical Records and Health Information Technicians | 29-2071 | Health and Medical Administrative Services. | 51.07 | Certificate |
| Medical Transcriptionists | 31-9094 | Health and Medical Administrative Services. | 51.07 | Certificate |
| Mental Health and Substance Abuse Social Workers | 21-1023 | Social Work. | 44.07 | Master |
| Mental Health Counselors | 21-1014 | Mental and Social Health Services and Allied Professions. | 51.15 | Master |
| Middle School Teachers, Except Special and Career/Technical Education | 25-2022 | Teacher Education and Professional Development, Specific Levels and Methods. | 13.12 | Bachelor |
| Middle School Teachers, Except Special and Career/Technical Education | 25-2022 | Teacher Education and Professional Development, Specific Subject Areas. | 13.13 | Bachelor |
| Middle School Teachers, Except Special and Career/Technical Education | 25-2022 | Teaching English or French as a Second or Foreign Language. | 13.14 | Bachelor |
| Morticians, Undertakers, and Funeral Directors | 39-4031 | Funeral Service and Mortuary Science. | 12.03 | Associate |
| Motorcycle Mechanics | 49-3052 | Vehicle Maintenance and Repair Technologies. | 47.06 | Certificate |
| Multimedia Artists and Animators | 27-1014 | Design and Applied Arts. | 50.04 | Bachelor |
| Multimedia Artists and Animators | 27-1014 | Fine and Studio Arts. | 50.07 | Bachelor |
| Music Directors and Composers | 27-2041 | Arts, Entertainment, and Media Management. | 50.10 | Bachelor |
| Music Directors and Composers | 27-2041 | Drama/Theatre Arts and Stagecraft. | 50.05 | Bachelor |
| Music Directors and Composers | 27-2041 | Music. | 50.09 | Bachelor |
| Music Directors and Composers | 27-2041 | Religious/Sacred Music. | 39.05 | Bachelor |

| Occupation Title | Occupation Code (SOC) | Education Program Title | Education Program Code (CIP) | Education Level Required |
|----------------------------------------------------|-----------------------------|------------------------------------------------------------------------------------------|---------------------------------------|--------------------------------|
| Network and Computer Systems Administrators | 15-1142 | Computer and Information Sciences, General. | 11.01 | Bachelor |
| Network and Computer Systems Administrators | 15-1142 | Computer/Information Technology Administration and Management. | 11.10 | Bachelor |
| Nuclear Technicians | 19-4051 | Nuclear Engineering Technologies/ Technicians. | 15.14 | Associate |
| Nurse Anesthetists | 29-1151 | Registered Nursing, Nursing Administration, Nursing Research and Clinical Nursing. | 51.38 | Master |
| Nurse Practitioners | 29-1171 | Registered Nursing, Nursing Administration, Nursing Research and Clinical Nursing. | 51.38 | Master |
| Nursing Assistants | 31-1014 | Practical Nursing, Vocational Nursing and Nursing Assistants. | 51.39 | Certificate |
| Occupational Therapists | 29-1122 | Rehabilitation and Therapeutic Professions. | 51.23 | Master |
| Occupational Therapy Assistants | 31-2011 | Allied Health and Medical Assisting Services. | 51.08 | Associate |
| Operations Research Analysts | 15-2031 | Management Sciences and Quantitative Methods. | 52.13 | Bachelor |
| Paralegals and Legal Assistants | 23-2011 | Legal Support Services. | 22.03 | Associate |
| Personal Financial Advisors | 13-2052 | Finance and Financial Management Services. | 52.08 | Bachelor |
| Pharmacists | 29-1051 | Pharmacy, Pharmaceutical Sciences, and Administration. | 51.20 | Doctoral |
| Philosophy and Religion Teachers, Postsecondary | 25-1126 | Philosophy. | 38.01 | Doctoral |
| Phlebotomists | 31-9097 | Clinical/Medical Laboratory Science/ Research and Allied Professions. | 51.10 | Certificate |
| Physical Therapist Assistants | 31-2021 | Allied Health and Medical Assisting Services. | 51.08 | Associate |
| Physical Therapists | 29-1123 | Rehabilitation and Therapeutic Professions. | 51.23 | Doctoral |
| Physician Assistants | 29-1071 | Allied Health Diagnostic, Intervention, and Treatment Professions. | 51.09 | Master |
| Physicians and Surgeons, All Other | 29-1069 | Medicine. | 51.12 | Doctoral |
| Physicists | 19-2012 | Physics. | 40.08 | Doctoral |
| Prepress Technicians and Workers | 51-5111 | Graphic Communications. | 10.03 | Certificate |
| | | | | |

| Occupation Title | Occupation Code (SOC) | Education Program Title | Education Program Code (CIP) | Education Level Required |
|--------------------------------------------------------------------------------|-----------------------------|------------------------------------------------------------------------------------------|---------------------------------------|--------------------------------|
| Preschool Teachers, Except Special Education | 25-2011 | Teacher Education and Professional Development, Specific Levels and Methods. | 13.12 | Associate |
| Producers and Directors | 27-2012 | Drama/Theatre Arts and Stagecraft. | 50.05 | Bachelor |
| Producers and Directors | 27-2012 | Film/Video and Photographic Arts. | 50.06 | Bachelor |
| Psychologists, All Other | 19-3039 | Psychology, General. | 42.01 | Master |
| Public Relations and Fundraising Managers | 11-2031 | Public Relations, Advertising, and Applied Communication. | 09.09 | Bachelor |
| Public Relations Specialists | 27-3031 | Public Relations, Advertising, and Applied Communication. | 09.09 | Bachelor |
| Radiation Therapists | 29-1124 | Allied Health Diagnostic, Intervention, and Treatment Professions. | 51.09 | Associate |
| Radio and Television Announcers | 27-3011 | Communication and Media Studies. | 09.01 | Bachelor |
| Radio and Television Announcers | 27-3011 | Journalism. | 09.04 | Bachelor |
| Radiologic Technologists | 29-2034 | Allied Health Diagnostic, Intervention, and Treatment Professions. | 51.09 | Associate |
| Registered Nurses | 29-1141 | Registered Nursing, Nursing Administration, Nursing Research and Clinical Nursing. | 51.38 | Bachelor |
| Rehabilitation Counselors | 21-1015 | Rehabilitation and Therapeutic Professions. | 51.23 | Master |
| Reporters and Correspondents | 27-3022 | Communication and Media Studies. | 09.01 | Bachelor |
| Reporters and Correspondents | 27-3022 | Journalism. | 09.04 | Bachelor |
| Respiratory Therapists | 29-1126 | Allied Health Diagnostic, Intervention, and Treatment Professions. | 51.09 | Associate |
| Respiratory Therapy Technicians | 29-2054 | Allied Health Diagnostic, Intervention, and Treatment Professions. | 51.09 | Associate |
| Sales Managers | 11-2022 | Marketing. | 52.14 | Bachelor |
| Secondary School Teachers, Except Special and Career/Technical Education | 25-2031 | English Language and Literature, General. | 23.01 | Bachelor |
| Secondary School Teachers, Except Special and Career/Technical Education | 25-2031 | Family and Consumer Sciences/ Human Sciences, General. | 19.01 | Bachelor |

| Occupation Title | Occupation Code (SOC) | Education Program Title | Education Program Code (CIP) | Education Level Required |
|--------------------------------------------------------------------------------|-----------------------------|------------------------------------------------------------------------------|---------------------------------------|--------------------------------|
| Secondary School Teachers, Except Special and Career/Technical Education | 25-2031 | Linguistic, Comparative, and Related Language Studies and Services. | 16.01 | Bachelor |
| Secondary School Teachers, Except Special and Career/Technical Education | 25-2031 | Romance Languages, Literatures, and Linguistics. | 16.09 | Bachelor |
| Secondary School Teachers, Except Special and Career/Technical Education | 25-2031 | Teacher Education and Professional Development, Specific Levels and Methods. | 13.12 | Bachelor |
| Secondary School Teachers, Except Special and Career/Technical Education | 25-2031 | Teacher Education and Professional Development, Specific Subject Areas. | 13.13 | Bachelor |
| Secondary School Teachers, Except Special and Career/Technical Education | 25-2031 | Teaching English or French as a Second or Foreign Language. | 13.14 | Bachelor |
| Set and Exhibit Designers | 27-1027 | Design and Applied Arts. | 50.04 | Bachelor |
| Set and Exhibit Designers | 27-1027 | Drama/Theatre Arts and Stagecraft. | 50.05 | Bachelor |
| Skincare Specialists | 39-5094 | Cosmetology and Related Personal Grooming Services. | 12.04 | Certificate |
| Social and Community Service Managers | 11-9151 | Community Organization and Advocacy. | 44.02 | Bachelor |
| Social and Community Service Managers | 11-9151 | Human Services, General. | 44.00 | Bachelor |
| Social and Community Service Managers | 11-9151 | Social Work. | 44.07 | Bachelor |
| Social Science Research Assistants | 19-4061 | Social Sciences, General. | 45.01 | Bachelor |
| Social Scientists and Related Workers, All Other | 19-3099 | Social Sciences, General. | 45.01 | Bachelor |
| Social Scientists and Related Workers, All Other | 19-3099 | Social Sciences, Other. | 45.99 | Bachelor |
| Social Workers, All Other | 21-1029 | Social Work. | 44.07 | Bachelor |
| Sociologists | 19-3041 | Sociology. | 45.11 | Master |
| Software Developers, Applications | 15-1132 | Computer and Information Sciences, General. | 11.01 | Bachelor |
| Software Developers, Applications | 15-1132 | Computer Engineering. | 14.09 | Bachelor |
| Software Developers, Applications | 15-1132 | Computer Science. | 11.07 | Bachelor |
| Software Developers, Systems Software | 15-1133 | Computer and Information Sciences, General. | 11.01 | Bachelor |

| Occupation Title | Occupation Code (SOC) | Education Program Title | Education Program Code (CIP) | Education Level Required |
|-------------------------------------------------------------------|-----------------------------|--------------------------------------------------------------------------|---------------------------------------|--------------------------------|
| Software Developers, Systems Software | 15-1133 | Computer Engineering. | 14.09 | Bachelor |
| Software Developers, Systems Software | 15-1133 | Computer Science. | 11.07 | Bachelor |
| Software Developers, Systems Software | 15-1133 | Information Science/Studies. | 11.04 | Bachelor |
| Soil and Plant Scientists | 19-1013 | Plant Sciences. | 01.11 | Bachelor |
| Special Education Teachers, All Other | 25-2059 | Special Education and Teaching. | 13.10 | Bachelor |
| Special Education Teachers, Kindergarten and Elementary School | 25-2052 | Special Education and Teaching. | 13.10 | Bachelor |
| Special Education Teachers, Middle School | 25-2053 | Special Education and Teaching. | 13.10 | Bachelor |
| Special Education Teachers, Preschool | 25-2051 | Special Education and Teaching. | 13.10 | Bachelor |
| Special Education Teachers, Secondary School | 25-2054 | Special Education and Teaching. | 13.10 | Bachelor |
| Speech-Language Pathologists | 29-1127 | Communication Disorders Sciences and Services. | 51.02 | Master |
| Statisticians | 15-2041 | Applied Mathematics. | 27.03 | Master |
| Statisticians | 15-2041 | Mathematics. | 27.01 | Master |
| Statisticians | 15-2041 | Statistics. | 27.05 | Master |
| Substance Abuse and Behavioral Disorder Counselors | 21-1011 | Mental and Social Health Services and Allied Professions. | 51.15 | Bachelor |
| Surgical Technologists | 29-2055 | Allied Health Diagnostic, Intervention, and Treatment Professions. | 51.09 | Certificate |
| Survey Researchers | 19-3022 | Economics. | 45.06 | Master |
| Survey Researchers | 19-3022 | Statistics. | 27.05 | Master |
| Technical Writers | 27-3042 | Rhetoric and Composition/Writing Studies. | 23.13 | Bachelor |
| Therapists, All Other | 29-1129 | Rehabilitation and Therapeutic Professions. | 51.23 | Bachelor |
| Tool and Die Makers | 51-4111 | Precision Metal Working. | 48.05 | Certificate |
| Training and Development Managers | 11-3131 | Human Resources Management and Services. | 52.10 | Bachelor |

| Occupation Title | Occupation Code (SOC) | Education Program Title | Education Program Code (CIP) | Education Level Required |
|---------------------------------------------------|-----------------------------|-------------------------------------------------------------------------|---------------------------------------|--------------------------------|
| Training and Development Specialists | 13-1151 | Human Resources Management and Services. | 52.10 | Bachelor |
| Veterinary Technologists and Technicians | 29-2056 | Allied Health and Medical Assisting Services. | 51.08 | Associate |
| Vocational Education Teachers, Postsecondary | 25-1194 | Teacher Education and Professional Development, Specific Subject Areas. | 13.13 | Bachelor |
| Web Developers | 15-1134 | Computer Programming. | 11.02 | Associate |
| Web Developers | 15-1134 | Computer Software and Media Applications. | 11.08 | Associate |
| Wholesale and Retail Buyers, Except Farm Products | 13-1022 | General Sales, Merchandising and Related Marketing Operations. | 52.18 | Bachelor |
| Wholesale and Retail Buyers, Except Farm Products | 13-1022 | Specialized Sales, Merchandising and Marketing Operations. | 52.19 | Bachelor |
| Wind Turbine Service Technicians | 49-9081 | Heavy/Industrial Equipment Maintenance Technologies. | 47.03 | Certificate |
| Writers and Authors | 27-3043 | Communication and Media Studies. | 09.01 | Bachelor |
| Writers and Authors | 27-3043 | Journalism. | 09.04 | Bachelor |
| Writers and Authors | 27-3043 | Rhetoric and Composition/Writing Studies. | 23.13 | Bachelor |
| Zoologists and Wildlife Biologists | 19-1023 | Wildlife and Wildlands Science and Management. | 03.06 | Bachelor |

List of all programs of study from 2018:

(To protect privacy, some of these programs may not appear in the Program of Study Report).

| CIP Category Code | CIP Category Name |
|-------------------|-------------------------------------------------------------------|
| 01.00 | Agriculture, General. |
| 01.01 | Agricultural Business and Management. |
| 01.02 | Agricultural Mechanization. |
| 01.03 | Agricultural Production Operations. |
| 01.06 | Applied Horticulture and Horticultural Business Services. |
| 01.08 | Agricultural Public Services. |
| 01.09 | Animal Sciences. |
| 01.10 | Food Science and Technology. |
| 01.11 | Plant Sciences. |
| 01.99 | Agriculture, Agriculture Operations, and Related Sciences, Other. |
| 03.01 | Natural Resources Conservation and Research. |
| 03.02 | Natural Resources Management and Policy. |
| 03.05 | Forestry. |
| 03.06 | Wildlife and Wildlands Science and Management. |
| 04.02 | Architecture. |
| 04.06 | Landscape Architecture. |
| 05.01 | Area Studies. |
| 09.01 | Communication and Media Studies. |
| 09.04 | Journalism. |
| 09.07 | Radio, Television, and Digital Communication. |
| 09.09 | Public Relations, Advertising, and Applied Communication. |
| 09.99 | Communication, Journalism, and Related Programs, Other. |
| 10.03 | Graphic Communications. |
| 11.01 | Computer and Information Sciences, General. |
| 11.02 | Computer Programming. |
| 11.03 | Data Processing. |
| 11.04 | Information Science/Studies. |
| 11.05 | Computer Systems Analysis. |
| 11.07 | Computer Science. |
| | |

| CIP Category Code | CIP Category Name |
|-------------------|------------------------------------------------------------------------------|
| 11.08 | Computer Software and Media Applications. |
| 11.09 | Computer Systems Networking and Telecommunications. |
| 11.10 | Computer/Information Technology Administration and Management. |
| 12.03 | Funeral Service and Mortuary Science. |
| 12.04 | Cosmetology and Related Personal Grooming Services. |
| 12.05 | Culinary Arts and Related Services. |
| 13.01 | Education, General. |
| 13.03 | Curriculum and Instruction. |
| 13.04 | Educational Administration and Supervision. |
| 13.05 | Educational/Instructional Media Design. |
| 13.06 | Educational Assessment, Evaluation, and Research. |
| 13.09 | Social and Philosophical Foundations of Education. |
| 13.10 | Special Education and Teaching. |
| 13.11 | Student Counseling and Personnel Services. |
| 13.12 | Teacher Education and Professional Development, Specific Levels and Methods. |
| 13.13 | Teacher Education and Professional Development, Specific Subject Areas. |
| 13.14 | Teaching English or French as a Second or Foreign Language. |
| 13.99 | Education, Other. |
| 14.01 | Engineering, General. |
| 14.03 | Agricultural Engineering. |
| 14.05 | Biomedical/Medical Engineering. |
| 14.07 | Chemical Engineering. |
| 14.08 | Civil Engineering. |
| 14.09 | Computer Engineering. |
| 14.10 | Electrical, Electronics and Communications Engineering. |
| 14.12 | Engineering Physics. |
| 14.19 | Mechanical Engineering. |
| 14.27 | Systems Engineering. |
| 14.33 | Construction Engineering. |
| 14.35 | Industrial Engineering. |
| 14.42 | Mechatronics, Robotics, and Automation Engineering. |

| CIP Category Code | CIP Category Name |
|-------------------|-----------------------------------------------------------------------------|
| 14.45 | Biological/Biosystems Engineering. |
| 15.00 | Engineering Technology, General. |
| 15.03 | Electrical Engineering Technologies/Technicians. |
| 15.04 | Electromechanical Instrumentation and Maintenance Technologies/Technicians. |
| 15.05 | Environmental Control Technologies/Technicians. |
| 15.06 | Industrial Production Technologies/Technicians. |
| 15.08 | Mechanical Engineering Related Technologies/Technicians. |
| 15.09 | Mining and Petroleum Technologies/Technicians. |
| 15.10 | Construction Engineering Technologies. |
| 15.11 | Engineering-Related Technologies. |
| 15.12 | Computer Engineering Technologies/Technicians. |
| 15.13 | Drafting/Design Engineering Technologies/Technicians. |
| 15.14 | Nuclear Engineering Technologies/Technicians. |
| 15.15 | Engineering-Related Fields. |
| 15.99 | Engineering Technologies/Technicians, Other. |
| 16.01 | Linguistic, Comparative, and Related Language Studies and Services. |
| 16.05 | Germanic Languages, Literatures, and Linguistics. |
| 16.09 | Romance Languages, Literatures, and Linguistics. |
| 16.12 | Classics and Classical Languages, Literatures, and Linguistics. |
| 16.16 | American Sign Language. |
| 16.99 | Foreign Languages, Literatures, and Linguistics, Other. |
| 19.01 | Family and Consumer Sciences/Human Sciences, General. |
| 19.05 | Foods, Nutrition, and Related Services. |
| 19.07 | Human Development, Family Studies, and Related Services. |
| 19.09 | Apparel and Textiles. |
| 22.01 | Law. |
| 22.03 | Legal Support Services. |
| 22.99 | Legal Professions and Studies, Other. |
| 23.01 | English Language and Literature, General. |
| 23.11 | Technical and Business Writing. |
| 23.13 | Rhetoric and Composition/Writing Studies. |

| CIP Category Code | CIP Category Name |
|-------------------|------------------------------------------------------------|
| 24.01 | Liberal Arts and Sciences, General Studies and Humanities. |
| 25.99 | Library Science, Other. |
| 26.01 | Biology, General. |
| 26.02 | Biochemistry, Biophysics and Molecular Biology. |
| 26.04 | Cell/Cellular Biology and Anatomical Sciences. |
| 26.05 | Microbiological Sciences and Immunology. |
| 26.07 | Zoology/Animal Biology. |
| 26.08 | Genetics. |
| 26.09 | Physiology, Pathology and Related Sciences. |
| 26.10 | Pharmacology and Toxicology. |
| 26.11 | Biomathematics, Bioinformatics, and Computational Biology. |
| 26.12 | Biotechnology. |
| 26.15 | Neurobiology and Neurosciences. |
| 26.99 | Biological and Biomedical Sciences, Other. |
| 27.01 | Mathematics. |
| 27.03 | Applied Mathematics. |
| 27.05 | Statistics. |
| 29.99 | Military Technologies and Applied Sciences, Other. |
| 30.00 | Multi-/Interdisciplinary Studies, General. |
| 30.01 | Biological and Physical Sciences. |
| 30.05 | Peace Studies and Conflict Resolution. |
| 30.19 | Nutrition Sciences. |
| 30.20 | International/Global Studies. |
| 30.27 | Human Biology. |
| 30.33 | Sustainability Studies. |
| 30.99 | Multi/Interdisciplinary Studies, Other. |
| 31.01 | Parks, Recreation and Leisure Studies. |
| 31.03 | Parks, Recreation and Leisure Facilities Management. |
| 31.05 | Health and Physical Education/Fitness. |
| 32.01 | Basic Skills and Developmental/Remedial Education. |
| 35.01 | Interpersonal and Social Skills. |

| CIP Category Code | CIP Category Name |
|-------------------|------------------------------------------------------------------------------------------|
| 38.00 | Philosophy and Religious Studies, General. |
| 38.01 | Philosophy. |
| 38.02 | Religion/Religious Studies. |
| 38.99 | Philosophy and Religious Studies, Other. |
| 39.02 | Bible/Biblical Studies. |
| 39.03 | Missions/Missionary Studies and Missiology. |
| 39.04 | Religious Education. |
| 39.05 | Religious/Sacred Music. |
| 39.06 | Theological and Ministerial Studies. |
| 39.07 | Pastoral Counseling and Specialized Ministries. |
| 40.01 | Physical Sciences. |
| 40.02 | Astronomy and Astrophysics. |
| 40.05 | Chemistry. |
| 40.06 | Geological and Earth Sciences/Geosciences. |
| 40.08 | Physics. |
| 40.10 | Materials Sciences. |
| 41.03 | Physical Science Technologies/Technicians. |
| 42.01 | Psychology, General. |
| 42.27 | Research and Experimental Psychology. |
| 42.28 | Clinical, Counseling and Applied Psychology. |
| 42.99 | Psychology, Other. |
| 43.01 | Criminal Justice and Corrections. |
| 43.02 | Fire Protection. |
| 43.03 | Homeland Security. |
| 43.99 | Homeland Security, Law Enforcement, Firefighting and Related Protective Services, Other. |
| 44.00 | Human Services, General. |
| 44.02 | Community Organization and Advocacy. |
| 44.04 | Public Administration. |
| 44.05 | Public Policy Analysis. |
| 44.07 | Social Work. |
| 44.99 | Public Administration and Social Service Professions, Other. |

| CIP Category Code | CIP Category Name |
|-------------------|--------------------------------------------------------------|
| 45.01 | Social Sciences, General. |
| 45.02 | Anthropology. |
| 45.04 | Criminology. |
| 45.06 | Economics. |
| 45.07 | Geography and Cartography. |
| 45.09 | International Relations and National Security Studies. |
| 45.10 | Political Science and Government. |
| 45.11 | Sociology. |
| 46.00 | Construction Trades, General. |
| 46.03 | Electrical and Power Transmission Installers. |
| 46.04 | Building/Construction Finishing, Management, and Inspection. |
| 46.05 | Plumbing and Related Water Supply Services. |
| 47.00 | Mechanics and Repairers, General. |
| 47.01 | Electrical/Electronics Maintenance and Repair Technology. |
| 47.02 | HVAC |
| 47.03 | Heavy/Industrial Equipment Maintenance Technologies. |
| 47.06 | Vehicle Maintenance and Repair Technologies. |
| 47.99 | Mechanic and Repair Technologies/Technicians, Other. |
| 48.03 | Leatherworking and Upholstery. |
| 48.05 | Precision Metal Working. |
| 49.01 | Air Transportation. |
| 49.02 | Ground Transportation. |
| 50.01 | Visual and Performing Arts, General. |
| 50.03 | Dance. |
| 50.04 | Design and Applied Arts. |
| 50.05 | Drama/Theatre Arts and Stagecraft. |
| 50.06 | Film/Video and Photographic Arts. |
| 50.07 | Fine and Studio Arts. |
| 50.09 | Music. |
| 50.10 | Arts, Entertainment, and Media Management. |
| 50.99 | Visual and Performing Arts, Other. |

| CIP Category Code | CIP Category Name |
|-------------------|------------------------------------------------------------------------------------|
| 51.00 | Health Services/Allied Health/Health Sciences, General. |
| 51.02 | Communication Disorders Sciences and Services. |
| 51.06 | Dental Support Services and Allied Professions. |
| 51.07 | Health and Medical Administrative Services. |
| 51.08 | Allied Health and Medical Assisting Services. |
| 51.09 | Allied Health Diagnostic, Intervention, and Treatment Professions. |
| 51.10 | Clinical/Medical Laboratory Science/Research and Allied Professions. |
| 51.11 | Health/Medical Preparatory Programs. |
| 51.12 | Medicine. |
| 51.15 | Mental and Social Health Services and Allied Professions. |
| 51.16 | Nursing. |
| 51.18 | Ophthalmic and Optometric Support Services and Allied Professions. |
| 51.20 | Pharmacy, Pharmaceutical Sciences, and Administration. |
| 51.22 | Public Health. |
| 51.23 | Rehabilitation and Therapeutic Professions. |
| 51.31 | Dietetics and Clinical Nutrition Services. |
| 51.38 | Registered Nursing, Nursing Administration, Nursing Research and Clinical Nursing. |
| 51.39 | Practical Nursing, Vocational Nursing and Nursing Assistants. |
| 51.99 | Health Professions and Related Clinical Sciences, Other. |
| 52.01 | Business/Commerce, General. |
| 52.02 | Business Administration, Management and Operations. |
| 52.03 | Accounting and Related Services. |
| 52.04 | Business Operations Support and Assistant Services. |
| 52.06 | Business/Managerial Economics. |
| 52.07 | Entrepreneurial and Small Business Operations. |
| 52.08 | Finance and Financial Management Services. |
| 52.09 | Hospitality Administration/Management. |
| 52.10 | Human Resources Management and Services. |
| 52.11 | International Business. |
| 52.12 | Management Information Systems and Services. |
| 52.13 | Management Sciences and Quantitative Methods. |

| CIP Category Code | CIP Category Name |
|-------------------|-----------------------------------------------------------------------|
| 52.14 | Marketing. |
| 52.17 | Insurance. |
| 52.18 | General Sales, Merchandising and Related Marketing Operations. |
| 52.19 | Specialized Sales, Merchandising and Marketing Operations. |
| 52.20 | Construction Management. |
| 52.99 | Business, Management, Marketing, and Related Support Services, Other. |
| 54.01 | History. |

List of All Higher Education Institutions from 2018 data:

(To protect privacy, some of these institutions may not appear in the Program of Study Report).

| | Name |
|--------|---------------------------------------------|
| 001085 | University of Arkansas at Monticello |
| 001086 | University of Arkansas at Pine Bluff |
| 001087 | Arkansas Baptist College |
| 001088 | Lyon College |
| 001089 | Arkansas Tech University |
| 001090 | Arkansas State University Jonesboro |
| 001091 | Arkansas State University Beebe |
| 001092 | University of Central Arkansas |
| 001093 | Central Baptist College |
| 001094 | University of the Ozarks |
| 001095 | Crowley's Ridge College |
| 001097 | Harding University |
| 001098 | Henderson State University |
| 001099 | Hendrix College |
| 001100 | John Brown University |
| 001101 | University of Arkansas at Little Rock |
| 001102 | Ouachita Baptist University |
| 001103 | Philander Smith College |
| 001104 | Phillips Community College of the U A |
| 001105 | Shorter College |
| 001106 | Williams Baptist University |
| 001107 | Southern Arkansas University - Magnolia |
| 001108 | University of Arkansas Fayetteville |
| 001109 | University of Arkansas for Medical Sciences |
| 001110 | University of Arkansas - Fort Smith |
| 005245 | U A Community College at Morrilton |
| 005707 | Southeast Arkansas College |
| 005732 | U A Community College at Hope |
| 007738 | Southern Arkansas University - Tech |

| Institution Code | Name |
|------------------|----------------------------------------------------|
| 009976 | College of the Ouachitas |
| 012105 | National Park College |
| 012260 | East Arkansas Community College |
| 012261 | North Arkansas College |
| 012860 | Arkansas Northeastern College |
| 014044 | Northwest Tech Institute |
| 016498 | Jefferson School of Nursing |
| 020522 | Black River Technical College |
| 020735 | U A Community College at Batesville |
| 020746 | South Arkansas Community College |
| 020753 | University of Arkansas - Pulaski Technical College |
| 020870 | Ozarka College |
| 021111 | University of Arkansas - Rich Mountain |
| 022209 | Cossatot Community College of the U A |
| 023482 | Arkansas State University Mid-South |
| 030633 | Northwest Arkansas Community College |
| 031052 | Baptist Health College Little Rock |
| 038553 | Ecclesia College |
| 042034 | Arkansas State University Newport |
| 042544 | Arkansas State University Mountain Home |